MISTAKES MADE BY OKLAHOMA OSTEOPATHIC CLINICS

MAY 2022

DON SELF, CASA, CMCS, CPC

WWW.DONSELF.COM

DISCLAIMER

We are consultants and not attorneys, so this is not legal advice.

We are consultants and not doctors, so this is not medical advice.



WHO ARE WE?

- 37 Years of Reimbursement Consulting
- Coding Consultations (CMCS, CPC)
- Expert Testimony in Federal and State Courts
- ERISA Expert
- Author Books, Geriatrics Magazine, ERISA, Medical Office Management
- Website: www.donself.com more than 9 million visits since 1994
- Seminar/Webinar Leader (More than 900 webinars/seminars over past 37 years)
 - AOA, AAFP, ASIM, ACOFP, AAPC, AHIMA, FOMA, NCOMA, GAFP, POMA, PAHCOM, PAFP, MGMA, GOMA, VCOM, PCOM, TCOM, KCOM, COMA, PAHCS, TOMA, TNOMA, CPSA, NOMA, NMOMA, OOA, KOMA, MOMA, MSOMA, VANDERBILT U., UTHSC and 171 live webinars in 2020–2022.
- CEO, Don Self & Associates, Inc
- President, Telecare-USA

WHAT WE WILL DISCUSS

COMMON ERRORS MADE BY MOST CLINICS

- 1. They fail to bill for their services
- 2. They allow themselves to be intimidated
- 3. They assume CPT & Medicare rules are always identical
- 4. They fail to know the laws that apply
- 5. They confuse quantity with quality
- 6. They fail to manage for lack of measuring
- 7. They believe myths regarding billing or collections
- 8. They react slowly to changes in the industry

MULTIPLE REASONS:

- 1. Provider or nurse fails to inform billing personnel of all of the services provided
- 2. Billing personnel have incorrect pre-set beliefs as to what can or cannot be billed
- 3. Billing Clearing-house scrubs services that would be payable from the claims so that third-party payers never process all of the charges.



Provider or nurse fails to inform billing personnel of all of the services provided

69209/69210

G0180/G0179 96372

Q0091

17000 is for first lesion 17003 is for the 2ND Through 14^{TH} Each

YOUR BILLING PERSON WILL NOT BILL IT IF THEY DO NOT KNOW YOU PERFORMED IT



Incorrect pre-set beliefs as to what can or cannot be billed

"We billed it to all of the third-party companies and none paid"

"Commercial carriers do not recognize G codes"

"Everyone uses Medicare's global fee rules"



Incorrect pre-set beliefs as to what can or cannot be billed

"No one pays consult codes 99241-99255 any longer"

Here in Florida, BCBS and Tricare cover consults.

"Don's Med-Mgr Listserv"

JOIN: https://gaggle.email/join/med-mgrs@gaggle.email



Billing Clearing-house scrubs services

36415 & 85025



THEY ALLOW THEMSELVES TO BE INTIMIDATED BY INSURANCE OR MEDICARE

MULTIPLE REASONS:

- 1.Misunderstanding Medicare CBR letters
- 2.Believing Insurance Company or Third-Party Administrator (or alleged attorney Letters regarding coding levels.



INTIMIDATION

Misunderstanding Medicare CBR letters

Comparative Billing Reports, CBRs

A report that compares providers on a state or specialty and nationwide level and summarizes one provider's Medicare claims data statistics for areas that may be at risk for improper Medicare payment

"Receiving a CBR is not in any way an indication of, or precursor to, an audit"

Medicare Fee-for-Service Supplemental Improper Payment Data report reflects possible improper payment rates for specific areas of coding and code sets



INTIMIDATION

Letters from Insurance Companies or TPAs


Comparative Billing Reports, CBRs

Pear Medical Provider,
Your billing usage on codes
99214 far exceed that of
other doctors in your area,
which can cause an expensive
audit whereby we fine you,
keep your kids out of the best
colleges, dissuade your
neighbors from coming to
your backyard parties, etc.

"Oh no! We can't ever code anything above a level 3 any more!"

ARE YOU AWARE OF THE CHANGES WITH THE OFFICE VISIT CODING SINCE 2021?

DON'T LET THESE FOLKS INTIMIDATE YOU!



Sometimes they are.
Sometimes they are NOT!

- 1. Global Fee Periods
- 2. Telehealth
- 3. AWVs vs Preventive Codes Time Frames




GLOBAL FEE PERIODS

Not All Global Packages Are Equal

Medicare: includes all the necessary services furnished by a surgeon before, during, and after a procedure

CPT: includes all the necessary services **routinely** furnished by a surgeon before, during, and after a procedure





TELEHEALTH

DIFFERENT RULES FOR DIFFERENT PAYORS

"SOME" COMMERCIAL CARRIERS

POS 02: Telehealth Provided Other Than in Patient's Home – The location where health services and health related services are provided or received, through telecommunication technology. Patient is not located in their home when receiving health services or health related services through telecommunication technology.

POS 10: Telehealth Provided in Patient's Home – The location where health services and health related services are provided or received through telecommunication technology. Patient is located in their home (which is a location other than a hospital or other facility where the patient receives care in a private residence) when receiving health services or health related services through telecommunication technology.

CMS: VERY CLEAR: "For Part B Claims, If you bill an office visit code 99202-99215 for telehealth, use regular POS code and 95 modifier and document what audio-video platform was used"

POS 10?

MLN Matters Number: MM12427

"Medicare hasn't identified a need for new POS code 10. Our MACs will instruct their providers to continue to use the Medicare billing instructions for Telehealth claims in Pub. 100-04, Medicare Claims Processing Manual, Chapter 12, Section 190. "

https://www.cms.gov/Medicare/Medicare-General-Information/Telehealth/Telehealth-Codes

PART B –
LIST OF TELEHEALTH SERVICES, UPD 1/5/22

COVID PHE EXTENDED TO JULY 15, 2022

		LIST OF MEDICARE TELEHEALTH SERVICES effective January 1, 2022 - updated January 5, 2022		
Code V	Short Descriptor	Status Avanable up Through December 31, 2023	Can Audio-only Interaction Meet the Requirements?	Medicare Payment Limitations
97802	Medical nutrition indiv in		Yes	
97803	Med nutrition indiv subseq		Yes	
97804	Medical nutrition group		Yes	
99202	Office/outpatient visit new			
99203	Office/outpatient visit new			
99204	Office/outpatient visit new			
99205	Office/outpatient visit new			
99211	Office/outpatient visit est			
99212	Office/outpatient visit est			
99213	Office/outpatient visit est			
99214	Office/outpatient visit est			
	Office/outpatient visit est			
	*		-	

BLANK MEANS AUDIO-VIDEO IS REQUIRED IN ORDER TO BILL CODE

TELEHEALTH

DIFFERENT RULES FOR DIFFERENT PAYORS

Part C Medicare (Advantage Plans) & Commercial Insurance Companies:

"Do whatever we tell you if you want our money"

https://www.ahip.org/health-insurance-providers-respond-to-coronavirus-covid-19/



AWV vs PREVENTIVE CODES

AWV

- No physical involved
- 11 full calendar months
- Can be 100% performed by nurse

PREVENTIVE 99381-99397

- Examination
- Ordering of lab/diagnostics
- Performed by provider
- Usually 365 days



AWV vs PREVENTIVE CODES

36416 Finger, heel, ear Sticks

- Bundled by Medicare
- Payable by some commercial plans

Dear Provider, Since you left a code off the claim, we appended the claim with the appropriate code on your behalf and sent additional payment....

Signed: Your loving Insurance Payer

THEY FAIL TO KNOW THE LAWS THAT APPLY

Sometimes they are truthful. Sometimes they are not!

- 1. Pre-Authorizations
- 2. Timely Filing Period
- 3. Denial Appeal Period
- 4. Recoupment



WHAT DO THESE OKLAHOMA EMPLOYERS HAVE IN COMMON?









































ALL OF THEM OFFER ERISA PROTECTED INSURANCE POLICIES **TO EMPLOYEES**









INTEGRIS HEALTH













































ERISA IS A FEDERAL LAW THAT APPLIES TO MORE THAN 80% OF THE COMMERCIAL CLAIMS YOU DEAL WITH DAILY

EMPLOYEE
RETIREMENT
INCOME SECURITY
ACT OF 1974



THERE ARE ONLY 2 CRITERIA TO DETERMINE IF IT IS AN ERISA POLICY

- 1. Was the policy provided by an employer to an employee
- 2. If yes, is the employer anyone other than the government or church



If both is yes – then it IS an ERISA policy

Your employment compensation package includes salary, vacations, paid holidays, retirement, insurance plans..... - ALL of it falls under US DOL

THERE ARE ONLY 2 CRITERIA TO DETERMINE IF IT IS AN ERISA POLICY

DOESN'T IT HAVE TO BE SELF-FUNDED TO BE ERISA?



IT DOESN'T MATTER IF IT'S SELF-FUNDED OR FULLY FUNDED – IT'S STILL ERISA

BASICS: WHOSE INSURANCE POLICY IS IT?

1. THE MEDICAL PROVIDER?

2. THE PATIENT?

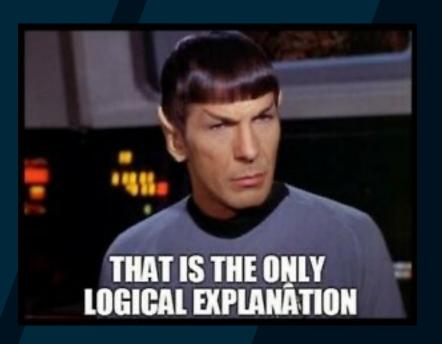
OF COURSE IT IS NOT THE MEDICAL PROVIDER'S POLICY!



BASICS: WHOSE INSURANCE CLAIM IS IT?

- 1. THE MEDICAL PROVIDER?
- 2. THE PATIENT?

OBVIOUSLY, SINCE THE POLICY BELONGS TO THE PATIENT, SO DOES THE CLAIM ON THE POLICY



HOW DOES ERISA HELP ME WITH MY INSURANCE CLAIMS?

But the patient assigned the claim to me - so doesn't that make it my claim?



THE PAYMENT MAY BE MADE TO THE CLINIC- BUT THE CLAIM BELONGS TO THE POLICHOLDER, WHICH IS A GOOD THING - BECAUSE IT GIVES YOU MORE POWER!

BUT I SIGNED AN IN-NETWORK AGREEMENT WITH THE INS. COMPANY

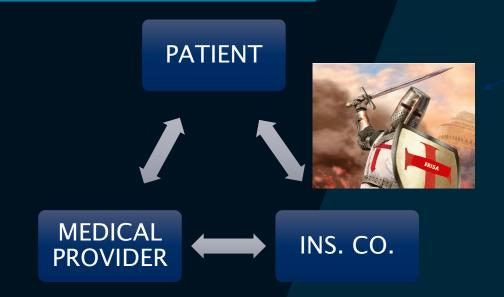


DO YOU THINK THAT YOUR
SIGNATURE ON A CONTRACT
WITH AN INSURANCE
COMPANY IS POWERFUL
ENOUGH TO ALTER OR
CHANGE THE TERMS OF A
PATIENT'S POLICY?



September 2, 1974

YOUR SIGNATURE IS NOT MORE POWERFUL THAN A FEDERAL LAW



THE CONTRACT YOU HAVE WITH THE INSURANCE COMPANY CANNOT INTERFERE WITH THE CONTRACT THE PATIENT (POLICYHOLDER) HAS WITH THE CARRIER – AS IT IS PROTECTED BY FEDERAL LAW

THE POLICY (PROTECTED BY ERISA) TRUMPS ANYTHING THE CLINIC/HOSPITAL SIGNED

MEDICAL PROVIDER-CARRIER CONTRACT





PATIENT'S POLICY PROVIDED BY EMPLOYER



THEY FAIL TO KNOW THE LAWS THAT APPLY

PRE-AUTHORIZATION

"We are denying your service for lack of pre-authorization"

- Is the preauthorization required in the patient's policy?
- "But, it's in the provider agreement that we signed with the insurance company"
- OK but is it in the policy? It is the patient's claim... NOT YOUR CLAIM!

SUCCESS STORY FROM AUG 2018

"We had an out of network surgery with innovative services on a small child done by a pediatric surgeon. Many unlisted codes, all told \$132,000 surgery. Originally they paid \$648.00, Medicare rate. After ERISA appeal, they paid \$64,000, the 50% of billed charges as the plan spec outlined. It works. I had to share."

Zia Rivera-Clarkson MBA MDiv CPC BCS EHR MAA CBCS ziaclarkson@gmail.com

Adjunct Professor, American Business and Technology University Director of Coding, Auditing and Compliance, The Patriot Group

THEY FAIL TO KNOW THE LAWS THAT APPLY

TIMELY FILING PERIOD

"You have a 90-day filing period"

- What is the timely filing limit in the patient's policy?
- "But, it's in the provider agreement that we signed with the insurance company"
- OK but what is it in the policy? It is the patient's claim.... NOT YOUR CLAIM!



THEY FAIL TO KNOW THE LAWS THAT APPLY

DENIAL APPEAL PERIOD

"You have a 30-day appeal period"

- What is the appeal period limit in the patient's policy?
- The US Dept of Labor says the patient has at least 180 days and no less!
- "But, it's in the provider agreement that we signed with the insurance company"
- OK but what is it in the policy? It is the patient's claim.... NOT YOUR CLAIM!

THEY FAIL TO KNOW THE LAWS THAT APPLY

RECOUPMENTS & REFUNDS

"You have 14 days to refund us or we'll recoup it per the terms of our agreement"



- The US Dept of Labor says they must get it from the patient not the medical provider.
- The US Supreme Court has upheld this 3 separate times
- "But, they sent us the check, making us responsible for refunding them"
- It doesn't matter if you accepted assignment or if they sent you the check. It is the patient's claim... NOT YOUR CLAIM!

SUCCESS STORY FROM SEP 2018

"I have been using <u>Don Self</u>'s methods from his webinars and books. We have stopped every single overpayment request! Yes, every single one! My staff estimates in 2017 about 270 times and in 2018 about 60+. A dramatic drop from one year to another. The payers know we are going to call them on their BS. We literally get clients contacting us just to write overpayment letters."

David Martinez, Owner, CEO, CMRS, CMBS, CCPB, CCBS, CPC-P, CPC-I, CCA, CBCS, CCPC, CMB, CHP

Accurate Medical Billing & Audit Rancho Cucamonga, CA

dmartinez@accuratemedbilling.com www.AccurateMedBilling.com

SUCCESS STORY

Just an update on the UHC claim that was recouped after 19 days. Don scripted a letter for me to forward to the CEO,. I was able to track down the CEO email address and sent it yesterday. I received a call today from his office stating they had researched what I stated and they are attempting to correct the issue and will repay the recoupment once the data has been updated. He assured me that I would receive the money back and he would be following up with me until it is resolved. I was able to get his direct phone contact information as well.

If you haven't started to stand up to them you need to. If enough of us start fighting back maybe they'll get the hint that we aren't going to roll over.

Regina DeLorenzo, Practice Administrator delorenzo_fmly@sbcglobal.net

THEY FAIL TO KNOW THE LAWS THAT APPLY

DEAR CEO or Plan Administrator

Re: ERISA Claim # xx, subject to 29 CFR 2560-503-1.

We recently discovered that your company has recouped funds from one policyholder of an ERISA policy from another policyholder of a different ERISA policy. Surely, as the Plan Administrator or CEO, you are aware of ERISA law and 29 CFR 2560-503-1. Are you?

You may want to check with your legal department and have them check on a U.S. Supreme Court decision of Great-West Life & Annuity Ins. Co. v Knudson dated Jan 8, 2002 or the Jan 2016 case of Montanile v. Board of Trustees of the National Elevator Industry Health Benefit Plan and advise you.

You may also want to check on the federal court decision in 3/28/2014 of PCA v BCBSA and see how much was agreed upon by the court that the insurance company had to pay for ILLEGALY RECOUPING.

You have 10 days, my friend to have that money back in our hands or we will consider advising the patient, the employer and the US Dept of Labor about this case. Perhaps you have an extra \$350 Million to spend in penalties as another company did in 2014 that you want to explain to your board of directors about?


Ten Days! Have a nice day!

THEY FAIL TO KNOW THE LAWS THAT APPLY

PAY ATTENTION FLORIDA!!!

Cannot Balance bill patient

"You are prohibited from balance billing the patient per state law"



- If it's an ERISA claim, state law does not matter.
- If it's an ERISA claim, medical provider contract/agreement with carrier does not matter

For more info, full webinar & book on ERISA

Don's website has had more than 9 million visits and has free information, free documents, free webinars, articles, etc. There is a reason why so many have used our website since 1994.

www.donself.com/erisa

THEY CONFUSE QUANTITY WITH QUALITY

SEEING MORE PATIENTS MIGHT NOT BE THE BEST WAY TO MAKE MORE MONEY

- 1. WORK SMARTER NOT HARDER
- 2. BURN-OUT IS REAL!
- 3. WHAT KIND OF PROVIDER DO YOU WANT TO SEE AS A PATIENT?



THEY CONFUSE QUANTITY WITH QUALITY

Work Smarter - Not Harder

Quality is more important than quantity. One home run is much better than two doubles.

— Stave Jobs —

Mike Benavides, D.O., Dallas, Texas

"I'm too busy to see my family, losing money every month, taking out loans, letting good employees go, considering closing my practice and joining the Army as a doctor. I haven't had a paycheck in 3 months!"

6 Months later: Employees rehired, both loans paid off, hasn't missed a paycheck in five months, increasing savings, home with family by 6:15pm every day!

1 year later: Moved out of a rented office, bought his own office

THEY CONFUSE QUANTITY WITH QUALITY

Medical Burnout is Real

Use your staff and the result might be \$505 p/hour in collectable revenue or \$1799 per year per Part B patient in actual income

- Advanced Care Planning
- Alcohol Misuse Screening
- Annual Wellness Visits
- Chronic Care Management (55% Increase)
- Cognitive Assessment Planning
- Cognitive Testing
- Depression Screening
- IPPE (Welcome to Medicare visit)
- Remote Physiologic Monitoring
- Telehealth
- Transitional Care Management

THEY FAIL TO MANAGE FOR LACK OF MEASURING

You cannot manage what you do not measure

1. Or... they measure the wrong things

- 2. How do you compare to your colleagues?
- 3. How well are you doing?
- 4. Where should you be on productivity?

Regardless of how many times I cut it, the board is still too short!



THEY FAIL TO MANAGE FOR LACK OF MEASURING

How well are you doing?

WHAT IS YOUR BOTTOM LINE?

- More patients?
- Higher Revenue?
- What is your definition of Revenue?
- More services?
- Higher net profits at end of year?



THEY FAIL TO MANAGE FOR LACK OF MEASURING

Where should you be on productivity?

CONSERVATIVE ANNUAL INCOME EXPECTATIONS FOR PRIMARY CARE PROVIDERS

DESCRIPTION	FREQ	CODE	2	022 MPFS	ANNUAL PCP	PART B	I	PHYSICIAN	NP OR PA	ANNUAL PCP	PART B	NPP
			P	HYSICIAN	PHYSICIAN	PAYS		INCOME	(85% OF MPFS)	NPP	PAYS	INCOME
OFFICE VISITS	4	99214	\$	121.83	\$487.30	80%	\$	389.84	\$103.55	\$414.21	80%	\$331.37
AWV	1	G0438/39	\$	141.91	\$141.91	100%	\$	141.91	\$120.62	\$120.62	100%	\$120.62
ADV CARE PLAN	1	99497-33	\$	81.14	\$81.14	100%	\$	81.14	\$68.97	\$68.97	100%	\$68.97
DEPRESSION SCRN	1	G0444	\$	17.17	\$17.17	100%	\$	17.17	\$14.59	\$14.59	100%	\$14.59
ALCOHOL MISUSE	1	G0442	\$	17.48	\$17.48	100%	\$	17.48	\$14.85	\$14.85	100%	\$14.85
CCM (Net)	12	99490	\$	24.11	\$289.33	80%	\$	231.47	\$20.49	\$245.93	80%	\$196.75
COGN TEST (Net)	1	96132/38	\$	133.00	\$133.00	80%	\$	106.40	\$113.05	\$113.05	80%	\$90.44
COG ASSESS PLAN	1	99483	\$	264.18	\$264.18	80%	\$	211.35	\$224.56	\$224.56	80%	\$179.65
RPM (Net)	12	99454-58	\$	62.74	\$752.82	80%	\$	602.26	\$53.32	\$639.90	80%	\$511.92
MEDICARE FEE SCI FOR	HEDULE	OKLAHOMA			NET PER YEAR PER PART B PT	PHYSICIANS	\$	1,799.01		NET PER YEAR PER PART B PT	NPP'S	\$1,529.16

NOTE: ADDITIONAL SERVICES SUCH AS DESTRUCTION AK, EKG, SPIROMETER, VENIPUNCTURES, CLIA WAIVED TESTS, PROLONGED CARE, HOSPITAL VISITS, NURSING HOME VISITS, IM INJECTION ADMIN, SIGNING HOME HEALTH CERTS, REMOVING IMPACTED CERUMEN, TRANSITIONAL CARE, PAP SMEARS, FLU VACCINE ADMIN, ETC ARE NOT COUNTED.

THE ABOVE IS COUNTING ONLY THE ACTUAL MEDICARE PAYMENTS AND NOT THE COINSURANCE, MEDIGAP PAYMENTS, ETC

THE ABOVE IS	S COUNTING ONLY THE ACTUAL MEI	DICARE PAYMENTS A	AND NO) THE CO	INSURANCE, MI	EDIGAP PAYMEN	VIS, EIC	
	YOUR	REPORT SHOWS		300	PART B PATIENTS	IN 2019		
	WHIC	H EQUATES TO:	\$	539,703	IN PART B POTENTIA	AL INCOME		
	Your Part	B Income in 2019 Was	\$					
	EXPECTE	D INCREASE YEARLY	\$ 5	39,703				
				-				

THEY FAIL TO MANAGE FOR LACK OF MEASURING

In 2019, FP, GP, Internal & Geriatric docs should have been paid an average of \$2200 per patient, IF they were doing what Medicare recommends

DO

DO

FP

Jones

Pardue

1295735355

1255322699

Jeffrey

Victoria

they w	vere doi	ing wha	t Med	dicai	e re	comme	nds	5				
NPI	FIRST	LAST	CRED	SPEC	GNDR	CITY	ST .T	TOTAL PART B PTS	MEDICARE ALLOWED	Medicare paid	BILLED	AVG ANNUAL \$ PER PART B PT
1407879661	Thomas	Mcculloh	DO	FP	М	Ardmore	OK	1458	\$439,592.45	\$333,702.14	\$ 642,941.96	\$229
1326043803	Randall	Kemp	D.O.	FP	M	Seminole	OK	1144	\$389,733.70	\$301,260.48	\$ 588,126.00	\$263
1699702712	Michael	Irvin	D.O	FP	M	Hugo	OK	1077	\$614,406.41	\$463,429.05	\$1,128,526.20	\$430
1134126576	Curtis	Phillips	D.O.	FP	M	Vinita	OK	1068	\$346,115.78	\$249,783.09	\$1,575,548.10	\$234
1225283096	Hafida	Mumallah	D.O.	FP	F	Tulsa	OK	1041	\$239,164.38	\$189,082.92	\$1,402,008.00	\$182
1023378924	Luke	Leming	DO	FP	M	Grove	OK	1039	\$279,901.42	\$219,561.90	\$ 661,617.00	\$211
1588748339	Brian	Lewis	DO	FP	M	Jenks	OK	969	\$280,348.68	\$206,630.01	\$ 412,283.56	\$213
1417021353	John	Rice	DO	FP	M	Checotah	OK	965	\$492,531.50	\$347,085.20	\$ 649,352.51	\$360
1912170515	Stephanie	Meissen	DO	FP	F	Tulsa	OK	952	\$124,001.42	\$88,211.30	\$ 270,903.08	\$93
1982899233	Brian	Pratt	D.O.	FP	M	Oklahoma City	OK	950	\$166,748.51	\$128,374.26	\$ 916,188.00	\$135
1235130709	William	Anderson	DO	FP	M	Gore	OK	908	\$333,618.66	\$236,644.90	\$ 463,152.00	\$261
1487817375	Brad	Liston	D.O.	FP	M	Ponca City	OK	894	\$243,839.43	\$153,342.32	\$ 642,876.00	\$172
1073582821	Brennon	Cox	D.O.	FP	M	Tulsa	OK	893	\$177,466.87	\$127,804.40	\$ 383,830.00	\$143
1902196728	Warren	Hancock	DO	FP	M	Bartlesville	OK	867	\$257,584.43	\$188,550.44	\$ 557,069.30	\$217
1518195221	Aaron	Wilcox	D.O.	FP	M	Ponca City	OK	862	\$386,808.16	\$273,855.27	\$1,009,010.00	\$318
1063801660	John	Bowen	DO	FP	M	Tulsa	OK	834	\$95,440.89	\$69,750.65	\$ 329,919.11	\$84
1619068715	Gary	Lambert	DO	FP	M	Muskogee	OK	821	\$398,522.03	\$289,208.47	\$ 471,493.00	\$352
1942251079	Harold	Delaughter	D.O.	FP	M	Duncan	OK	778	\$214,696.79	\$167,164.32	\$ 813,755.00	\$215
1801882295	Paul	Weathers	D.O.	FP	M	Milburn	OK	770	\$189,914.29	\$129,401.53	\$ 404,503.67	\$168
1336102532	Dennis	Carter	D.O.	FP	M	Poteau	OK	754	\$287,190.02	\$182,121.85	\$ 448,613.22	\$242
1881687200	Patrick	Livingston	DO	FP	M	Norman	OK	754	\$236,361.36	\$185,971.43	\$ 380,478.00	\$247
1316357437	Ryan	Smith	DO	FP	M	Tulsa	OK	743	\$97,134.73	\$73,571.00	\$ 300,477.00	\$99
1700877040	Gerald	Flatt	DO	FP	M	Antlers	OK	726	\$222,400.49	\$180,514.30	\$ 616,942.07	\$249
1295734978	Stephen	Woodson	D.O.	FP	M	Stigler	OK	721	\$403,546.43	\$281,667.75	\$ 445,594.87	\$391
1699031559	Kristin	Laizure	D.O.	FP	F	Tulsa	OK	693	\$170,334.17	\$133,161.66	\$ 627,494.02	\$192
1821072570	Rick	Robbins	D.O.	FP	M	Sallisaw	OK	693	\$121,087.35	\$71,715.63	\$ 275,023.93	\$103
1568703700	Blake	Middleton	DO	FP	M	Oklahoma City	OK	690	\$132,332.08	\$100,396.52	\$ 374,264.00	\$146

682

672

OK

Hugo

\$130,979.50

\$252,545.72

\$88,307.24

\$206,196.68

\$ 249,109.00

\$ 642,679.57

\$129

\$307



THEY FAIL TO MANAGE FOR LACK OF MEASURING



1												100000000000000000000000000000000000000
NPI	FIRST	LAST	CRED	SPEC	GNDR	CITY	ST	TOTAL PART B	MEDICARE ALLOWED	Medicare paid	BILLED	AVG ANNUAL \$ PER PART B
1578611935	Samantha	Moery	D.O.	FP	F	Enid	OK	668	\$334,588.71	\$255,006.79	\$ 709,489.00	\$382
1255562831	Eric	Lee	D.O.	FP	M	Tishomingo	OK	665	\$131,659.86	\$118,559.21	\$ 388,303.59	\$178
1407815368	Rodney	Mccrory	D.O.	FP	M	Seminole	OK	664	\$228,943.98	\$158,389.91	\$ 422,509.50	\$239
1982670816	Trenton	Mefford	DO	FP	M	Frederick	OK	650	\$113,518.48	\$80,917.62	\$ 261,520.49	\$124
1447471255	Michael	Hendrix	D.O.	FP	M	Coalgate	OK	643	\$75,865.44	\$48,441.35	\$ 209,999.16	\$75
1205179215	Zoe	Smothermon	D.O.	FP	F	Tulsa	OK	631	\$59,940.35	\$43,373.74	\$ 184,829.00	\$69
1588652929	Gregory	Disalvatore	DO	FP	M	Owasso	OK	628	\$179,251.57	\$139,416.92	\$ 668,720.00	\$222
1356364376	Randy	Grellner	DO	FP	M	Cushing	OK	625	\$315,894.63	\$230,616.33	\$ 640,237.20	\$369
1730562489	Chelsea	Berges	D.O.	FP	F	Mcalester	OK	625	\$183,012.35	\$131,072.95	\$ 375,731.00	\$210
1104278852	Robin	Hoile	DO	FP	F	Durant	OK	621	\$134,399.25	\$102,779.98	\$1,616,957.00	\$166
1780009969	David	Good	D.O.	FP	M	Wagoner	OK	615	\$260,869.16	\$189,180.55	\$ 579,881.02	\$308
1467430561	Chris	Manschreck	DO	FP	M	Mcalester	OK	610	\$158,228.61	\$112,304.11	\$ 329,587.43	\$184
1780650606	Ryan	Schafer	DO	FP	M	Ardmore	OK	607	\$398,248.66	\$294,744.14	\$ 649,431.50	\$486
1043509474	Britney	Else	D.O.	FP	F	Tulsa	OK	606	\$113,928.21	\$84,745.25	\$ 249,846.00	\$140
1215380845	Kalli	Reimer	D.O.	FP	F	Durant	OK	596	\$159,576.79	\$122,776.25	\$ 163,550.84	\$206
1558341396	John	Grigsby	DO	FP	M	Miami	OK	588	\$299,796.38	\$219,155.79	\$ 595,605.50	\$373
1215918792	Jay	Belt	DO	FP	M	Anadarko	OK	581	\$214,714.77	\$152,739.77	\$ 697,675.56	\$263
1790065399	Gina	Clark	DO	FP	F	Stigler	OK	581	\$24,920.65	\$20,219.48	\$ 88,165.39	\$35
1649343427	Christopher	Delong	D.O.	FP	M	Pryor	OK	572	\$92,031.79	\$70,177.99	\$ 929,004.00	\$123
1164411526	Richard	Schafer	D.O.	FP	M	Bristow	OK	571	\$331,826.15	\$249,153.62	\$ 996,514.53	\$436
1730522129	Charity	Johnson	DO	FP	F	Fort Gibson	OK	566	\$203,131.33	\$147,391.78	\$ 418,730.00	\$260
1952627069	Jon	Mills	D.O.	FP	M	Enid	OK	565	\$244,491.03	\$178,508.06	\$ 436,354.00	\$316
1144228784	Ronald	Hopkins	DO	FP	M	Oklahoma City	OK	554	\$190,048.13	\$132,775.92	\$ 245,677.00	\$240
1790739019	Terry	Gerard	DO	FP	M	Durant	OK	544	\$133,988.63	\$97,278.38	\$ 815,055.50	\$179
1366496648	Mark	Newey	D.O.	FP	M	Healdton	OK	539	\$346,976.11	\$254,526.15	\$ 419,891.84	\$472
1992763411	T	Ivan	DO	FP	M	Ada	OK	533	\$244,530.22	\$187,724.90	\$ 486,114.00	\$352
1326184623	David	Campbell	D.O.	FP	M	Stigler	OK	526	\$49,009.19	\$38,064.88	\$ 402,695.48	\$72
1124020193	Michael	Lee	D.O.	FP	M	Durant	OK	525	\$359,666.87	\$270,394.16	\$ 673,898.02	\$515
1306845367	Brooks	Zimmerman	DO	FP	M	Ardmore	OK	524	\$242,558.42	\$184,036.81	\$ 423,856.00	\$351
1881985760	Ian	Kirkpatrick	D.O.	FP	M	Talihina	OK	524	\$131,290.60	\$98,253.27	\$ 384,521.87	\$188
1831400506	Monica	Woodall	D.O.	FP	F	Durant	OK	522	\$327,844.80	\$256,264.25	\$ 703,441.40	\$491
1871630137	Ted	Kaspar	DO	FP	M	Ponca City	OK	520	\$164,362.27	\$130,074.53	\$ 372,373.00	\$250
1255715686	Justin	Mitchell	D.O.	FP	M	Miami	OK	514	\$158,460.92	\$121,316.47	\$ 280,704.00	\$236

THEY FAIL TO MANAGE FOR LACK OF MEASURING

NPI	FIRST	LAST	CRED	SPEC	GNDR	CITY	ST	TOTAL PART B	MEDICARE ALLOWED	Medicare paid	BILLED	AVG ANNUAL \$ PER PART B
1295742039	Patrick	Lo	DO	FP	M	Ok City	OK	512	\$154,198.67	\$114,711.27	\$ 172,774.99	\$224
1760890834	Ryan	Winfrey	D.O.	FP	M	Lawton	OK	512	\$151,584.23	\$120,214.92	\$ 353,835.00	\$235
1497890115	Jason	Crouch	D.O.	FP	M	Chandler	OK	511	\$283,003.55	\$197,001.17	\$ 451,235.71	\$386
1558422337	Sergio	Demier	D.O.	FP	M	Seminole	OK	510	\$86,113.47	\$65,936.44	\$ 867,827.00	\$129
1023057668	Linda	Rodriguez	D.O.	FP	F	Spiro	OK	505	\$136,523.51	\$102,239.40	\$ 319,201.31	\$202
1194763060	Marc	Davis	D.O.	FP	M	Ada	OK	503	\$272,653.15	\$202,306.53	\$ 507,831.00	\$402
1477515054	David	Crosswhite	D.O	FP	M	Norman	OK	500	\$60,259.75	\$40,976.36	\$ 131,094.00	\$82
1710428958	Stormy	Walkup	D.O.	FP	M	Idabel	OK	499	\$101,815.85	\$78,989.02	\$1,236,818.00	\$158
1629070388	William	Harrison	D.O.	FP	M	Durant	OK	498	\$86,901.37	\$67,075.68	\$1,044,007.00	\$135
1952340572	Brian	Allee	D.O.	FP	M	Pauls Valley	OK	498	\$182,459.51	\$138,724.67	\$ 317,967.76	\$279
1891791406	Steven	Hinshaw	DO	FP	M	Waurika	OK	493	\$134,425.67	\$98,119.35	\$ 692,542.00	\$199
1033138284	Helen	Oconnor	DO	FP	F	Oklahoma City	OK	491	\$111,395.94	\$85,200.58	\$ 202,754.00	\$174
1457606055	James	Jang	DO	FP	M	Edmond	OK	491	\$118,476.67	\$89,120.76	\$ 201,735.00	\$182
1710206313	Candy	Lindsey	D.O.	FP	F	Ponca City	OK	491	\$67,261.90	\$45,086.81	\$ 219,214.00	\$92
1841631298	Kimberly	Dabbs	D.O.	FP	F	Oklahoma City	OK	491	\$84,469.21	\$64,794.78	\$1,078,380.00	\$132
1336168236	William	Swearingen	DO	FP	M	Newcastle	OK	490	\$227,531.63	\$170,787.39	\$ 375,865.00	\$349
1720091077	James	Campbell	D.O.	FP	M	Broken Arrow	OK	487	\$182,074.63	\$126,379.62	\$ 292,486.00	\$260
1972860617	Shawn	Fitzgerald	D.O.	FP	M	Norman	OK	487	\$75,428.50	\$54,134.74	\$ 205,066.10	\$111
1275976136	Michael	Ledbetter	DO	FP	M	Tulsa	OK	482	\$106,608.08	\$79,862.75	\$ 232,589.00	\$166
1134310436	Daniel	Brown	D.O.	FP	M	Stillwater	OK	480	\$154,015.82	\$111,825.42	\$ 311,040.52	\$233
1538364245	Theron	Bliss	DO	FP	M	Jenks	OK	469	\$149,962.79	\$109,054.36	\$ 334,080.00	\$233
1619956943	Curtis	Ball	DO	FP	M	Oklahoma City	OK	467	\$106,199.60	\$83,609.72	\$ 246,830.00	\$179
1164417515	William	Davito	D.O.	FP	M	Bartlesville	OK	463	\$170,418.80	\$126,581.63	\$ 305,671.10	\$273
1457799512	William	Harris	D.O.	FP	M	Tulsa	OK	461	\$82,562.39	\$64,754.46	\$ 985,979.00	\$140
1750341616	Gary	Steinbrook	D.O.	FP	M	Claremore	OK	461	\$202,758.61	\$147,925.13	\$ 499,218.40	\$321
1518977628	George	Menz	D.O.	FP	M	Harrah	OK	458	\$163,800.74	\$117,556.46	\$ 176,074.02	\$257
1932426269	Danh	Pham	D.O.	FP	M	Oklahoma City	OK	457	\$194,670.45	\$151,240.18	\$ 736,384.89	\$331
1932195849	Gary	Griffin	DO	FP	M	Oklahoma City	OK	455	\$155,813.40	\$112,793.84	\$ 363,215.00	\$248
1194110502	Colin	Morgan	D.O.	FP	M	Tulsa	OK	453	\$295,596.51	\$212,882.77	\$ 992,743.44	\$470
1336109727	Michael	Cooper	D.O.	FP	M	Claremore	OK	450	\$114,009.70	\$72,240.29	\$ 306,009.00	\$161
1932173671	Nicholas	Bentley	D.O.	FP	M	Stilwell	OK	449	\$200,390.86	\$147,741.92	\$ 317,962.23	\$329
1093021016	Ama	Isaac	D.O.	FP	F	Altus	OK	447	\$224,307.05	\$176,962.03	\$ 461,501.23	\$396
1073566659	Kash	Biddle	DO	FP	M	Broken Arrow	OK	446	\$93,379.29	\$66,352.19	\$ 139,144.00	\$149

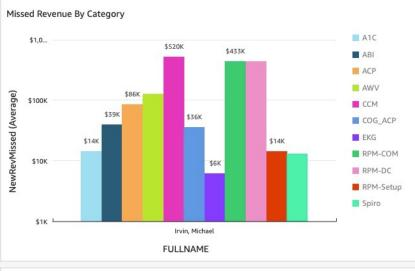
Average FP DO's INCOME was \$219

10% OF WHAT IT SHOULD HAVE BEEN

MICHAEL IRVIN, DO - FP

Cat	Specialty	PatEligible	Perfmed	%Prfmed	Missed(\$\$)
A1C	Family Practice	355			\$14,200
ABI	Family Practice	355			\$39,050
ACP	Family Practice	1,077			\$86,160
AWV	Family Practice	1,077	32	3.0%	\$125,679
ССМ	Family Practice	722			\$519,840
COG_ACP	Family Practice	172			\$36,120
EKG	Family Practice	722	162	22.4%	\$6,133
RPM-COM	Family Practice	722			\$433,200
RPM-DC	Family Practice	722			\$433,200
RPM-Setup	Family Practice	722			\$14,440
Spiro	Family Practice	248	14	2.8%	\$13,077







Total Payment for Irvin, Michael

355 355 Patients With Hyperlipidemia Patients With CKD 420 366 Patients With Asthma Patients With Alz

65 172

Patients With CHF

Provider performance as a % of target (Value Based Payment)

\$\$PerPat(Prov Avg)

Patients With Diabetes

32% •

TargetForPCP \$1,333

\$\$PerPat(Prov Avg)

\$430

20% -

TargetFFS \$2,200

MICHAEL IRVIN, DO - FP

MICIT											
Provider	NPI	Specialty	CPT	Desc	category	Services	Patients	Paid(Avg)	Allwd(Avg)	Charge(Avg)	TotalPaid(\$\$)
Irvin, Michael	1699702712	Family Practice	10060	Drainage of abscess	Surgery	12	12	\$90	\$113	\$199	\$1,086
Irvin, Michael	1699702712	Family Practice	17000	Destruction of skin growth	Surgery	46	40	\$44	\$61	\$109	\$2,004
Irvin, Michael	1699702712	Family Practice	17003	Destruction of 2-14 skin growths	Surgery	25	21	\$4	\$5	\$13	\$95
Irvin, Michael	1699702712	Family Practice	20610	Aspiration and/or injection of large joint or joint capsule	Asp_Injec	55	44	\$51	\$66	\$103	\$2,817
Irvin, Michael	1699702712	Family Practice	36415	Insertion of needle into vein for collection of blood sample	Surgery	597	408	\$3	\$3	\$25	\$1,736
Irvin, Michael	1699702712	Family Practice	69210	Removal of impact ear wax, one ear	Surgery	38	26	\$33	\$45	\$80	\$1,257
Irvin, Michael	1699702712	Family Practice	81002	Urinalysis, manual test	PathAndL	147	95	\$3	\$3	\$15	\$501
Irvin, Michael	1699702712	Family Practice	85610	Blood test, clotting time	PathAndL	113	14	\$4	\$4	\$23	\$479
Irvin, Michael	1699702712	Family Practice	88738	Hemoglobin measurement	PathAndL	24	16	\$5	\$5	\$26	\$131
Irvin, Michael	1699702712	Family Practice	90732	$\label{thm:condition} Vaccine for pneumococcal polysaccharide for injection beneath the skin or into muscle, patient 2 years \dots$	Medicine	15	15	\$92	\$92	\$94	\$1,377
Irvin, Michael	1699702712	Family Practice	90756	Vaccine for influenza for injection into muscle	Medicine	178	178	\$24	\$24	\$25	\$4,337
Irvin, Michael	1699702712	Family Practice	93010	Routine electrocardiogram (EKG) using at least 12 leads with interpretation and report	EKG	162	111	\$7	\$8	\$31	\$1,087
Irvin, Michael	1699702712	Family Practice	94010	Measurement and graphic recording of total and timed exhaled air capacity	Spiro	14	14	\$22	\$33	\$58	\$315
Irvin, Michael	1699702712	Family Practice	96372	Injection beneath the skin or into muscle for therapy, diagnosis, or prevention	Medicine	1,242	519	\$12	\$16	\$35	\$14,798
Irvin, Michael	1699702712	Family Practice	99203	New patient office or other outpatient visit, typically 30 minutes	E&M	55	55	\$67	\$104	\$181	\$3,693
Irvin, Michael	1699702712	Family Practice	99211	Established patient office or other outpatient visit, typically 5 minutes	E&M	120	42	\$16	\$21	\$38	\$1,942
Irvin, Michael	1699702712	Family Practice	99213	Established patient office or other outpatient visit, typically 15 minutes	E&M	2,201	676	\$52	\$70	\$125	\$114,492
Irvin, Michael	1699702712	Family Practice	99214	Established patient office or other outpatient, visit typically 25 minutes	E&M	2,075	709	\$77	\$103	\$183	\$159,600
Irvin, Michael	1699702712	Family Practice	99217	Hospital observation care on day of discharge	E&M	17	16	\$57	\$71	\$125	\$969
Irvin, Michael	1699702712	Family Practice	99222	Initial hospital inpatient care, typically 50 minutes per day	E&M	95	80	\$103	\$133	\$236	\$9,810
Irvin, Michael	1699702712	Family Practice	99232	Subsequent hospital inpatient care, typically 25 minutes per day	E&M	346	147	\$57	\$71	\$126	\$19,621
Irvin, Michael	1699702712	Family Practice	99239	Hospital discharge day management, more than 30 minutes	E&M	216	164	\$83	\$104	\$184	\$17,919
Irvin, Michael	1699702712	Family Practice	99305	Initial nursing facility visit, typically 35 minutes per day	E&M	21	18	\$102	\$127	\$224	\$2,138
Irvin, Michael	1699702712	Family Practice	99308	Subsequent nursing facility visit, typically 15 minutes per day	E&M	488	71	\$47	\$67	\$117	\$22,769
Irvin, Michael	1699702712	Family Practice	99495	Transitional care management services, moderately complexity, requiring face-to-face visits within 14	TCM	49	44	\$122	\$154	\$275	\$5,971
Irvin, Michael	1699702712	Family Practice	G0008	Administration of influenza virus vaccine	VacAndA	183	180	\$15	\$15	\$25	\$2,814
Irvin, Michael	1699702712	Family Practice	G0009	Administration of pneumococcal vaccine	VacAndA	19	19	\$15	\$15	\$25	\$294
Irvin, Michael	1699702712	Family Practice	G0179	Physician re-certification for medicare-covered home health services under a home health plan of care	HH_ReCert	794	231	\$29	\$39	\$69	\$23,111
Irvin, Michael	1699702712	Family Practice	G0180	Physician certification for medicare-covered home health services under a home health plan of care	HH_cert	181	150	\$39	\$51	\$90	\$7,055
Irvin, Michael	1699702712	Family Practice	G0181	Physician supervision of a patient receiving medicare-covered services provided by a participating home	Other	147	85	\$79	\$105	\$184	\$11,683
Irvin, Michael	1699702712	Family Practice	G0439	Annual wellness visit, includes a personalized prevention plan of service (pps), subsequent visit	AWV	32	32	\$111	\$111	\$172	\$3,561
Irvin, Michael	1699702712	Family Practice	G0444	Annual depression screening, 15 minutes	Depr_SCRN	28	28	\$17	\$17	\$30	\$478
Irvin, Michael	1699702712	Family Practice	J0696	Injection, ceftriaxone sodium, per 250 mg	Drugs	667	358	\$0	\$1	\$5	\$287
Irvin, Michael	1699702712	Family Practice	J1040	Injection, methylprednisolone acetate, 80 mg	Drugs	67	55	\$9	\$12	\$25	\$629
Irvin, Michael	1699702712	Family Practice	J1885	Injection, ketorolac tromethamine, per 15 mg	Drugs	310	153	\$0	\$1	\$5	\$126
Irvin, Michael	1699702712	Family Practice	J2930	Injection, methylprednisolone sodium succinate, up to 125 mg	Drugs	671	318	\$5	\$6	\$10	\$3,174
Irvin, Michael	1699702712	Family Practice	J3301	Injection, triamcinolone acetonide, not otherwise specified, 10 mg	Drugs	272	167	\$1	\$2	\$3	\$331

Nat Avg - New (Outpatient)

CPT	SPECIALTY	NatAvg
99201	Family Practice	0.2%
99202	Family Practice	8.8%
99203	Family Practice	52.3%
99204	Family Practice	35.9%
99205	Family Practice	2.8%

Nat Avg Est (Outpatient)

CPT	SPECIALTY	NatAvg
99211	Family Practice	1.3%
99212	Family Practice	1.6%
99213	Family Practice	38.5%
99214	Family Practice	55.8%
99215	Family Practice	2.8%

CLAIMS PAID BY MEDICARE PART B IN 2019 TO FAMILY PHYSICIANS

MICHAEL IRVIN, DO - FP - 2019

NPI Vs Nat Avg

NPI	SPECIALTY	НСР	Services	NPI Avg	NatAvg	Variance
1699702712	Family Practice	99203	55	100.0%	52.3%	91.2%
1699702712	Family Practice	99211	120	2.7%	1.3%	117.6%
1699702712	Family Practice	99213	2,201	50.1%	38.5%	30.2%
1699702712	Family Practice	99214	2,075	47.2%	55.8%	-15.5%

WWW.DONSELF.COM/em



HOME SCHEDULE RPM SHOP WEBINARS CONTACTUS EM ARTICLES

FREE 13 MINUTE MDM 2021 - OV VIDEO



This 13 minute video is to help medical providers, billers and coders see how easy it is to document the Medical Decision Making for the Office Visit codes (only) in 2021. Yes - OV codes 99202-99215 have one set of rules in 2021 while all other E&M codes (hospital, nursing home, assisted living, home, ED, etc) are still using the 1995-1997 rules.

CURTIS P., D.O. - FP

Cat	Specialty	PatEligible	Perfmed	%Prfmed	Missed(\$\$)
A1C	Family Practice	374			\$14,960
ABI	Family Practice	374			\$41,140
ACP	Family Practice	1,068			\$85,440
AWV	Family Practice	1,068			\$128,160
ССМ	Family Practice	801			\$576,720
COG_ACP	Family Practice	192			\$40,320
EKG	Family Practice	801			\$8,010
RPM-COM	Family Practice	801			\$480,600
RPM-DC	Family Practice	801			\$480,600
RPM-Setup	Family Practice	801			\$16,020
Spiro	Family Practice	278			\$15,012

Missed Revenue for Phillips, Curtis

Total Submted Charges for Phillips, Curtis

Total Allowed amt for Services rendrd for Phillips, Curtis

\$2M

\$1,575,548

\$346,116

Avg Risk Score

1.50

Patients With COPD

278

Total # Of Patients

1,068

Patients With RAOA

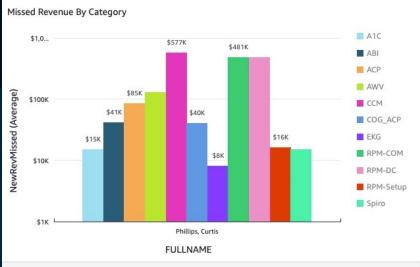
470

Patients With Hypertension

801

Patients With AFIB

117



11% 👎

Total Payment for Phillips, Curtis

Avg Revenue Per Patient (Prov Vs Nat Avg)

\$249,783

Patients With Diabetes

374

Patients With CHF

299

Patients With Hyperlipidemia

Patients With CKD

406

Patients With Asthma

Patients With Alz

192

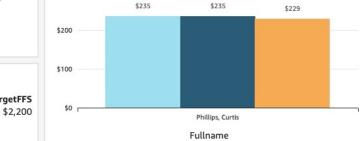
Provider performance as a % of target (Fee For Service)

\$\$PerPat(Prov Avg)

\$234

TargetFFS

\$300



\$\$PerPat(Prov Avg) \$\$PerPat(State Avg) \$\$PerPat(Nat Avg)

Provider performance as a % of target (Value Based Payment)

\$\$PerPat(Prov Avg) \$234

15% 👎

TargetForPCP \$1,557

CURTIS PHILLIPS, D.O. - FP

Provider	NPI	Specialty	СРТ	Desc	category	Services	Patients	Paid(Avg)	Allwd(Avg)	Charge(Avg)	TotalPaid(\$\$)
Phillips, Curtis	1134126576	Family Practice	12002	Repair of wound (2.6 to 7.5 centimeters) of the scalp, neck, underarms, genitals, trunk, arms and/or legs	Surgery	14	14	\$43	\$58	\$493	\$599
Phillips, Curtis	1134126576	Family Practice	36415	Insertion of needle into vein for collection of blood sample	Surgery	641	348	\$3	\$3	\$20	\$1,876
Phillips, Curtis	1134126576	Family Practice	90688	Vaccine for influenza for administration into muscle, 0.5 ml dosage	Medicine	100	100	\$17	\$17	\$35	\$1,748
Phillips, Curtis	1134126576	Family Practice	90732	$Vaccine\ for\ pneumococcal\ polysaccharide\ for\ injection\ beneath\ the\ skin\ or\ into\ muscle,\ patient\ 2\ years\ \dots$	Medicine	16	16	\$112	\$112	\$129	\$1,785
Phillips, Curtis	1134126576	Family Practice	93042	Interpretation and report of electrical activity of heart using 1-3 leads	Medicine	244	215	\$5	\$7	\$59	\$1,320
Phillips, Curtis	1134126576	Family Practice	99203	New patient office or other outpatient visit, typically 30 minutes	E&M	12	12	\$56	\$100	\$189	\$669
Phillips, Curtis	1134126576	Family Practice	99204	New patient office or other outpatient visit, typically 45 minutes	E&M	33	33	\$87	\$153	\$250	\$2,862
Phillips, Curtis	1134126576	Family Practice	99213	Established patient office or other outpatient visit, typically 15 minutes	E&M	766	306	\$45	\$68	\$133	\$34,319
Phillips, Curtis	1134126576	Family Practice	99214	Established patient office or other outpatient, visit typically 25 minutes	E&M	628	342	\$59	\$100	\$180	\$37,357
Phillips, Curtis	1134126576	Family Practice	99215	Established patient office or other outpatient, visit typically 40 minutes	E&M	32	31	\$96	\$134	\$244	\$3,075
Phillips, Curtis	1134126576	Family Practice	99219	Hospital observation care, typically 50 minutes	E&M	23	21	\$101	\$127	\$246	\$2,313
Phillips, Curtis	1134126576	Family Practice	99223	Initial hospital inpatient care, typically 70 minutes per day	E&M	117	98	\$145	\$187	\$276	\$16,941
Phillips, Curtis	1134126576	Family Practice	99232	Subsequent hospital inpatient care, typically 25 minutes per day	E&M	51	36	\$54	\$68	\$120	\$2,745
Phillips, Curtis	1134126576	Family Practice	99233	Subsequent hospital inpatient care, typically 35 minutes per day	E&M	178	92	\$77	\$97	\$165	\$13,624
Phillips, Curtis	1134126576	Family Practice	99238	Hospital discharge day management, 30 minutes or less	E&M	120	102	\$53	\$67	\$120	\$6,393
Phillips, Curtis	1134126576	Family Practice	99283	Emergency department visit, moderately severe problem	E&M	131	122	\$43	\$61	\$514	\$5,688
Phillips, Curtis	1134126576	Family Practice	99284	Emergency department visit, problem of high severity	E&M	224	208	\$85	\$115	\$975	\$19,004
Phillips, Curtis	1134126576	Family Practice	99285	Emergency department visit, problem with significant threat to life or function	E&M	363	315	\$129	\$167	\$1,440	\$46,729
Phillips, Curtis	1134126576	Family Practice	99291	Critical care delivery critically ill or injured patient, first 30-74 minutes	E&M	157	146	\$171	\$217	\$1,855	\$26,908
Phillips, Curtis	1134126576	Family Practice	99335	Established patient assisted living visit, typically 25 minutes	E&M	38	16	\$61	\$89	\$120	\$2,314
Phillips, Curtis	1134126576	Family Practice	G0008	Administration of influenza virus vaccine	VacAndA	98	98	\$15	\$15	\$30	\$1,515
Phillips, Curtis	1134126576	Family Practice	G0009	Administration of pneumococcal vaccine	VacAndA	17	17	\$15	\$15	\$30	\$263
Phillips, Curtis	1134126576	Family Practice	G0179	Physician re-certification for medicare-covered home health services under a home health plan of care	HH_ReCert	40	26	\$28	\$37	\$57	\$1,118
Phillips, Curtis	1134126576	Family Practice	G0180	Physician certification for medicare-covered home health services under a home health plan of care	HH_cert	24	24	\$38	\$49	\$74	\$905

Nat Avg - New (Outpatient)

CPT	SPECIALTY	NatAvg
99201	Family Practice	0.2%
99202	Family Practice	8.8%
99203	Family Practice	52.3%
99204	Family Practice	35.9%
99205	Family Practice	2.8%

Nat Avg Est (Outpatient)

CPT	SPECIALTY	NatAvg
99211	Family Practice	1.3%
99212	Family Practice	1.6%
99213	Family Practice	38.5%
99214	Family Practice	55.8%
99215	Family Practice	2.8%

CLAIMS PAID BY MEDICARE PART B IN 2019 TO FAMILY PHYSICIANS

CURTIS PHILLIPS, DO - FP - 2019

NPI	SPECIALTY	НСР	Services	NPI Avg	NatAvg	Variance
1134126576	Family Practice	99203	12	26.7%	52.3%	-49.0%
1134126576	Family Practice	99204	33	73.3%	35.9%	104.3%
1134126576	Family Practice	99213	766	53.7%	38.5%	39.6%
1134126576	Family Practice	99214	628	44.0%	55.8%	-21.1%
1134126576	Family Practice	99215	32	2.2%	2.8%	-20.9%

INTERNAL MEDICINE OSTEOPATHICS IN OK

				_						
FIRST	LAST	CRED	SPEC	CITY	ST	TOTAL PART B	PART B	PART B	BILLED TO	AVG ANNUAL PER PART B
₩	₩	ΨΨ.		▼ ▼	+ T	PTS 💌	ALLOWED	TATMENTO	TAKIB	PATIENT *
		DO	Internal	Sallisaw	OK	1083	\$ 293,661.75	\$ 216,650.76	\$ 690,464.00	\$200
		D.O.	Internal	Oklahoma City	OK	968	\$ 416,153.24	\$ 325,154.25	\$1,053,513.44	\$336
			Internal	Ponca City			\$ 333,446.26	\$ 235,136.56	\$ 591,596.29	\$275
			Internal	Enid			\$ 416,175.04	\$ 315,719.42	\$ 960,361.00	\$385
	_		Internal	Henryetta			\$ 178,838.26	\$ 116,495.27	\$ 511,239.57	\$145
			Internal		$\overline{}$		\$ 215,335.08	\$ 162,419.87	\$ 241,124.00	\$210
_			Internal	*	$\overline{}$			\$ 187,962.97	\$ 439,590.00	\$252
_			Internal					\$ 250,513.64	\$ 541,724.00	\$343
			Internal				\$ 259,378.68	\$ 204,936.63	\$ 556,215.00	\$289
		DO	Internal	Bartlesville	OK	701	\$ 150,343.54	\$ 110,966.76	\$ 341,135.00	\$158
_			Internal				\$ 315,314.91		\$ 614,361.00	\$345
	•		Internal				\$ 178,152.48	\$ 133,833.96	\$ 383,397.00	\$207
	Saenz		Internal				\$ 136,614.13	\$ 100,600.25	\$ 347,847.00	\$158
			Internal				\$ 291,367.33	\$ 229,562.27	\$ 818,831.26	\$367
		D.O.	Internal	Ardmore	OK	620	\$ 138,333.73	\$ 108,549.29	\$ 223,848.00	\$175
		DO	Internal	Tulsa	OK	611	\$ 195,022.05	\$ 151,173.30	\$ 364,876.54	\$247
		D.O.	Internal			604	\$ 179,594.50	\$ 139,223.37	\$ 333,815.47	\$231
			Internal	Durant			\$ 148,492.76	\$ 116,577.16	\$ 389,095.00	\$196
			Internal	Pauls Valley			\$ 208,861.03	\$ 149,252.57	\$ 366,555.00	\$253
	Baker		Internal	Tulsa	$\overline{}$		\$ 169,312.64	\$ 131,465.20	\$ 315,297.37	\$223
	Som		Internal		$\overline{}$		\$ 183,327.86	\$ 144,317.81	\$ 342,496.89	\$248
			Internal		$\overline{}$		\$ 462,442.99	\$ 338,495.62	\$ 927,437.82	\$583
			Internal				\$ 144,058.95	\$ 114,577.49	\$ 440,619.00	\$199
		D.O.	Internal	Bartlesville	OK	544	\$ 114,814.83	\$ 83,254.41	\$ 273,632.00	\$153
			Internal	Tulsa			\$ 135,183.13		\$ 412,871.06	\$197
		D.O.	Internal		$\overline{}$	525	\$ 361,464.81	\$ 287,354.95	\$ 594,848.34	\$547
		DO	Internal	Tulsa	OK	518	\$ 281,432.19	\$ 204,914.27	\$ 604,437.15	\$396
_	Branam	D.O.	Internal	Mcalester	OK	514	\$ 151,619.32	\$ 97,369.25	\$ 388,034.30	\$189
	Super	D.O.	Internal	Tulsa	OK	495	\$ 118,136.65	\$ 89,428.35	\$ 362,687.00	\$181
James	Smith	D.O.	Internal	Tulsa	OK	493	\$ 98,497.58	\$ 75,653.26	\$ 214,948.00	\$153
Ethel	Vasquez-Harmon	D.O.	Internal	Tulsa	OK	489	\$ 103,602.17	\$ 71,817.65	\$ 247,750.09	\$147
		D.O.	Internal	Norman	OK	486	\$ 221,158.26	\$ 174,010.83	\$ 377,059.00	\$358
Nicholas	Peluso	D.O.	Internal	Tulsa	OK	485	\$ 148,495.59	\$ 115,727.20	\$ 450,873.00	\$239
Stephen	Mikus	D.O.	Internal	Tulsa	OK	479	\$ 103,095.85	\$ 78,760.10	\$ 228,459.40	\$164
Stacy	Chronister	D.O.	Internal	Tulsa	OK	457	\$ 118,888.32	\$ 89,797.35	\$ 224,656.31	\$196
Curtis	Mcelroy	D.O.	Internal	Oklahoma City	OK	453	\$ 123,497.57	\$ 95,064.46	\$ 125,467.31	\$210
	John Stuart Melinda Cristopher Clayton I'homas Henry Ashley Bruce Derek Christopher Justin Monica John John Katherine Justin Kevin John Damon Mousumi Robert I'hao Gerald Madison Kenan Vincent Misty Maria James Ethel Jonathan Nicholas Stephen Stacy	John Agent Stuart Schrader Melinda Allen Cristopher Schultz Clayton Flanary Thomas Essex Henry Allen Ashley Ford Bruce Baugher Derek Matheson Christopher Shearer Justin Sparkes Monica Saenz John Chiaffitelli John Park Katherine Cook Justin Chronister Kevin Gordon John Moore Damon Baker Mousumi Som Robert Hightower Thao Tran Gerald Reed Madison Collins Kenan Kirkendall Vincent Bryan Misty Branam Maria Super James Smith Ethel Vasquez-Harmon Jonathan Bryan Nicholas Peluso Stephen Mikus Stacy Chronister	John Agent DO Stuart Schrader D.O. Melinda Allen DO Cristopher Schultz D.O. Clayton Flanary DO Thomas Essex D.O. Henry Allen D.O. Ashley Ford D.O. Bruce Baugher D.O. Derek Matheson DO Christopher Shearer DO Justin Sparkes D.O. Monica Saenz DO John Chiaffitelli DO John Park D.O. Katherine Cook DO Justin Chronister D.O. John Moore D.O. John Baker DO John Moore D.O. John Baker DO Mousumi Som DO Gerald Reed D.O. Madison Collins DO Madison Collins DO Misty Branam D.O. Misty Branam D.O. John More D.O. John Bryan DO John More D.O. John Bryan DO Maria Super D.O. John Bryan D.	John Agent DO Internal Stuart Schrader D.O. Internal Melinda Allen DO Internal Cristopher Schultz D.O. Internal Thomas Essex D.O. Internal Machinery Allen D.O. Internal Machinery Allen D.O. Internal Machinery Allen D.O. Internal Bruce Baugher D.O. Internal Derek Matheson DO Internal Christopher Shearer DO Internal John Chiaffitelli DO Internal John Chiaffitelli DO Internal John Park D.O. Internal John Park D.O. Internal Mousumi Som DO Internal Christopher D.O. Internal John Moore D.O. Internal John Tran D.O Internal John John John John John John John John	John Agent DO Internal Sallisaw Stuart Schrader D.O. Internal Oklahoma City Melinda Allen DO Internal Enid Cristopher Schultz D.O. Internal Henryetta Cristopher Schultz D.O. Internal Henryetta Thomas Essex D.O. Internal Chickasha Henry Allen D.O. Internal Oklahoma City Ashley Ford D.O. Internal Guthrie Bruce Baugher D.O. Internal Stillwater Derek Matheson DO Internal Bartlesville Christopher Shearer DO Internal Enid Justin Sparkes D.O. Internal Enid Justin Sparkes D.O. Internal Edmond Monica Saenz DO Internal Edmond Monica Saenz DO Internal Tulsa John Chiaffitelli DO Internal Ardmore Katherine Cook DO Internal Tulsa Fustin Chronister D.O. Internal Tulsa Justin Chronister D.O. Internal Tulsa Mousumi Som DO Internal Tulsa Robert Hightower DO Internal Tulsa Gerald Reed D.O. Internal Tulsa Gerald Reed D.O. Internal Tulsa Madison Collins DO Internal Tulsa Keenan Kirkendall D.O. Internal Tulsa Misty Branam D.O. Internal Tulsa Misty Branam D.O. Internal Tulsa Jumes Smith D.O. Internal Tulsa Misty Branam D.O. Internal Tulsa Misty Branam D.O. Internal Tulsa Jumes Smith D.O. Internal Tulsa John Hightower D.O. Internal Tulsa John Moren D.O. Internal Tulsa Justin Tulsa Justin Chronister D.O. Internal Tulsa Justin Tulsa Justin Tulsa Justin Tulsa Justin Tulsa Justin Tulsa Justin Chronister D.O. Internal Tulsa Justin Tulsa J	John Agent DO Internal Sallisaw OK Stuart Schrader D.O. Internal Oklahoma City OK Melinda Allen DO Internal Ponca City OK Cristopher Schultz D.O. Internal Enid OK Clayton Flanary DO Internal Henryetta OK Thomas Essex D.O. Internal Chickasha OK Henry Allen D.O. Internal Oklahoma City OK Schultz D.O. Internal Henryetta OK Thomas Essex D.O. Internal Chickasha OK Henry Allen D.O. Internal Stillwater OK Struce Baugher D.O. Internal Stillwater OK Derek Matheson DO Internal Stillwater OK Derek Matheson DO Internal Bartlesville OK Christopher Shearer DO Internal Enid OK Monica Saenz DO Internal Enid OK John Chiaffitelli DO Internal Tulsa OK John Park D.O. Internal Ardmore OK Katherine Cook DO Internal Tulsa OK John Park D.O. Internal Tulsa OK John Moore D.O. Internal Tulsa OK John Madison Collins DO Internal Tulsa OK John Moore D.O. Internal Tulsa OK J	FIRST	FIRST	FIRST	FIRST

INTERNAL MEDICINE OSTEOPATHICS IN OK

NPI ▼	FIRST	LAST	CREDT	SPEC .	CITY	ST ₊ ₹	TOTAL PART B PTS	PART B ALLOWED	PART B PAYMENTS	BILLED TO PART B	AVG ANNUAL PER PART B PATIENT
1548605199	Micah	Derby	D.O.	Internal	Tulsa	OK	446	\$ 112,263.12	\$ 82,390.37	\$ 210,567.49	\$185
1750311536	Russell	Moneypenny	DO	Internal	Owasso	OK	446	\$ 85,599.63	\$ 55,207.34	\$ 211,977.00	\$124
1346469368	Harold	Wood	DO	Internal	Shawnee	OK	428	\$ 101,109.68	\$ 66,109.05	\$ 236,032.35	\$154
1518969252	Steve	Sanders	D.O.	Internal	Tulsa	OK	425	\$ 115,446.48	\$ 80,242.73	\$ 252,218.00	\$189
1720013311	Gordon	Jones	DO	Internal	Tulsa	OK	423	\$ 60,292.16	\$ 39,313.67	\$ 142,928.00	\$93
1861753287	Matthew	Austin	DO	Internal	Oklahoma City	OK	422	\$ 219,385.59	\$ 168,879.21	\$ 378,398.25	\$400
1639103930	Paul	Morrison	DO	Internal	Henryetta	OK	415	\$ 87,015.86	\$ 52,936.10	\$ 200,221.00	\$128
1417957259	George	Freeman	D.O.	Internal	Idabel	OK	411	\$ 442,388.69	\$ 323,257.24	\$ 873,214.26	\$787
1396106837	Jaron	Marriott	DO	Internal	Oklahoma City	OK	409	\$ 129,681.88	\$ 103,257.41	\$ 414,124.00	\$252
		Brown	DO	Internal	Tulsa	OK	408	\$ 115,233.35	\$ 85,957.94	\$ 239,109.84	\$211
1457732109	Maria Sandra	Escandor	D.O.	Internal	Ada	OK	395	\$ 107,954.35	\$ 84,147.42	\$ 175,006.00	\$213
1518379973	Ingy	Hanna	DO	Internal	Tulsa	OK	392	\$ 115,746.36	\$ 91,526.56	\$ 254,897.00	\$233
1447432950	Randall	Wetz	D.O.	Internal	Tulsa	OK	389	\$ 127,841.87	\$ 100,985.98	\$ 376,361.00	\$260
1558668640	Christopher	Crocker	D.O.	Internal	Tulsa	OK	384	\$ 72,508.17	\$ 57,630.66	\$ 110,985.00	\$150
1902860406	Jennifer	Ferrell	DO	Internal	Stillwater	OK	382	\$ 160,126.54	\$ 127,793.21	\$ 463,043.00	\$335
1518224724	Gary	Sims	DO	Internal	Tulsa	OK	378	\$ 98,098.55	\$ 77,417.34	\$ 318,858.00	\$205
1568461317	Kristopher	Lepere	D.O.	Internal	Oklahoma City	OK	373	\$ 88,019.41	\$ 67,625.43	\$ 164,027.00	\$181
1265851984	William	Woods	D.O.	Internal	Tulsa	OK	371	\$ 115,624.53	\$ 88,008.52	\$ 276,498.72	\$237
1831174507	Steven	Baker	D.O.	Internal	Oklahoma City	OK	368	\$ 92,227.51	\$ 72,277.09	\$ 147,428.00	\$196
		Macias	D.O.	Internal	Claremore	OK	366	\$ 192,274.60	\$ 134,880.82	\$ 495,931.00	\$369
1003178443	Kaleb	Veit	D.O.		Tulsa	OK	360	\$ 109,804.26	\$ 85,039.15	\$ 207,407.41	\$236
1235183567	Jeffrey	Galles	DO	Internal	Tulsa	OK	358	\$ 83,856.68	\$ 62,812.65	\$ 204,890.00	\$175
1649653833	Jimmy	Bui	D.O.	Internal	Oklahoma City	OK	358	\$ 116,077.57	\$ 91,351.59	\$ 355,011.00	\$255
		Detrich	DO	Internal	Oklahoma City	OK	357	\$ 112,360.82	\$ 88,346.43	\$ 178,819.00	\$247
1184895443	Riccardo	Gigante	DO	Internal	Tulsa	OK	353	\$ 112,162.43	\$ 89,501.21	\$ 167,579.00	\$254
1366709354	Lindsay	Cunningham	D.O.	Internal	Tulsa	OK	350	\$1,012,095.66	\$ 796,877.41	\$2,255,555.00	\$2,277
1588636013	Randall	Raine	D.O.	Internal	Tulsa	OK	339	\$ 129,165.70	\$ 94,580.43	\$ 307,159.00	\$279
1477811321	Syed	Ahmed	D.O.	Internal	Tulsa	OK	336	\$ 119,338.92	\$ 94,729.86	\$ 620,715.00	\$282
1497949051	Ashley	Muckala	DO	Internal	Norman	OK	312	\$ 85,787.32	\$ 60,866.94	\$ 193,883.50	\$195
1528446804	Teresa	Hardesty	D.O.	Internal	Glenpool	OK	311	\$ 90,851.81	\$ 63,208.22	\$ 176,861.00	\$203
1982680757	Jonelle	Dutton-Gaddis	D.O.	Internal	Tulsa	OK	311	\$ 132,526.07	\$ 98,503.73	\$ 260,526.00	\$317
1730105594	Thomas	Schneider	D.O.	Internal	Muskogee	OK	309	\$ 89,450.89	\$ 71,347.15	\$ 241,671.38	\$231
1518011493	Dawn	Hensley	D.O.	Internal	Tulsa	OK	298	\$ 61,854.88	\$ 46,552.09	\$ 131,592.00	\$156
		Thomason	D.O.	Internal	Hinton	OK	295	\$ 220,122.26	\$ 164,467.79	\$ 516,754.05	\$558
1912228149	Sarah	Andrews	D.O.	Internal	Tulsa	OK	290	\$ 89,394.14	\$ 66,295.82	\$ 257,506.00	\$229
1407826860	Frances	Haas	DO	Internal	Tulsa	OK	287	\$ 73,429.54	\$ 51,422.43	\$ 171,372.00	\$179

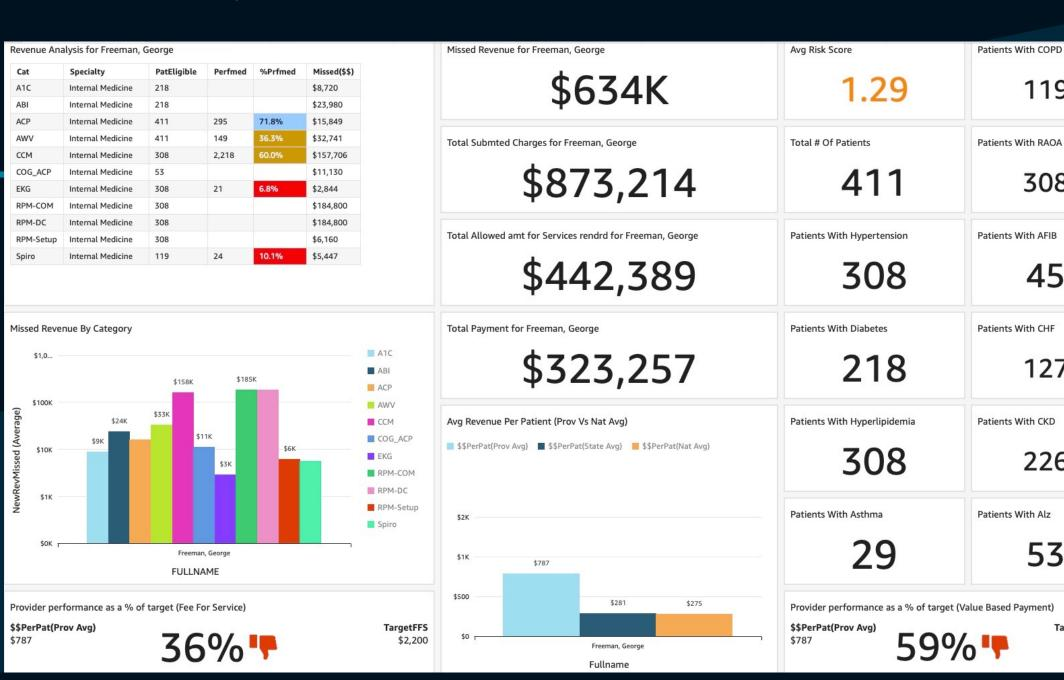
INTERNAL MEDICINE OSTEOPATHICS IN OK

NPI	FIRST	LAST	CRED	SPEC	CITY	ST	TOTAL PART B		PART B	PART B	BILLED TO	AVG ANNUAL PER PART B
•	~	₩	₽ ₹	-	₩	+ ₹	PTS 💌	P	ALLOWED _	PAYMENTS	PART B	PATIENT -
1548605199	Micah	Derby	D.O.	Internal	Tulsa	ОК	446	\$	112,263.12	\$ 82,390.37	\$ 210,567.49	\$185
1750311536	Russell	Moneypenny	DO	Internal	Owasso	OK	446	\$	85,599.63	\$ 55,207.34	\$ 211,977.00	\$124
1346469368	Harold	Wood	DO	Internal	Shawnee	OK	428	\$	101,109.68	\$ 66,109.05	\$ 236,032.35	\$154
1518969252	Steve	Sanders	D.O.	Internal	Tulsa	OK	425	\$	115,446.48	\$ 80,242.73	\$ 252,218.00	\$189
1720013311	Gordon	Jones	DO	Internal	Tulsa	OK	423	\$	60,292.16	\$ 39,313.67	\$ 142,928.00	\$93
1861753287	Matthew	Austin	DO	Internal	Oklahoma City	OK	422	\$	219,385.59	\$ 168,879.21	\$ 378,398.25	\$400
1639103930	Paul	Morrison	DO	Internal	Henryetta	OK	415	\$	87,015.86	\$ 52,936.10	\$ 200,221.00	\$128
1417957259	George	Freeman	D.O.	Internal	Idabel	OK	411	\$	442,388.69	\$ 323,257.24	\$ 873,214.26	\$787
1396106837	Jaron	Marriott	DO	Internal	Oklahoma City	OK	409	\$	129,681.88	\$ 103,257.41	\$ 414,124.00	\$252
1942464029	Jordan	Brown	DO	Internal	Tulsa	OK	408	\$	115,233.35	\$ 85,957.94	\$ 239,109.84	\$211
1457732109	Maria Sandra	Escandor	D.O.	Internal	Ada	OK	395	\$	107,954.35	\$ 84,147.42	\$ 175,006.00	\$213
1518379973	Ingy	Hanna	DO	Internal	Tulsa	OK	392	\$	115,746.36	\$ 91,526.56	\$ 254,897.00	\$233
1447432950	Randall	Wetz	D.O.	Internal	Tulsa	OK	389	\$	127,841.87	\$ 100,985.98	\$ 376,361.00	\$260
1558668640	Christopher	Crocker	D.O.	Internal	Tulsa	OK	384	\$	72,508.17	\$ 57,630.66	\$ 110,985.00	\$150
1902860406	Jennifer	Ferrell	DO	Internal	Stillwater	OK	382	\$	160,126.54	\$ 127,793.21	\$ 463,043.00	\$335
1518224724	Gary	Sims	DO	Internal	Tulsa	OK	378	\$	98,098.55	\$ 77,417.34	\$ 318,858.00	\$205
1568461317	Kristopher	Lepere	D.O.	Internal	Oklahoma City	OK	373	\$	88,019.41	\$ 67,625.43	\$ 164,027.00	\$181
1265851984	William	Woods	D.O.	Internal	Tulsa	OK	371	\$	115,624.53	\$ 88,008.52	\$ 276,498.72	\$237
1831174507	Steven	Baker	D.O.	Internal	Oklahoma City	OK	368	\$	92,227.51	\$ 72,277.09	\$ 147,428.00	\$196
1922328772	Jason	Macias	D.O.	Internal	Claremore	OK	366	\$	192,274.60	\$ 134,880.82	\$ 495,931.00	\$369
1003178443	Kaleb	Veit	D.O.	Internal	Tulsa	OK	360	\$	109,804.26	\$ 85,039.15	\$ 207,407.41	\$236
1235183567	Jeffrey	Galles	DO	Internal	Tulsa	OK	358	\$	83,856.68	\$ 62,812.65	\$ 204,890.00	\$175
1649653833	Jimmy	Bui	D.O.	Internal	Oklahoma City	OK	358	\$	116,077.57	\$ 91,351.59	\$ 355,011.00	\$255
1992149389	Jane	Detrich	DO	Internal	Oklahoma City	OK	357	\$	112,360.82	\$ 88,346.43	\$ 178,819.00	\$247
1184895443	Riccardo	Gigante	DO	Internal	Tulsa	OK	353	\$	112,162.43	\$ 89,501.21	\$ 167,579.00	\$254
1366709354	Lindsay	Cunningham	D.O.	Internal	Tulsa	OK	350	\$1,	,012,095.66	\$ 796,877.41	\$2,255,555.00	\$2,277
1588636013	Randall	Raine	D.O.	Internal	Tulsa	OK	339	\$	129,165.70	\$ 94,580.43	\$ 307,159.00	\$279
1477811321	Syed	Ahmed	D.O.	Internal	Tulsa	OK	336	\$	119,338.92	\$ 94,729.86	\$ 620,715.00	\$282
1497949051	Ashley	Muckala	DO	Internal	Norman	OK	312	\$	85,787.32	\$ 60,866.94	\$ 193,883.50	\$195
1528446804	Teresa	Hardesty	D.O.	Internal	Glenpool	OK	311	\$	90,851.81	\$ 63,208.22	\$ 176,861.00	\$203
1982680757	Jonelle	Dutton-Gaddis	D.O.	Internal	Tulsa	OK	311	\$	132,526.07	\$ 98,503.73	\$ 260,526.00	\$317
1730105594	Thomas	Schneider	D.O.	Internal	Muskogee	OK	309	\$	89,450.89	\$ 71,347.15	\$ 241,671.38	\$231
1518011493	Dawn	Hensley	D.O.	Internal	Tulsa	OK	298	\$	61,854.88	\$ 46,552.09	\$ 131,592.00	\$156
1639460603	Trey	Thomason	D.O.	Internal	Hinton	OK	295	\$	220,122.26	\$ 164,467.79	\$ 516,754.05	\$558
1912228149	Sarah	Andrews	D.O.	Internal	Tulsa	OK	290	\$	89,394.14	\$ 66,295.82	\$ 257,506.00	\$229
1407826860	Frances	Haas	DO	Internal	Tulsa	OK	287	\$	73,429.54	\$ 51,422.43	\$ 171,372.00	\$179



Rheumatology

GEORGE FREEMAN, D.O. - INTERNAL MEDICINE



TargetForPCP

\$1,336

GEORGE FREEMAN, D.O. – INTERNAL MEDICINE

Provider	NPI	Specialty	СРТ	Desc	category	Services	Patients	Paid(Avg)	Allwd(Avg)	Charge(Avg)	TotalPaid(\$\$)
Freeman, George	1417957259	Internal Medicine	69210	Removal of impact ear wax, one ear		31	29	\$36	\$46	\$93	\$1,129
Freeman, George	1417957259	Internal Medicine	81002	Urinalysis, manual test	PathAndL	64	43	\$3	\$3	\$15	\$218
Freeman, George	1417957259	Internal Medicine	90756	Vaccine for influenza for injection into muscle	Medicine	90	90	\$26	\$26	\$40	\$2,295
Freeman, George	1417957259	Internal Medicine	93000	Routine EKG using at least 12 leads including interpretation and report	EKG	21	20	\$11	\$16	\$50	\$236
Freeman, George	1417957259	Internal Medicine	94060	$\label{thm:measurement} \mbox{Measurement and graphic recording of the amount and speed of breathed air, before and following}$	Spiro	24	24	\$41	\$55	\$112	\$979
Freeman, George	1417957259	Internal Medicine	96372	Injection beneath the skin or into muscle for therapy, diagnosis, or prevention	Medicine	156	48	\$11	\$16	\$41	\$1,698
Freeman, George	1417957259	Internal Medicine	99205	New patient office or other outpatient visit, typically 60 minutes	E&M	14	14	\$145	\$200	\$350	\$2,037
Freeman, George	1417957259	Internal Medicine	99211	Established patient office or other outpatient visit, typically 5 minutes	E&M	19	16	\$15	\$21	\$39	\$290
Freeman, George	1417957259	Internal Medicine	99212	Established patient office or other outpatient visit, typically 10 minutes	E&M	11	11	\$31	\$43	\$75	\$342
Freeman, George	1417957259	Internal Medicine	99213	Established patient office or other outpatient visit, typically 15 minutes	E&M	1,165	360	\$54	\$71	\$123	\$63,037
Freeman, George	1417957259	Internal Medicine	99214	Established patient office or other outpatient, visit typically 25 minutes	E&M	1,323	364	\$69	\$104	\$185	\$91,453
Freeman, George	1417957259	Internal Medicine	99308	Subsequent nursing facility visit, typically 15 minutes per day	E&M	45	13	\$47	\$67	\$120	\$2,097
Freeman, George	1417957259	Internal Medicine	99309	Subsequent nursing facility visit, typically 25 minutes per day	E&M	50	17	\$57	\$89	\$160	\$2,868
Freeman, George	1417957259	Internal Medicine	99490	Chronic care management services at least 20 minutes per calendar month	CCM	2,218	366	\$29	\$40	\$121	\$64,054
Freeman, George	1417957259	Internal Medicine	99497	Advance care planning by the physician or other qualified health care professional	ACP	295	232	\$58	\$83	\$125	\$17,031
Freeman, George	1417957259	Internal Medicine	G0008	Administration of influenza virus vaccine	VacAndA	89	89	\$15	\$15	\$40	\$1,360
Freeman, George	1417957259	Internal Medicine	G0179	Physician re-certification for medicare-covered home health services under a home health plan of care	HH_ReCert	226	61	\$30	\$39	\$90	\$6,710
Freeman, George	1417957259	Internal Medicine	G0180	Physician certification for medicare-covered home health services under a home health plan of care	HH_cert	54	49	\$39	\$51	\$111	\$2,107
Freeman, George	1417957259	Internal Medicine	G0181	Physician supervision of a patient receiving medicare-covered services provided by a participating home	Other	538	78	\$80	\$105	\$150	\$43,303
Freeman, George	1417957259	Internal Medicine	G0439	Annual wellness visit, includes a personalized prevention plan of service (pps), subsequent visit	AWV	149	149	\$111	\$111	\$160	\$16,579
Freeman, George	1417957259	Internal Medicine	J3301	Injection, triamcinolone acetonide, not otherwise specified, 10 mg	Drugs	44	27	\$1	\$1	\$9	\$43
Freeman, George	1417957259	Internal Medicine	J3420	Injection, vitamin b-12 cyanocobalamin, up to 1000 mcg	Drugs	99	17	\$0	\$0	\$0	\$4

Usage of Evaluation And Management vs National Avg

Nat Avg - New (Outpatient)

CPT	SPECIALTY	NatAvg
99201	Internal	0.1%
99202	Internal	3.1%
99203	Internal	26.3%
99204	Internal	55.7%
99205	Internal	14.7%

NPI Vs Nat Avg

NPI	SPECIALTY	HCP	Services	NPI Avg	NatAvg	Variance
1417957259	Internal Medicine	99205	14	100.0%	14.7%	578.0%
1417957259	Internal Medicine	99211	19	0.8%	1.5%	-49.3%
1417957259	Internal Medicine	99212	11	0.4%	1.8%	-75.4%
1417957259	Internal Medicine	99213	1,165	46.3%	36.2%	27.7%
1417957259	Internal Medicine	99214	1,323	52.5%	55.9%	-5.9%
1417957259	Internal Medicine	99308	45	47.4%	46.3%	2.4%
1417957259	Internal Medicine	99309	50	52.6%	39.5%	33.1%

Nat Avg Est (Outpatient)

CPT	SPECIALTY	NatAvg
99211	Internal Medicine	1.5%
99212	Internal Medicine	1.8%
99213	Internal Medicine	36.2%
99214	Internal Medicine	55.9%
99215	Internal Medicine	4.7%

THEY FAIL TO MANAGE FOR LACK OF MEASURING

We have this on every provider that treated Part B Patients in 2019

When we perform an analysis of a practice – they are always surprised at how much they are missing.

YES – WE CAN ALMOST ALWAYS HELP ANY FP OR INTERNAL MEDICINE CLINIC INCREASE THEIR INCOME BY \$160,000 TO \$400,000 A YEAR

REACH OUT TO US IF YOU WANT A REPORT LIKE THIS ON YOUR OWN DOCTOR OR NPP

You can subscribe to Esimplify and get reports like this if you wish

https://esimplifysolutions.com/

Pradeep Kalmat 734 272-4520

MYTH

"You may never bill anyone less than the Medicare allowed amount!"



There is no law or regulation that says that. Medicare does state that you may not ROUTINELY and SUBSTANTIALLY charge other payers (insurance companies) less than Medicare. This does not apply to cash pay patients!

MYTH

"You can routinely waive coinsurance, deductible or copay when you wish"

The contracts and agreements you have with Medicare and third-party insurance companies include stipulations that you cannot routinely waive the patient's portion. Doing so is a violation of those contracts and you can be sued in commercial cases or prosecuted (in government payer cases) for routinely waiving the patient's portion.



MYTH

"You will get in trouble if you ever write off the patient portion"

As long as you are making an honest and reasonable (documented) attempt to collect, no third-party payer is going to object to you writing it off when your attempts have been unsuccessful. In fact, if the patient is destitute, have them complete a hardship charity application and if they are within 200% of poverty level – adjust it off and no one cares.



MYTH

"You are required by law to charge the same fee to everyone"



No federal law exists that we know of that says that. Texas & New York are the only states that says you cannot bill different fees to different third-party payers. This is why we always recommend you charge 2 times Medicare's Fee Schedule to everyone and then write off the amount above contractual agreement. It's only numbers on paper.... or a computer screen.

THEY REACT SLOWLY TO CHANGES IN THE INDUSTRY

CHANGE IS NECESSARY

Some offices are fighting the adoption of E-M-R



Without EMR, you cannot bill out for chronic care management or maximize your MIPS/MACRA scores



THEY REACT SLOWLY TO CHANGES IN THE INDUSTRY

NATIONALLY

CHANGE IS NECESSARY

Only 12% of Medicare patients received an AWV in 2019



14% of FPs billed for G0438 42% of FPs billed for G0439 4% billed for CCM

10% of IMs billed for G0438 31% of IMs billed for G0439 4% billed for CCM

THEY REACT SLOWLY TO CHANGES IN THE INDUSTRY

CHANGE IS NECESSARY

MOST do not know you can do an AWV at same time as a sick visit.



Medicare has been paying for AWVs since 2011. It does NOT need to take the medical provider 40 minutes. In fact, 95% of it can be done by others and the provider takes 4 to 5 minutes.

MANY REACT SLOWLY TO CHANGES IN THE INDUSTRY

CHANGE IS NECESSARY

WHAT ABOUT YOUR OWN DOCTORS IN OK?



OK OSTEOPATHIC DOCTORS 271 FP, GP & IM DOCS

- 125 Billed for an AWV in 2019
 - 17 Billed for ACP in 2019
 - 11 Billed for CCM in 2019
 - 0 billed for RPM in 2019
- 0 billed for Cog Assess Planning 2019

Average Income from Part B to these doctors in 2019 was \$224 p/year p/pt

						U		Δ.	NNUAL Ś	TOTAL DART D	2019 PART B											
Rndrng_NPI	FIRST	MI	LAST	CRD	SPEC	CITY	ST		NNUAL \$ R PART B	PTS	PAYMENT							A D		AVG		
					·	ss 2			PT	_		Rndrng_NPI	FIRST	MI	LAST	CRD	SPEC	D CITY	ST	ANNUAL \$ PER PART B		2019 PART B PAYMENT
▼	▼	▼	▼	▼	▼1	▼	▼		▼	_	▼					_		SS .	_	PT _		
1649217191	John	P	Agent	DO	Int Med	Sallisaw	OK	\$	200.05	1083	\$216,651	▼	7	▼ ▼	▼	-	▼	₹ ▼	▼	1		▼
1033592548	Goldameir		Akingbola	DO	FP	Sapulpa	OK	\$	144.67	346	\$50,057	1427081520	Jeffrey	Е	Chasteen	DO	FP	^{Sui} Tulsa	ОК	\$ 244.10	202	\$49,320
1962470609	Jenny	J	Alexopulos	DO	FP	Tulsa	OK	\$	209.28	165	\$34,531	1386634905	Bennie	F	Cheek	DO		Sui Muldrow	ОК	\$ 250.80	287	\$71,979
1548360779	Erin	K	Allen	DO	FP	Yukon	ОК	\$	267.34	239	\$63,893	1982920708	Best		Chen	DO	FP	Enid	ОК	\$ 266.14	396	\$105,393
1396737888	Melinda	R	Allen	DO	Int Med	Ponca City	OK	\$	274.69	856	\$235,137	1932293974	Shirley		Chesnut	DO	FP	Miami	ОК	\$ 80.53	99	\$7,972
1023058757	Bradley	T	Anderson	DO	FP	Coweta	OK	\$	132.89	409	\$54,351	1508959685	William	Н	Chesser	DO	FP	Konawa	ОК	\$ 58.7	229	\$13,459
1235130709	William	R	Anderson	DO	FP	Gore	OK	\$	260.62	908	\$236,645	1053391672	John	J	Chiaffitelli	DO	Int Med	Oklahoma City	ОК	\$ 366.73	626	\$229,562
1861753287	Matthew	В	Austin	DO	Int Med	Oklahoma City	OK	\$	400.19	422	\$168,879	1679996706	Sheri	C	hristian-Armstro	DO	Int Med	Tahlequah	ОК	\$ 108.13	21	\$2,270
1124096573	Damon	L	Baker	DO	Int Med	Tulsa	ОК	\$	223.20	589	\$131,465	1790065399	Gina		Clark	DO	FP	Stigler	ОК	\$ 34.80	581	\$20,219
1619956943	Curtis	Е	Ball	DO	FP	Oklahoma City	ОК	\$	179.04	467	\$83,610	1801864178	Laurie	С	Clark	DO	FP	Tulsa	ОК	\$ 120.83	27	\$3,262
1265677819	Kristen	Α	Battles	DO	FP	Broken Arrow	ОК	\$	493.01	176	\$86,770	1821433681	Casey	L	Cochran	DO	FP	Guthrie	ОК	\$ 205.23	281	\$57,664
1568485589	Paul	E	Battles	DO	FP	Pryor	ОК	\$	133.60	185	\$24,716	1801188248	Madison	L	Collins	DO	Int Med	Ste Tulsa	ОК	\$ 197.1	532	\$104,885
1578670402	Frank	W	Bell	DO	FP	Tulsa	ОК	\$	242.92	169	\$41,053	1821253410	Katherine	D	Cook	DO	Int Med	Tulsa	ОК	\$ 247.42	611	\$151,173
1215918792	Jay	С	Belt	DO	FP	Anadarko	ОК	\$	262.89	581	\$152,740	1255345294	Donald	L	Cooper	DO	FP	^{Sui} Bristow	ОК	\$ 256.7	327	\$83,957
1174984421	Aaron	L	Bennett	DO	FP	Tulsa	ОК	\$	141.21	188	\$26,548	1013911908	Mark	W	Cotton	DO	FP	Lawton	ОК	\$ 255.50	378	\$96,603
1144239229	Jennifer	L	Berends	DO	FP	Shattuck	ОК	\$	857.57	355	\$304,436	1093121675	Sarah	Е	Cox	DO	FP	Moore	ОК	\$ 327.63	184	\$60,285
1184614919	Brian	K	Berryman	DO	FP	Tulsa	ОК	\$	169.22	235	\$39,767	1366510802	Chesca	N	Craig Goodell	DO	FP	Oklahoma City	ОК	\$ 207.90		\$16,632
1073566659	Kash	K	Biddle	DO	FP S	Broken Arrow	ОК	\$	148.77	446	\$66,352	1265426241	Manuel	0	Crespo	DO	FP	Oklahoma City	ОК	\$ 267.50	108	\$28,890
1023546413	Charles	W	Bingham	DO	FP	Tahlequah	ОК	\$	73.10	41	\$2,997	1366570145	Martin	J	Davis	DO	Gen Pract	Tulsa	ОК	\$ 184.29		\$32,251
1477639920	Victoria	W	Bjornson	DO	FP	Tulsa	ОК	\$	50.99	238	\$12,136	1497989248	Erica	D	Dearman	DO	FP	Purcell	ОК	\$ 145.9		\$54,149
1710040894	Dennis	S	Blackstad	DO	FP	Sapulpa	ОК	\$	360.16	259	\$93,281	1609899624	Deborah	J	Dejarnett	DO	Int Med	^{Bai} Owasso	ОК	\$ 69.49		\$1,181
1538364245	Theron	J	Bliss	DO	FP	Jenks	ОК	\$	232.53	469	\$109,054	1235181579	Laure	G	Demattia	DO	FP	Norman	ОК	\$ 114.89		\$21,944
1205807773	Barney	Е	Blue	DO	FP S	Oklahoma City	ОК	\$	372.77	161	\$60,016	1487797718	Brent	J	Denley	DO	FP	Altus	OK	\$ 154.13		\$36,679
1629518295	Jacob		Borgsmiller	DO	FP	Shawnee	ОК	\$	103.35	111	\$11,472	1508976051	Gregory	J	Dennis	DO	FP	Yukon	OK	\$ 164.12		\$54,979
1063801660	John	С	Bowen	DO	FP	Tulsa	ОК	\$	83.63	834	\$69,751	1083724546	Lydia	J	Dennis	DO	FP	Yukon	ОК	\$ 85.60		\$5,739
1790747350	Robert	J	Breckenridge	DO	Int Med	Enid	ОК	\$	317.79	169	\$53,706	1992149389	Jane		Detrich	DO	Int Med	Oklahoma City	ОК	\$ 247.4		\$88,346
1215977814	Donald	Т	Brock	DO	FP	Anadarko	ОК	\$	175.47	181	\$31,760	1588652929	Gregory	P	Disalvatore	DO	FP	Owasso	ОК	\$ 222.00		\$139,417
1437131695	Richard	D	Brock	DO	FP	Norman	ОК	\$	105.93	266	\$28,178	1114347069	Crystal	A	Dockery	DO	FP	Oklahoma City	OK	\$ 276.60		\$26,559
1114447984	Austin	Т	Brookover	DO	FP	Tahlequah	ОК	\$	82.95	174	\$14,433	1164457255	Matthew	S	Dowell	DO	FP	Edmond	OK	\$ 250.4		\$107,700
1053430512	Gregory	S	Brooks	DO	FP	Ochelata	ОК	\$	133.70	269	\$35,966	1770572281	Bill		Edwards	DO	FP	Oklahoma City	OK	\$ 93.54		\$33,579
1942464029	Jordan	E	Brown	DO	Int Med	Tulsa	ОК	\$	210.68	408	\$85,958	1427088160	Gregg	J	Eichman	DO		Sui Oklahoma City	OK	\$ 245.43		\$20,614
1710163266	Tony	L	Brown	DO	FP	Wagoner	ОК	\$	75.11	119	\$8,939	1073573911	Bobby	L	Elliott	DO	FP	Norman	OK	\$ 75.2		\$8,499
1134129356	Vincent	M	Bryan	DO	Int Med	Tulsa	ОК	\$	395.59	518	\$204,914	1265891212	Matthew		Else	DO	FP	Bixby	OK	\$ 260.50		\$11,725
1407116270	Garry	T	Bull	DO	FP	Hennessey	ОК	\$	379.28	14	\$5,310	1881875946	Ashley	N	Estep	DO	FP	Bartlesville	OK	\$ 398.4		\$131,078
1316925449	Jack	D	Butler	DO	Int Med	Oklahoma City	OK	\$	281.09	273	\$76,737	1942281688	Perry	W	Evans	DO	FP	Cleveland	OK	\$ 341.17		\$89,729
1184966335	Amanda	D	Carey	DO	FP	Tulsa	OK	\$	127.65	293	\$37,401	1043292493	Shelly	D	Faubion	DO	FP	Moore	OK	\$ 198.89		\$82,939
1659660215	Steffen	E	Carey	DO	FP	Tulsa	OK	\$	144.23	373	\$53,798	1629091640	John	-	Fell	DO	FP	Pryor	OK	\$ 148.75		\$20,676
1104055730	Nick	- 11	Carroll	DO	FP	Tulsa	OK	\$	86.04	71	\$6,109	1902860406	Jennifer	R	Ferrell	DO	Int Med	Stillwater	OK	\$ 334.54		\$127,793
1134160708	Peter		Carron	DO	FP	Oklahoma City	OK	\$	298.34	392	\$116,951	1356594998	Steven	J	Finley	DO	FP	Cushing	OK	\$ 339.22	274	\$92,946
		D						-														
1093793358	Brent	D	Chandler	DO	FP	Oklahoma City	OK	\$	92.98	105	\$9,763											

		,			A D			AVO		ADT D	2019 PART B	Rndrng_NPI	FIRST	MI	LAST	CRD		A D D CITY	ST	AN	AVG INUAL \$ R PART B	TOTAL PART B PTS	2019 PART B PAYMENT
Rndrng_NPI I	FIRST	MI	LAST	CRD	SPEC RE	CITY	ST	ANNU	RT B PT		PAYMENT	▼	▼	_	▼	▼	- T	2	•		PT ▼	▼	_
▼	V	V	V	v	▼ ▼ 2	▼	-	PT	~	-	▼	1235428921	John	С	Hervert	DO	Int Med	Tulsa	ОК	\$	330.80	285	\$94,279
1600220242	Tarash		Piels en	DO	ED.	Cuthuin	OK	ć 1.	40.77	7	¢11 F22	1861425878	Robert	В	Hightower	DO	Int Med	Cushing	ОК	\$	582.61	581	\$338,496
	Jacob	W	Fisher Flanary	DO DO	FP Int Med	Guthrie	OK OK		49.77 77 45.08 80		\$11,533 \$116,495	1891791406	Steven	D	Hinshaw	DO	FP	Waurika	ОК	\$	199.03	493	\$98,119
	Clayton Gerald	W	Flatt	DO	FP Rov	Henryetta Antlers			48.64 72		\$110,493	1104278852	Robin	L	Hoile	DO	FP	Durant	ОК	\$	165.51	621	\$102,780
	Eric	VV		DO	FP	Tulsa			04.92 23			1265626352	David	K	Hopkins	DO	FP	^{Sui} Edmond	ОК	\$	331.46	248	\$82,203
	Benjamin	В	Flegel Fore	DO	FP	Ardmore			88.57 29		\$117,142 \$26,128	1144228784	Ronald	R	Hopkins	DO	FP	Oklahoma City	ОК	\$	239.67	554	\$132,776
	James	Б	Forrestal	DO	FP	Ardmore			63.05 94		\$15,327	1447234885	Carole	С	Howard	DO	FP	Broken Arrow	ОК	\$	318.23	182	\$57,919
	Catherine	L	Gaffney	DO	Int Med Sui	Tulsa		-	80.52		\$39,172	1124189469	Bret	Α	Hubbard	DO	FP	Coweta	ок	\$	516.99	284	\$146,826
	Jeffrey	L	Gailles	DO	Int Med	Tulsa			75.45 35		\$62,813	1003844952	Frank	L	Hubbard	DO	FP	Cushing	ОК	\$	264.69	323	\$85,496
1000 0 2000 000 00	Yancy	J	Galutia	DO	FP	Owasso			96.44 27		\$53,433	1598921199	Amy	L	Hurlburt	DO	Int Med	Ste Henryetta	ОК	Ś	180.31	74	\$13,343
3 33 3 3 3 3	Carol	D	Gambrill	DO	FP Ste	Mcalester			07.83		\$51,127	1992763411	T	S	Ivan	DO	FP	Ada	ОК	Ś	352.20	533	\$187,725
	Clayton	A	Garrett	DO	FP	Tishomingo			64.24 20		\$33,012	1801992243	Darryl	W	Jackson	DO	FP	Prague	OK	Ś	891.02	268	\$238,795
	Kyle	M	George	DO	FP	Durant			49.75		\$2,396	1457606055	James	M	Jang	DO	FP	Edmond	ОК	\$	181.51	491	\$89,121
	Terry	R	Gerard	DO	FP	Durant			78.82 54		\$97,278	1619203064	Elliot	171	Janssen	DO	FP	Tulsa	ОК	\$	136.17	388	\$52,835
	Scott	A	Ghere	DO	FP	Tulsa			53.62		\$50,849	1821418773	Sarah		Janssen	DO	FP	Tulsa	OK	- ¢	181.30	66	\$11,966
	Jeffrey	L	Gibson	DO	FP	Nowata	ОК		25.08 41		\$135,884	1871937847		Δ		DO	FP	Sui Enid	OK	ç	348.22	440	\$11,900
	Kenneth	W	Gibson	DO	FP	Hulbert			26.24 13		\$3,463		Charles	A	Jantzen					\$		254	
100000 00000000 000 000	Renah	T	Gibson	DO	FP	Enid			44.16 30		\$103,249	1275568115	Beau	C	Jennings	DO	FP	Broken Arrow	OK	\$	184.79	231	\$46,937
	Michael	G	Gietzen	DO	FP	Pryor			39.77		\$11,741	1144392804	George	M	Jennings	DO	FP	Okmulgee	OK	\$	204.79	256	\$47,306
0.000 13 SOURCES & 200 SO	Riccardo		Gigante	DO	Int Med	Tulsa	ОК		53.54 35		\$89,501	1033545660	Laura	A	Jennings	DO	FP	Mcalester	OK	\$	134.56		\$34,447
1245525021	Jon	R	Gonzalez	DO	FP	Oklahoma City			54.47 37		\$2,015	1730522129	Charity	D	Johnson	DO	FP	Fort Gibson	OK	\$	260.41	566	\$147,392
1215992029	Ely	R		OO, MPH	Int Med Po	Madill			26.89 20		\$67,339	1538234554	Johnny	0	Johnson	DO	Int Med	Norman	OK	\$	309.33	131	\$40,523
	Adam	В	Greer	DO	FP	Tulsa			73.14 34		\$59,388	1720013311	Gordon	S	Jones	DO	Int Med	Tulsa	OK	\$	92.94	423	\$39,314
	Randy	J	Grellner	DO	FP	Cushing	ок		68.99 62		\$230,616	1295735355	Jeffrey	R	Jones	DO	FP	Enid	OK	\$	129.48	682	\$88,307
	Chelsey	D	Griffin	DO	FP	Tulsa	ок		00.00 11		\$35,100	1043431208	Marcella	P	Jones	DO	Gen Pract		OK	\$	55.07	26	\$1,432
	Gary	E	Griffin	DO	FP Sui	Oklahoma City	ок	\$ 24	47.90 45	5	\$112,794	1871630137	Ted		Kaspar	DO	FP	Ponca City	ОК	\$	250.14	520	\$130,075
	John	S	Grigsby	DO	FP Ste	Miami	ок	\$ 37	72.71 58	8	\$219,156	1043256019	Gregory	P	Kelley	DO	FP	Choctaw	ОК	\$	256.86	304	\$78,086
1578917217	Brett	T	Grobman	DO	FP	Altus	ОК	\$ 9	94.43 46	5	\$4,344	1255318234	Stephen	С	Khoury	DO	FP	Durant	ОК	\$	220.54	250	\$55,135
1649347501	Joel	S	Grubbs	DO	FP	Edmond	ОК	\$ 22	22.58 25	5	\$56,759	1679544092	Laura	L	Kilkenny	DO	FP	Oklahoma City	ОК	\$	263.20	169	\$44,481
1922469436 R	Rebecca	M	Gupton	DO	Int Med	Oklahoma City	ОК	\$ 16	60.54 19	8	\$31,788	1821407644	William	J	Kinderknecht	DO	FP	^{Sui} Mcalester	ОК	\$	103.45	198	\$20,484
1407826860 F	Frances	F	Haas	DO	Int Med Sui	Tulsa	ОК	\$ 17	79.17 28	37	\$51,422	1033180484	Edwin	K	King	DO	FP	^{Sui} Oklahoma City	ОК	\$	506.60	260	\$131,717
1285899872 S	Shanna	E	Hampton	DO	Int Med #11	Tulsa	ОК	\$ 9	96.71 47	7	\$4,545	1104826569	Stacey	D	Knapp	DO	FP	Oklahoma City	ОК	\$	140.30	173	\$24,272
1902196728 V	Warren	С	Hancock	DO	FP	Bartlesville	ОК	\$ 21	17.47 86	57	\$188,550	1144229469	Scott	M	Koch	DO	FP	Tulsa	ОК	\$	246.64	246	\$60,674
1548614282 M	Matthew		Haney	DO	FP	Tulsa	ОК	\$ 12	26.13 15	0	\$18,919	1003133463	Julia	M	Kwon	DO	Int Med	Tulsa	ОК	\$	243.98	132	\$32,205
1518379973	Ingy		Hanna	DO	Int Med	Tulsa	ОК	\$ 23	33.49 39	2	\$91,527	1205815537	Kayla		Lakin-Southern	DO	FP	Tulsa	ОК	\$	99.72	412	\$41,083
1801090717 N	Megan	M	Hanner	DO	FP	Oklahoma City	ОК	\$ 21	15.95 21	.0	\$45,350	1619068715	Gary	W	Lambert	DO	FP	Muskogee	ОК	\$	352.26	821	\$289,208
1679679062	Glenn	D	Haraway	DO	Int Med	Tulsa	ОК	\$ 1,01	11.34 23	4	\$236,653	1275976136	Michael	С	Ledbetter	DO	FP	Tulsa	ОК	\$	165.69	482	\$79,863
1235461583 N	Monica	E	Harden	DO	FP	Duncan	ОК	\$ 25	51.75 73	3	\$18,377	1295911287	Brian	S	Lee	DO	FP	Durant	ОК	\$	295.42	314	\$92,761
1053393827 J	Jayson	D	Henry	DO	FP Sui	Norman	ОК	\$ 19	95.83 28	19	\$56,595	1023378924	Luke	R	Leming	DO	FP	Grove	ОК		211.32	1039	\$219,562

Rndrng_NPI	FIRST	мі	LAST	CRD	SPEC	A D CITY	ST	PEF	R PART B	TOTAL PART B PTS	PAYMENT	Rndrng_NPI	FIRST	MI	LAST	CRD	SPEC	A D D CITY SS	ST	AVG ANNUA PER PAI	AL\$	TOTAL PART B PTS	PAYMENT
▼	▼	~	▼	▼	- ▼	▼	~		_	▼	▼	▼	▼		▼	_	▼ 1	▼	▼		▼	▼	▼
1588748339	Brian	Н	Lewis	DO	FP	Jenks	ОК	\$	213.24	969	\$206,630	1164403986	Lana	D	Myers	DO	FP	Tulsa	ОК	\$ 10	05.13	162	\$17,032
1942218789	Regina	M	Lewis	DO	FP	Tulsa	ОК	\$	187.57	217	\$40,703	1467893941	Erin	N	Nguyen	DO	FP	Oklahoma City	ОК	\$ 26	63.43	302	\$79,555
1891211249	Gib	K	Linzman	DO	Int Med	Tahlequah	ОК	\$	104.71	29	\$3,037	1487625505	Daniel	L	Nicoll	DO	FP	^{Sui} Grove	ОК	\$ 9	94.51	326	\$30,810
1295727071	Sharon	K	Little	DO	FP	Glenpool	ОК	\$	197.40	205	\$40,467	1255353611	Patrick	J	O'neill	DO	FP	Ada	OK	\$ 73	36.93	317	\$233,607
1881687200	Patrick	G	Livingston	DO	FP ⁵	Norman Norman	ОК	\$	246.65	754	\$185,971	1033138284	Helen	D	Oconnor	DO	FP	Oklahoma City	ОК	\$ 17	73.52	491	\$85,201
1295742039	Patrick	P	Lo	DO	FP	Ok City	ОК	\$	224.05	512	\$114,711	1255322699	Victoria	E	Pardue	DO	FP	Hugo	ОК	\$ 30	06.84	672	\$206,197
1326087800	David	M	Lovelace	DO	FP	Durant	ОК	\$	52.52	46	\$2,416	1053348821	Denny	R	Parton	DO	FP	Prague	ОК	\$ 11	10.78	126	\$13,959
1912384066	Amanda		Lucashu	DO	FP	Tulsa	OK	\$	213.53	242	\$51,673	1801890454	Jerry	D	Patton	DO	FP	Collinsville	OK	\$ 41	15.67	61	\$25,356
1265475735	Teresa	J	Lynn	DO	FP	Sulphur	OK	\$	470.55	206	\$96,934	1174903389	Kassandra	L	Payne	DO	FP	Poteau	OK	\$ 7	79.84	25	\$1,996
1447231311	James	R	Madison	DO	Int Med	Tahlequah	ОК	\$	196.27	263	\$51,619	1356314603	Ryan	Α	Pitts	DO	FP	Poteau	ОК	\$ 16	61.31	261	\$42,102
1396718326	Judy	L	Magnusson	DO	FP	Oklahoma City	OK	\$	426.31	294	\$125,336	1174966048	Ashley	W	Pojezny	DO	FP	Tulsa	ОК	\$ 8	85.29	274	\$23,370
1467430561	Chris	E	Manschreck	DO	FP S	Mcalester	ОК	\$	184.11	610	\$112,304	1093795510	Clell	W	Pond	DO	FP	Tulsa	ОК	\$ 6	65.47	137	\$8,969
1396106837	Jaron		Marriott	DO	Int Med	Oklahoma City	ОК	\$	252.46	409	\$103,257	1972546067	Melinda		Powers	DO	FP	Altus	ОК	\$ 26	61.32	25	\$6,533
1760484547	Royce	G	Martens	DO	FP	Madill	ОК	\$	459.11	186	\$85,394	1417298837	Marinn		Rank	DO	FP	Tulsa	ОК	\$ 14	42.22	100	\$14,222
1780765719	Derek	M	Matheson	DO	Int Med	lo: Bartlesville	ОК	\$	158.30	701	\$110,967	1346627395	Jeremy		Ransdell	DO	FP	Jenks	ОК	\$ 15	56.79	158	\$24,773
1487726493	Susan	V	Mathew	DO	FP	Oklahoma City	ОК	\$	242.33	296	\$71,730	1336383322	Rachel	В	Ray	DO	FP	Tulsa	ОК	\$ 10	08.68	335	\$36,409
1518980531	Colm	P	Mccauley	DO	FP	Cushing	ОК	\$	311.25	288	\$89,640	1376526889	Leslie	J	Rebtoy	DO	FP	Stilwell	ОК	\$ 6	65.21	259	\$16,890
1053365668	Dennis	J	Mcclary	DO	Int Med	Tulsa	ОК	\$	37.72	14	\$528	1992739932	Jason	D	Remington	DO	FP	Sui Bristow	ОК	\$ 21	16.36	241	\$52,142
1225256282	Brendon	D	Mccollom	DO	FP	Oklahoma City	ОК	\$	299.73	273	\$81,827	1417021353	John	F	Rice	DO	FP	Checotah	ОК	\$ 35	59.67	965	\$347,085
1063890242	Kacey		Mcconnell	DO	Int Med	Tulsa	ОК	\$	241.30	122	\$29,438	1588656292	Wendell	L	Richards	DO	FP	Chandler	ОК	\$ 30	09.76	514	\$159,219
1407879661	Thomas	W	Mcculloh	DO	FP	Ardmore	ОК	\$	228.88	1458	\$333,702	1144646985	Ross		Riddle	DO	FP	Hobart	ОК		34.99	285	\$66,972
1831610930	James	N	Mckeehen	DO	FP	Durant	ОК	\$	124.10	102	\$12,658	1871516898	David	R	Ring	DO	FP	Pryor	ОК	\$ 21	16.44	106	\$22,942
1013397991	Chelsea	R	Mcvev	DO	FP	Mustang	ОК	Ś	146.44	167	\$24,455	1932629268	Chelsea	M	Rommel	DO	FP	Norman	ОК	\$ 10	01.19	18	\$1,821
1982670816	Trenton	L	Mefford	DO	FP	Frederick	OK	\$	124.49	650	\$80,918	1588969711	Clayton	Н	Royder	DO	FP	Sui Oklahoma City	OK	- 1	84.18	130	\$192,944
1912170515	Stephanie	_	Meissen	DO	FP	Tulsa	ОК	\$	92.66	952	\$88,211	1396790143	Larry	L	Ruffin	DO	FP	Midwest City	ОК	-	53.90	228	\$35,088
1598971277	Caroline	E e	rritt-Schiermey	DO	Int Med	Edmond	OK	\$	141.99	281	\$39,898	1558309278	Monica		Saenz	DO	Int Med	I Ste Tulsa	OK		58.43	635	\$100,600
1568703700	Blake		Middleton	DO	FP	Oklahoma City	ОК	\$	145.50	690	\$100,397	1497724215	Barclay	J	Sappington	DO	FP	^{Sui} Tulsa	ОК	\$ 15	50.17	105	\$15,768
1174889448	Jason	K	Miles	DO		Ste Claremore	OK	\$	273.08	291	\$79,465	1467554824	Karen	L	Schafer	DO	FP	Lawton	ОК	- 1	90.88	39	\$3,544
1316960339	Marv	K	Mills	DO	FP	Broken Arrow	ОК	\$	223.16	136	\$30,350	1780650606	Ryan	W	Schafer	DO	FP	Ardmore	ОК		85.58	607	\$294,744
1629427430	Jalal	S	Moharreri	DO	Int Med	Lawton	OK	\$	164.58	148	\$24,358	1801895024	Joseph	R	Schlecht	DO	FP	Jenks	OK		74.20	245	\$42,679
1750311536	Russell	D	Moneypenny	DO		Gui Owasso	OK	Ś	123.78	446	\$55,207	1487740643	Sabrina	L	Schrader	DO	FP	Sui Oklahoma City	ОК		82.13	290	\$23,817
1912252172	Robert	A	Moody	DO	FP	Durant	OK	Ś	144.05	337	\$48,545	1750496659	Jennifer	C	Scoufos	DO	FP	Sallisaw	OK		92.17	278	\$25,623
1104072818	Patrice	E	Mooney	DO	FP	Lawton	OK	Ś	94.44	115	\$10,860	1104825231	Christopher	A	Shearer	DO	10.00	I ^{Sui} Enid	ОК		44.90	670	\$231,086
1851387930	Jack	L	Morgan	DO	Int Med	Bartlesville	OK	\$	138.52	226	\$31,306	1043205651	Garrick	L	Shreck	DO	FP	Stillwater	OK		80.68	219	\$61,469
1639103930	Paul	D	Morrison	DO	Int Med	Henryetta	OK	\$	127.56	415	\$52,936	1518224724	Gary	J	Sims	DO	100000	I Ste Tulsa	OK		04.81	378	\$77,417
1497949051	Ashley	N	Muckala	DO	Int Med	Norman	OK	\$	195.09	312	\$60,867	1518320928	Kevin		Smith	DO	Int Med		OK		47.34	189	\$27,847
1770003006	Halie	14		DO, MS	FP FP		OK	\$	97.86	25		1760742282	Kristina	L	Smith	DO	Int Med		OK		98.24	85	\$16,851
		T/				Cushing		-			\$2,446	1316357437		L		DO	+			- 1		743	
1043287147	Louis	E	Mulkey	DO	FP	Tulsa	OK	\$	50.40	174	\$8,770	131035/437	Ryan	L	Smith	טע	FP	Tulsa	OK	\$ 9	99.02	/43	\$73,571

Rndrng_NPI	FIRST	MI	LAST	CRD	SPEC	A D D RE SS 2	сіту	ST	AVG INUAL \$ R PART B PT	TOTAL PART B PTS	2019 PART B PAYMENT
▼	▼	▼	▼	▼	▼ T	▼.	▼	▼	▼		▼
1366437246	Corby	W	Smithton	DO	FP		Stillwater	ОК	\$ 283.44	285	\$80,779
1730350034	Mousumi		Som	DO	Int Med		Tulsa	ОК	\$ 247.97	582	\$144,318
1134640162	Laurel	Е	Stacy	DO	FP		Cushing	ОК	\$ 107.21	43	\$4,610
1396757951	Michael	R	Stafford	DO	FP		Ada	ОК	\$ 137.26	422	\$57,923
1871757476	Leslie	S	Staubus	DO	Int Med	Sch	Tulsa	ОК	\$ 132.76	127	\$16,861
1760453591	Susan	K	Steele	DO	FP		Tulsa	ОК	\$ 93.93	25	\$2,348
1629052311	Donald	L	Sutmiller	DO	Gen Pract		Hominy	ОК	\$ 10.48	56	\$587
1457511305	Laura	V	Swant	DO	Int Med		Oklahoma City	ОК	\$ 309.08	64	\$19,781
1336168236	William	T	Swearingen	DO	FP		Newcastle	ОК	\$ 348.55	490	\$170,787
1518902550	Yvan		Thomas	DO	FP	Sui	Tulsa	ОК	\$ 207.59	312	\$64,768
1255826889	Dustin	Α	Thompson	DO	FP		Durant	ОК	\$ 124.09	13	\$1,613
1033111547	Susanne	P	Thompson	DO	Int Med		Tulsa	ОК	\$ 311.58	225	\$70,105
1144627134	Ryan		Tischler	DO	FP		Tulsa	ОК	\$ 209.34	120	\$25,121
1285677203	John		Tran	DO	FP		Altus	ОК	\$ 226.66	85	\$19,266
1447299920	Stephen		Treadwell	DO	FP		Healdton	ОК	\$ 609.12	284	\$172,990
1427091388	Steven	P	Treat	DO	FP	Ste	Owasso	ОК	\$ 122.25	415	\$50,733
1417054537	Kevin	F	Tulipana	DO	Int Med	Car	Tulsa	ОК	\$ 734.93	172	\$126,408
1861879918	Chelsea		Vanderwall	DO	FP		Tulsa	ОК	\$ 177.86	272	\$48,377
1285606608	George	Α	Vascellaro	DO	FP		Shawnee	ОК	\$ 120.59	156	\$18,812
1174595599	Monte	D	Veal	DO	FP		Oklahoma City	ОК	\$ 318.20	33	\$10,501
1114294741	Krystal	M	Vonfeldt	DO	FP		Duncan	ОК	\$ 233.22	365	\$85,124
1942292271	Lewis	Α	Wallace	DO	Int Med		Ada	ОК	\$ 21.06	29	\$611
1902197049	Roy	P	Ward	DO	FP		Tulsa	ОК	\$ 111.73	389	\$43,462
1053377937	Steven	K	Watkins	DO	FP	Sui	Ardmore	ОК	\$ 305.35	364	\$111,148
1639141724	Rita		Westenhaver	DO	FP		Tulsa	ОК	\$ 200.58	210	\$42,123
1124388293	Heather	N	Wheeler	DO	FP		Edmond	ОК	\$ 261.39	280	\$73,190
1336239540	Michael	Α	Whinery	DO	FP		Claremore	ОК	\$ 152.56	205	\$31,274
1346627304	Emily		White	DO	FP		Glenpool	ОК	\$ 214.58	183	\$39,268
1801867965	Leslie	J	Whitt	DO	FP	Ste	Tulsa	ОК	\$ 90.28	318	\$28,711
1972591980	Robert	Α	Wieck	DO	FP		Wewoka	ОК	\$ 231.45	291	\$67,351
1033179916	Susan	С	Willard	DO	FP		Tulsa	ОК	\$ 291.98	302	\$88,177
1245522549	Phillip	S	Williams	DO	FP		Grove	ОК	\$ 202.86	171	\$34,690
1336137728	Robert	С	Williams	DO	FP		Spiro	ОК	\$ 79.79	197	\$15,718
1487685020	Terence	M	Williams	DO	FP		Sand Springs	ОК	\$ 264.35	306	\$80,892
1063491801	Michael	W	Wilson	DO	FP		Oklahoma City	ОК	\$ 96.23	95	\$9,142
1346469368	Harold	S	Wood	DO	Int Med		Shawnee	ОК	\$ 154.46	428	\$66,109
1518960756	Daniel	K	Wooster	DO	FP	Ste	Broken Arrow	ОК	\$ 504.03	236	\$118,952
1083646541	Robert	J	Wright	DO	FP		Broken Arrow	ОК	\$ 238.96	429	\$102,514

Rndrng_NPI	FIRST MI		LAST	CRD	SPEC	A D D CITY SS	ST		AVG ANNUAL \$ PER PART B PT	TOTAL PART B PTS	2019 PART B PAYMENT
▼	▼	T	▼	▼	₽ T	2	V	▼	PI V	▼	▼
1306845367	Brooks	В	Zimmerman	DO	FP	Ardmore	ОК		\$ 351.22	524	\$184,037
1457744211	S	P	Zrenda	DO	FP	Tulsa	ОК		\$ 134.71	346	\$46,609
	AVERAGE MEDI		ICARE PAYM	ENTS IN	2019 I	PER PART B	PATIENT	Γ	\$ 224.48		

CHANGE IS NECESSARY

CMS & Third-Party Insurance loves Remote Patient Monitoring

99091 was not and is not profitable

MEDICARE STARTED PAYING FOR 99453, 99454 & 99457 IN 2019











CHANGE IS NECESSARY

CMS & Third-Party Insurance loves Remote Patient Monitoring

KLAS STUDY SHOWS:

- 38% Reduced Hospital Admits
- 25% Reduced Re-Admits
- 25% Reduced ER Visits
- 13% Improved rx compliance
- 8% Decreased A1C levels





CHANGE IS NECESSARY

CMS & Third-Party
Insurance loves
Remote Patient
Monitoring

Nov. 2019: Classified in same category as Chronic Care Management

Able to be performed by the service, the same way as CCM

91% of our clients use our monitoring personnel instead of their nurses or MAs

Average net profit per patient is \$72 per month \$864 per year





CHANGE IS NECESSARY

AND YOU STRUGGLED DURING COVID LOCKDOWNS FOR NO REASON? How many Hypertension pts? 400? If half of them did bp at home?

 $200 \times \$72 = \$14,400 \text{ p/m}, \$172,800 \text{ p/y}$

Average net profit per patient is \$72 per month \$864 per year





CHANGE IS NECESSARY

Medicare pays for Cognitive TESTING

Average MPFS for code 96138, 96132 is \$143

The test itself helps you determine whether there is cognitive impairment

How do you perform a Cognitive Assessment?

One way is profitable.

The other way is not.

Medicare has been paying for cognitive testing since 2003

CHANGE IS NECESSARY

Medicare pays for Cognitive TESTING

Researchers believe that most patients with mild cognitive impairment (MCI) will go on to develop dementia. MCI is a stage between the mental decline seen in normal aging and the onset of early dementia

FAMILIES NEED HOPE AND HELP

CHANGE IS NECESSARY

Medicare pays for Cognitive Assessment Planning (99483)

Less than 1% of medical providers billed this in all of 2020. Must be performed by medical provider (MD, DO, NP or PA)

Patients with Cognitive Impairments need HOPE & CARE

- 26% of Seniors report Anxiety or Depression in 2018.
- How many today after Covid, Riots, Election, Masks, Vaccines, Ukraine War, Inflation, Gas Prices, etc?
- A 26 to 50-minute visit with the patient and caregiver can make a difference in patient.

Average MPFS for code 99483 is \$290.68

CHANGE IS NECESSARY

Do you perform Advanced Care Planning?

99497-33
If performed on same day as AWV

Advance Care Planning including the explanation and discussion of advance directives such as standard forms (including the completion of such forms, when performed), by the physician or other qualified health professional; first 30 minutes, face-to-face with the patient, family members, and/or* surrogate."

TIMED CODE: MIDPOINT RULE

84



I didn't want to know that much!

I will spend an hour with you & your manager on a Zoom call asking questions & making suggestions. At the end of the hour, I'll ask you if that hour just helped you increase the clinic income by \$30,000 p/ year. If you say yes, you pay my \$500 consult fee & if not – you don't owe me a penny



I really can increase the average family or internal doc's yearly clinic income by \$70K to \$270K - very easily...

DON SELF, CASA, CMCS, CPC

Phone

903 343-2454

Email

DONSELF@DONSELF.COM

WWW.DONSELF.COM