Reversibility of Hearing Loss in Patients with Patulous Eustachian Tube Dysfunction



Background: Patulous eustachian tube dysfunction (PETD) is defined as the abnormal patency of the eustachian tube causing abnormal flow of air between the nasopharynx and middle ear. Patients with PETD present with autophony, aural fulness, and fluctuating sensation of tympanic membrane (TM) movement with respiration. The etiology of PETD is not understood. Studies have found an association between PETD and radiation, weight loss, stroke, injury to CN V, as well as other factors. Treatment for PETD is limited. Studies have found improvement in patients who have undergone PE tube placement, estrogen nasal drops, eustachian tuboplasty, and eustachian tube plug placement. Objectives: To evaluate audiogram results in a patient with PETD.

To evaluate if audiogram results in a patient with PETD are reversible with manipulation of the TM, such as Valsalva. Methods: Data was obtained from a patient recently seen for hearing loss and the sensation of TM movement with respiration. Patient reported persistent hearing loss in left ear which was improved with Valsalva. Retraction of the TM was visualized on physical exam. Audiogram was obtained in office with patient in neutral position with a retracted TM and with Valsalva. Results: Patient was observed to have as much as a 15-decibel improvement in hearing function with Valsalva maneuver. Conclusions: Limited data is present regarding the reversibility of hearing loss in patients with PETD. Data obtained from patients seen in clinic may suggest that hearing loss in patients with PETD may be reversible with correction of

Introduction

TM retraction such as Valsalva maneuver.

- Patulous eustachian tube dysfunction (PETD) is defined as the abnormal patency of the eustachian tube causing an abnormal flow of air between the nasopharynx and middle ear.
- Patients with PETD present with symptoms of autophony, aural fulness, and fluctuating sensation of the tympanic membrane (TM) with respiration.
- The etiology of PETD is not fully understood but studies have found an association between PETD and radiation, weight loss, stroke, injury to CN V, iatrogenic injury, dental malocclusion, and TMJ subluxation.
- Treatment for PETD is limited. Some study have found improvement in patients who have undergone PE tube placement, estrogen nasal drops, eustachian tuboplasty, or placement of a eustachian tube plug.

Objectives

- To evaluate audiogram results in a patient with PETD.
- To evaluate if audiogram results in a patient with PETD are reversible with manipulation of TM such as Valsalva.

Patient Description & Methods


- Data was obtained from a patient recently seen in clinic for hearing loss and the sensation of tympanic membrane movement with respiration.
- Reported history of persistent ear infections as a child requiring >15 sets of tympanostomy tubes.
- Right sided tympanostomy tube placed in October of 2020 which was still in place.
- Reported persistent hearing loss in left ear which was improved with Valsalva.
- Retraction of left tympanic membrane visualized on physical exam.
- Audiogram was obtained in office with patient in neutral position with retracted TM and with Valsalva.

Results

1A

- Patient had significant improvement in audiogram results in left ear with Valsalva maneuver.
- Patient was observed to have as much as a 15-decibel improvement in hearing function of left ear with Valsalva maneuver.

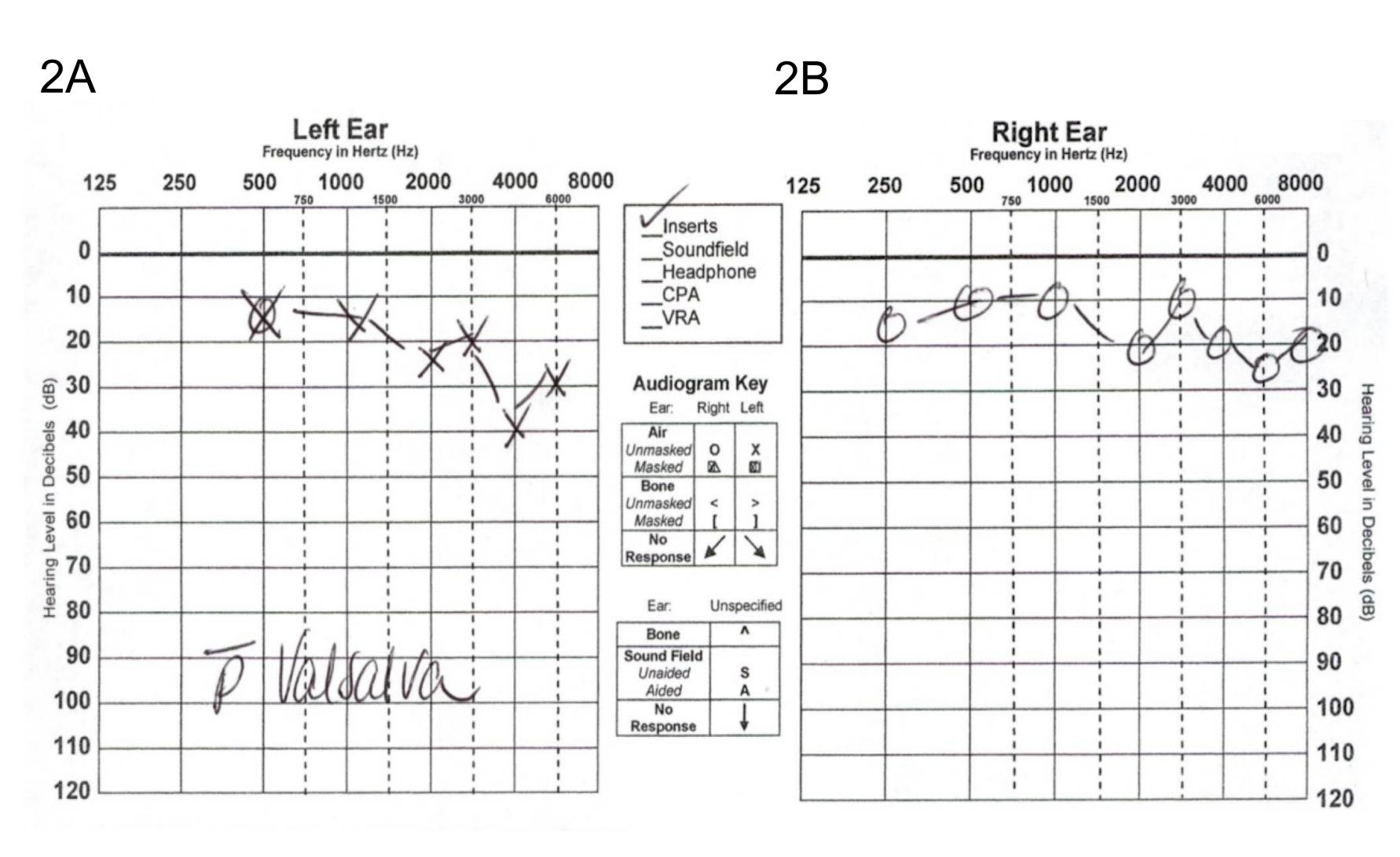
Right Ear Left Ear _Inserts Soundfield Headphone



1B

Figures 1a and 1b: Audiogram of left and right ear pre-Valsalva

Results Continued



Figures 2a and 2b: Audiogram of left and right ear post-Valsalva

Conclusions

- Limited data is present regarding the reversibility of hearing loss in patient with PETD.
- Data obtained from patients seen in clinic may suggest that hearing loss in patients with PETD may be reversible and ameliorated with correction of TM retraction such as Valsalva maneuver
- Additionally, this data suggests that this patient population may benefit from interventions such as tympanostomy tube placement which would equalize pressure between middle and external ear.

- 1. Bailey, B. J., Johnson, J. T., & Newlands, S. D. (Eds.). (2006). Head & neck surgery-otolaryngology (Vol. 1). Lippincott Williams & Wilkins.
- 2. Ikeda, R., Kikuchi, T., Oshima, H., & Kobayashi, T. (2020). Management of Patulous Eustachian Tube. JMA journal, 3(2), 101-108.
- 3. Bance, M., Tysome, J. R., & Smith, M. E. (2019). Patulous Eustachian tube (PET), a practical overview. World journal of otorhinolaryngology-head and neck *surgery*, *5*(3), 137-142.

Clinical Trial registration trends during COVID-19 for Orthopaedic Disorder Clinical Trials: A statistical forecast analysis using ARIMA

INTRODUCTION

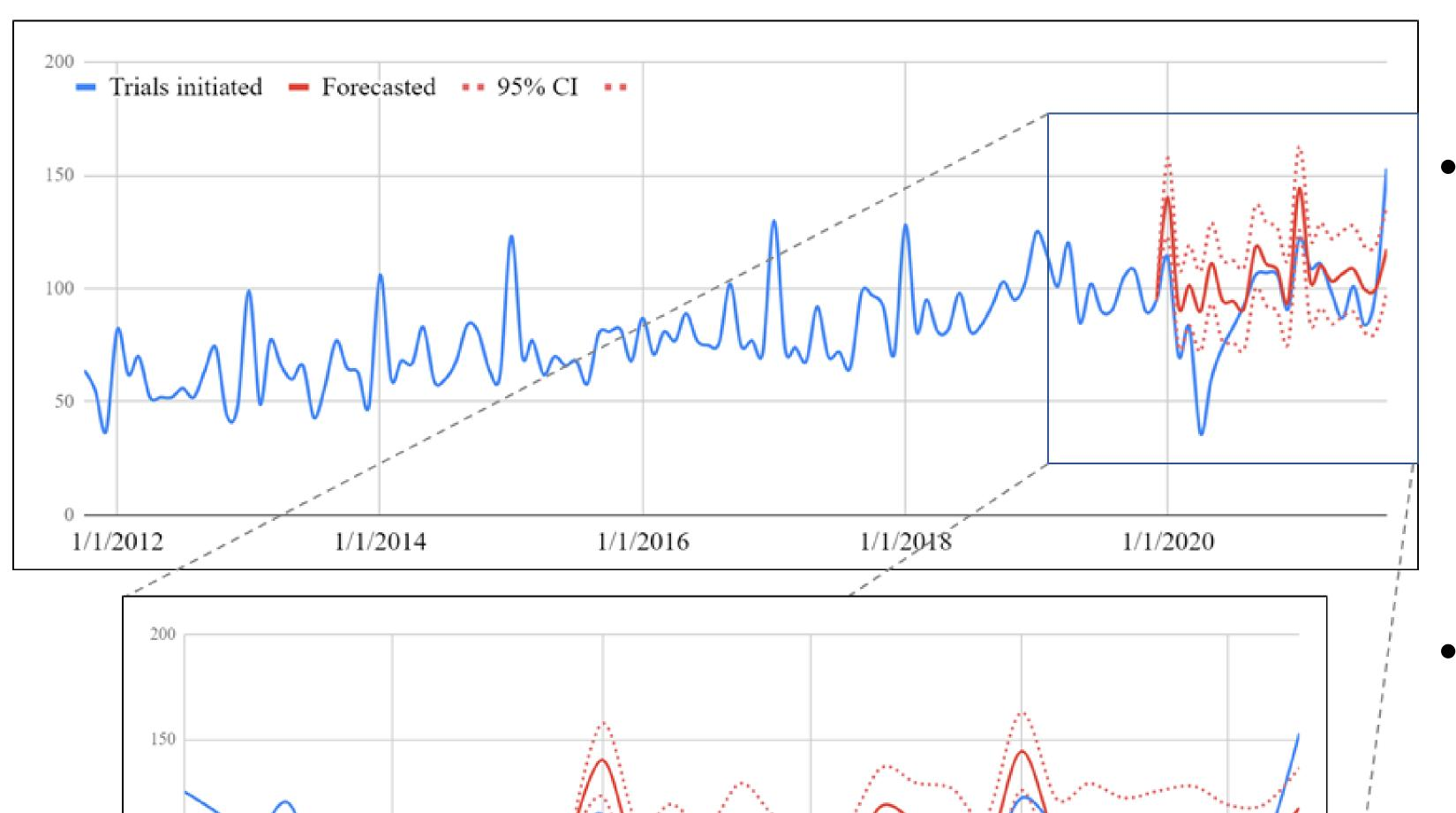
- Clinical trials are an integral part of high quality patient care in Orthopaedics due to the heavy influence that Level I evidence has on the AAOS clinical practice guidelines.
- COVID-19 pandemic has been shown to impact the conduct of clinical trials across the world.
- Our novel study looks to quantify the effect of COVID-19 on the registration and conduct of clinical trials.

METHODS

- We used clinicaltrials.gov to compile a list of clinical trials initiated between October 2011 to September 2021.
- We used the term "Orthopaedic
 Disorders" to be inclusive and
 because clinicaltrials.gov lists
 "Orthopedic Disorders" as a key term
 for orthopaedic clinical trials.
- Using the ARIMA model in R, we estimated the number of orthopaedic disorder trials lost during the time of the pandemic.

RESULTS

ARIMA Forecast Models of Orthopaedic Disorder Trials

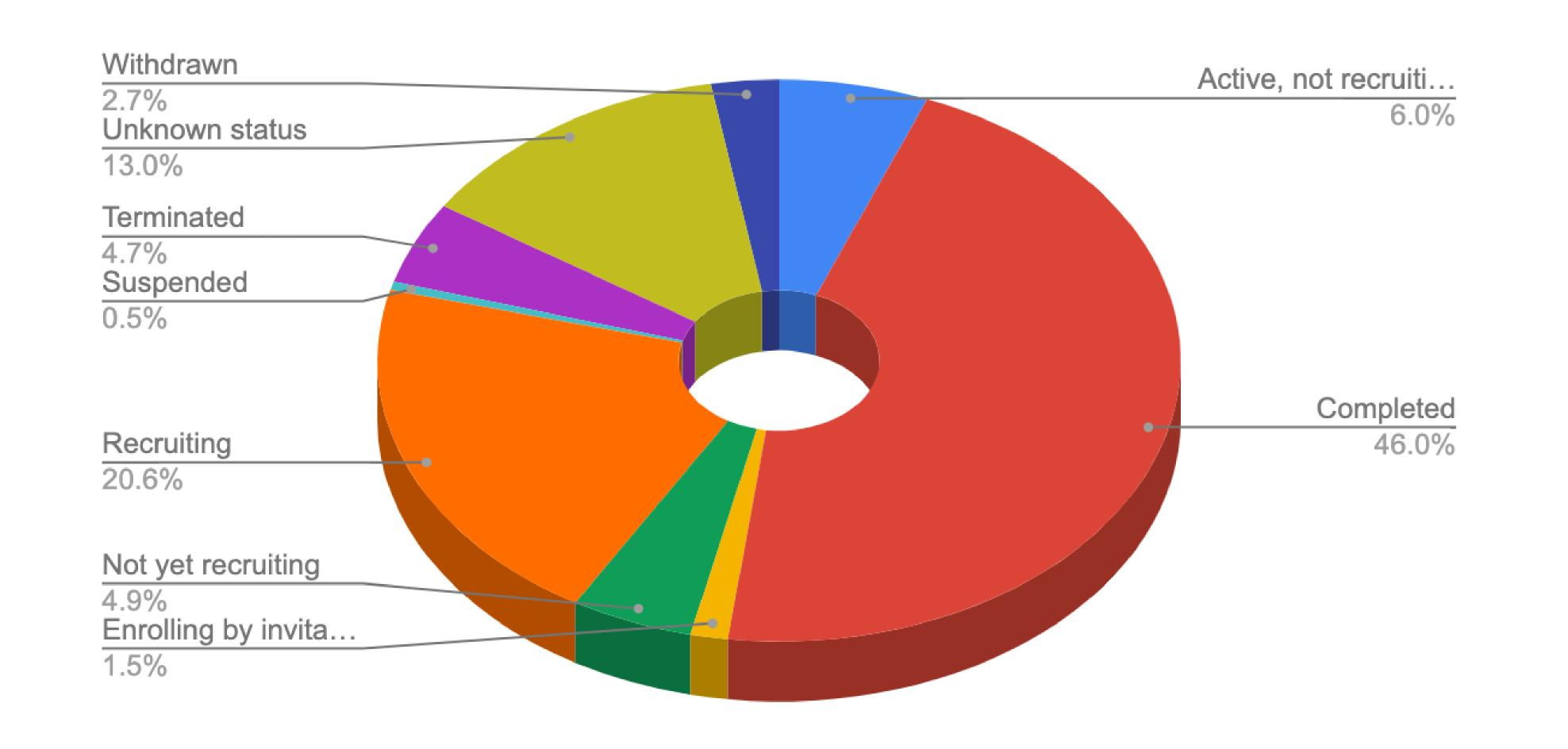


- The number of actual registered trials showed negative deviations from the model for most of 2020
 - Except the month of August, during which there was a sharp increase in trial initiation.
- January 2020 through June 2020 had statistically significant deviations;
 Largest differences
 - April (-54.00; 95%CI: -71.75 -36.24)
 - May (-51.15; 95%CI -69.01 -33.29)

CONCLUSION

Our novel study quantifies a statistically significant decline in orthopaedic clinical trial registration during the COVID-19 pandemic compared to years prior. The decline in trial registration during the pandemic was followed by a sharp increase in trial registration, possibly reflecting a return to normal as we enter the later stages of the pandemic. While orthopaedic research was reduced during the pandemic, changes to clinical trial conduct in a postpandemic environment may be the impetus for new and innovative research, but the long-term effects of the pandemic of orthopaedic clinical research warrant close surveillance.

Breakdown of Trial Status



REFERENCES

- Sathian B, Asim M, Banerjee I, et al. Impact of COVID-19 on clinical trials and clinical research: A systematic review. Nepal J Epidemiol.
 2020;10(3):878-887. doi:10.3126/nje.v10i3.31622
 Asaad M, Habibullah NK, Butler CE. The Impact of
- 2. Asaad M, Habibullan MK, Butler CE. The Impact COVID-19 on Clinical Trials. *Ann Surg*. 2020;272(3):e222-e223.

doi:10.1097/SLA.000000000000004113

- 3. Xue JZ, Smietana K, Poda P, Webster K, Yang G, Agrawal G. Clinical trial recovery from COVID-19 disruption. *Nat Rev Drug Discov*. 2020;19(10):662-663. doi:10.1038/d41573-020-00150-9
- 4. Abdelnasser MK, Morsy M, Osman AE, et al. COVID-19. An update for orthopedic surgeons. *SICOT J.* 2020;6:24. doi:10.1051/sicotj/2020022
- 5. Chatterji G, Patel Y, Jain V, Geevarughese NM, Haq RU. Impact of COVID-19 on Orthopaedic Care and Practice: A Rapid Review. *Indian J Orthop*. Published online March 20, 2021:1-14. doi:10.1007/s43465-021-00354-0

Evaluating the completeness of reporting of patient-reported outcomes in clinical trials for colostomy and ileostomy interventions

Introduction

An ostomy is a life-saving intervention that does not negatively affect life expectancy, but it requires patients to significantly alter their lifestyle. Previous studies have identified that ostomy procedures may negatively affect a patient's overall quality of life owing to radical lifestyle changes. Given that quality of life is a main concern for individuals with ostomies, the need to incorporate patient perspectives within clinical trials (CTs) is essential.² Patient-reported outcomes (PROs) include but are not limited to, a patient's daily functionality, symptoms, emotional well-being, and treatment satisfaction.³ Inclusion of PROs in CTs is an increasingly common practice to ensure that patient perspective and choice are assessed.⁴ Given the principal role that CTs occupy in influencing clinical practice and the subjective nature of PROs, it is imperative that the methodological quality and reporting of CTs be held to the highest standard. Our primary aim was to assess patient reported outcome (PRO) adherence among colostomy- and ileostomy-related clinical trials to the International Society for Quality of Life Research (ISOQOL) reporting guidelines.

Methods

This cross-sectional analysis used MEDLINE and Embase to identify colostomy- and ileostomy-related clinical trials that included patient reported outcomes. Data were extracted in a masked, duplicate fashion. A Google form was used to record the presence of ISOQOL reporting guideline items and other publication characteristics. Concordance was assessed for all studies and was achieved if the PRO measure included items that were (1) meaningful and relevant to the hypothesized variable (face validity), from which (2) a score could be generated and (3) was appropriately reported. Next, we calculated frequencies and percentages of each ISOQOL item common to publications with PROs as primary and secondary endpoints among all publications, and we reported those additional items specific to publications with PROs as primary endpoints among those publications. We also reported the percentage of completeness of ISOQOL as a proportion of checklist items completed among all studies and as tiered rankings of completeness and quality. We used linear regression analyses to model differences in completion percentage by study characteristics. Further, we measured the association of completeness of PRO reporting before and the publication of CONSORT-PRO. To increase the reproducibility of our study, the study protocol, raw data, analysis scripts, data dictionaries, and extraction forms were deposited on Open Science Framework.

Results

Our study returned 786 articles and our final sample included 62 clinical trials after screening. Among the 62 CTs, the PRO was considered the primary outcome in 19 (19/62; 30.6%) and a secondary outcome in 18 (18/62; 29.0%). CTs most commonly evaluated multiple PROs, identified in 32 (32/62; 51.6%) of the 62 included studies. Among the 62 clinical trials, 31 (31/62; 50%) achieved two-thirds completeness of ISOQOL guidelines. Furthermore, 43 (43/62; 69.4%) clinical trials met concordance. Among the included studies, those which stated the PRO as a primary or secondary endpoint were 11.1% more complete in their reporting (t = 2.11, p = 0.039). Eleven (11/62; 17.7%) of the 62 CTs evaluated both types of ostomies, while 29 (29/62; 46.8%) evaluated colostomies only and 22 (22/62; 35.5%) evaluated ileostomies only. CTs evaluating both types of procedures had a mean completion percentage of ISOQOL guidelines of 69.1%, whereas CTs evaluating colostomies had an average of 60.1% (SD = 28.3) and CTs evaluating ileostomies had an average of 60.1% (SD = 21.3).

Figure 1: Included RCTs evaluated for ISOQOL completeness

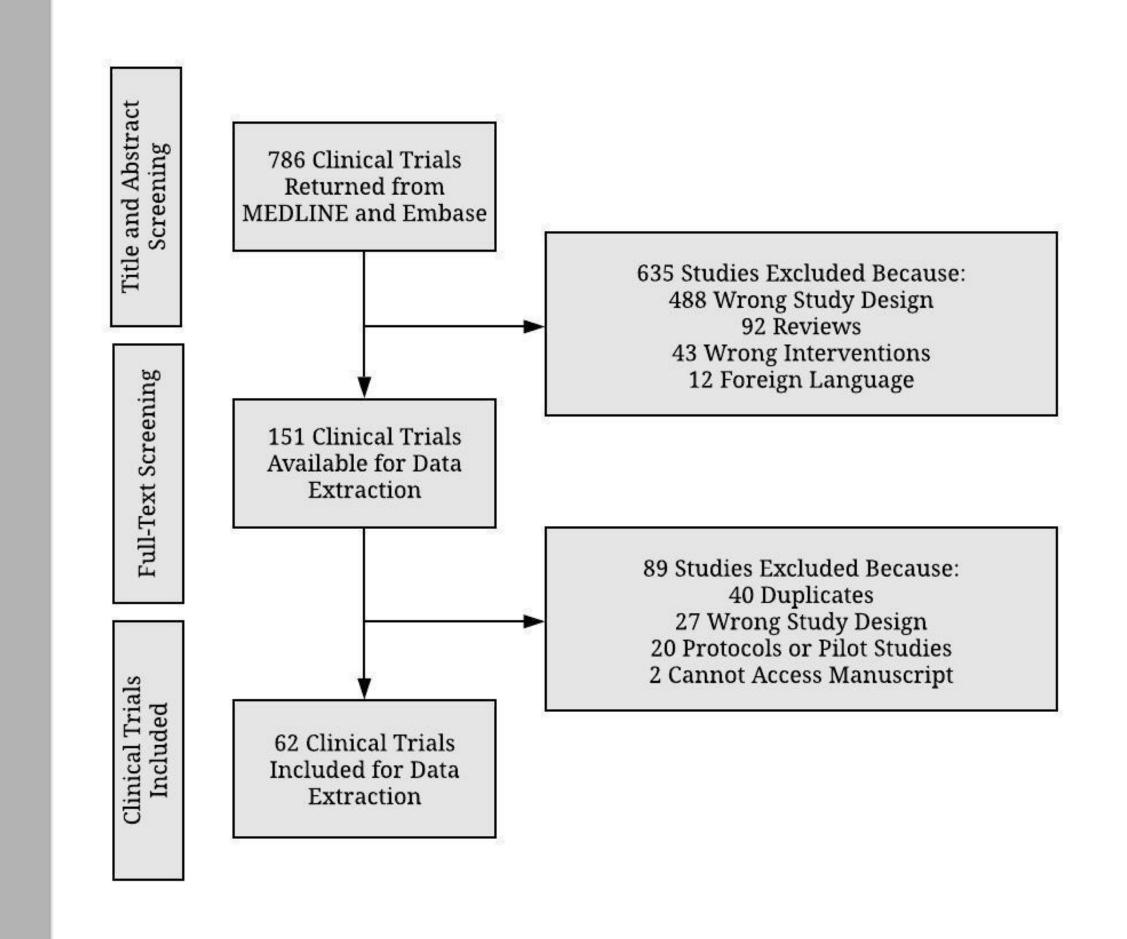


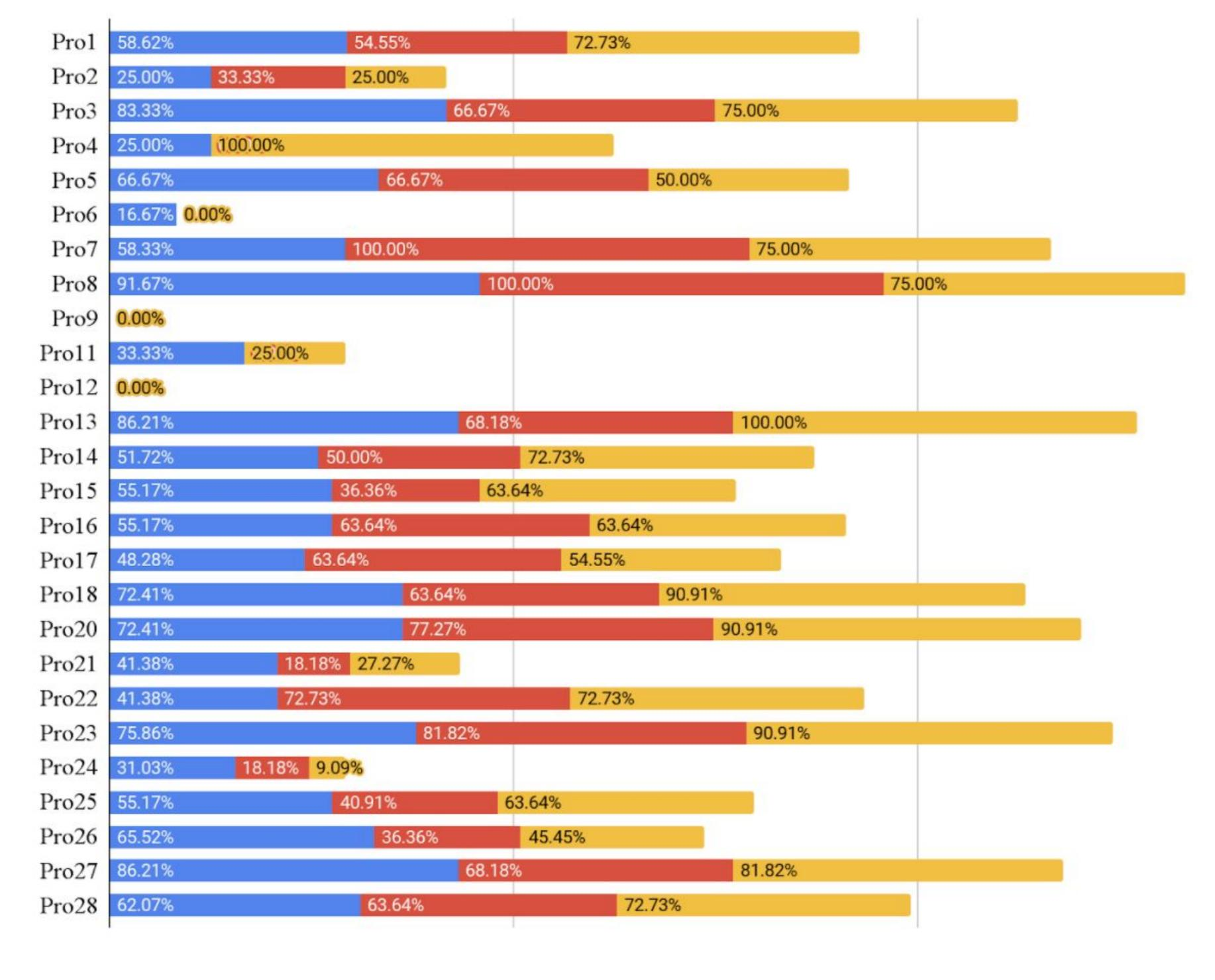
Table 1: Analysis on type of PRO measure and completeness data

	Primary	Secondary	Specified	Unspecified	total	Primary vs Secondary	Specified vs. Unspecified
	n=19	n=18	n=37	n=25	n=62	tt	est
Percent complete: M, SD	.69 .14	.77 .14	.73 .15	.45 .25	.62 .24	t = -1.70, p=.10	t = -5.38, P<.0001
Percent Complete Tier						Chi^2	
<.33	0	0	0	7	7	0.35 Pr = 0.56	16.96 Pr = 0.000
.3366	7	5	12	12	24		
>.66	12	13	25	6	31		
Robust Methodology							
No	11	14	25	24	49	1.67 Pr = 0.20	7.28 Pr = 0.007
Yes	8	4	12	1	13		
Quality (Complete + Robust)							
Low	11	14	25	24	49	3.61 Pr = 0.17	7.30 Pr = 0.026
Medium	0	1	1	0	1		
High	8	3	11	1	2		

Summary

Our study found that half of colostomy and ileostomy CTs achieved two-thirds completeness of ISOQOL reporting guidelines. ISOQOL checklist items that were the least frequently reported were baseline PRO scores and whether statistical approaches for missing data and the extent of missing data were provided. Furthermore, studies that met concordance were over one-quarter more likely to have higher ISOQOL completeness than those that did not meet concordance. Interestingly, when PROs were listed as a primary endpoint, we found no association with a greater adherence to ISOQOL guidelines compared with when PROs were listed as secondary or unspecified endpoints. However, our findings demonstrate CTs on colostomy and ileostomy interventions have greater ISOQOL reporting adherence when a PRO measure is specified as a primary or secondary outcome. Such specifications may increase the quality of reporting on CTs evaluating colostomies and ileostomies. Given the increase of PRO inclusion in clinical trials, we advocate for the standardization of PRO reporting as findings from CTs may ultimately influence subsequent trials or clinical practice guidelines and the use of validated reporting guidelines such as ISOQOL

Figure 2: Percent reporting of ISOQOL items by ostomy type



Colostomy Ileostomy Both

REFERENCES OR ACKNOWLEDGEMENTS

- 1. Vonk-Klaassen SM, de Vocht HM, den Ouden MEM, Eddes EH, Schuurmans MJ.
 Ostomy-related problems and their impact on quality of life of colorectal cancer ostomates: a systematic review. *Qual Life Res*. 2016;25(1):125-133.
- 2. Ridgeway JL, Beebe TJ, Chute CG, et al. A brief Patient-Reported Outcomes Quality of Life (PROQOL) instrument to improve patient care. *PLoS Med.* 2013;10(11):e1001548.
- 3. U.S. Department of Health and Human Services FDA Center for Drug Evaluation and Research, U.S. Department of Health and Human Services FDA Center for Biologics Evaluation and Research, U.S. Department of Health and Human Services FDA Center for Devices and Radiological Health. Guidance for industry: patient-reported outcome measures: use in medical product development to support labeling claims: draft guidance. *Health Qual Life Outcomes*. 2006;4:79.
- 4. Mercieca-Bebber R, King MT, Calvert MJ, Stockler MR, Friedlander M. The importance of patient-reported outcomes in clinical trials and strategies for future optimization. *Patient Relat Outcome Meas.* 2018;9:353-367.



Case Report: "Watch and Wait" or Risky Resection: The Desmoid Dilemma

Abstract

In this case, we present a 23-year-old female who presented to the emergency department (ED) complaining of acute abdominal pain. She has a history of positive genetic testing for familial adenomatous polyposis (FAP) at age 13 with subsequent endoscopy demonstrating adenomatous polyposis. Her mother had a diagnosis of stage III adenocarcinoma in the face of FAP. The patient underwent total colectomy at the age of 14 with concurrent diagnosis of a desmoid tumor. The persistence of her desmoid tumor precipitated a partial small bowel obstruction in this encounter.

Desmoid tumors are a connective tissue cancer composed of myofibroblasts, that commonly invade local structures.^[1] Although generally benign, they can cause havoc as they grow around pertinent organs and vessels, creating a problematic clinical scenario.^[2] Thus, desmoid tumors are also known as aggressive fibromatosis. While rare in the general population, they are frequent in patients with FAP.^[1]

The scarcity of desmoid tumors has left limited guidance for therapeutic approaches. We believe a multifaceted treatment approach combining hormone, non-steroidal anti-inflammatory (NSAID), and chemotherapy, with the possibility of surgical resection, could be a superior option. A drawback to desmoid tumor treatment is the possibility of reoccurrence or surgical complications. The question at large: do we still "watch and wait" or proceed aggressively to further treatment in decreasing the risk of morbidity and mortality in this patient population?

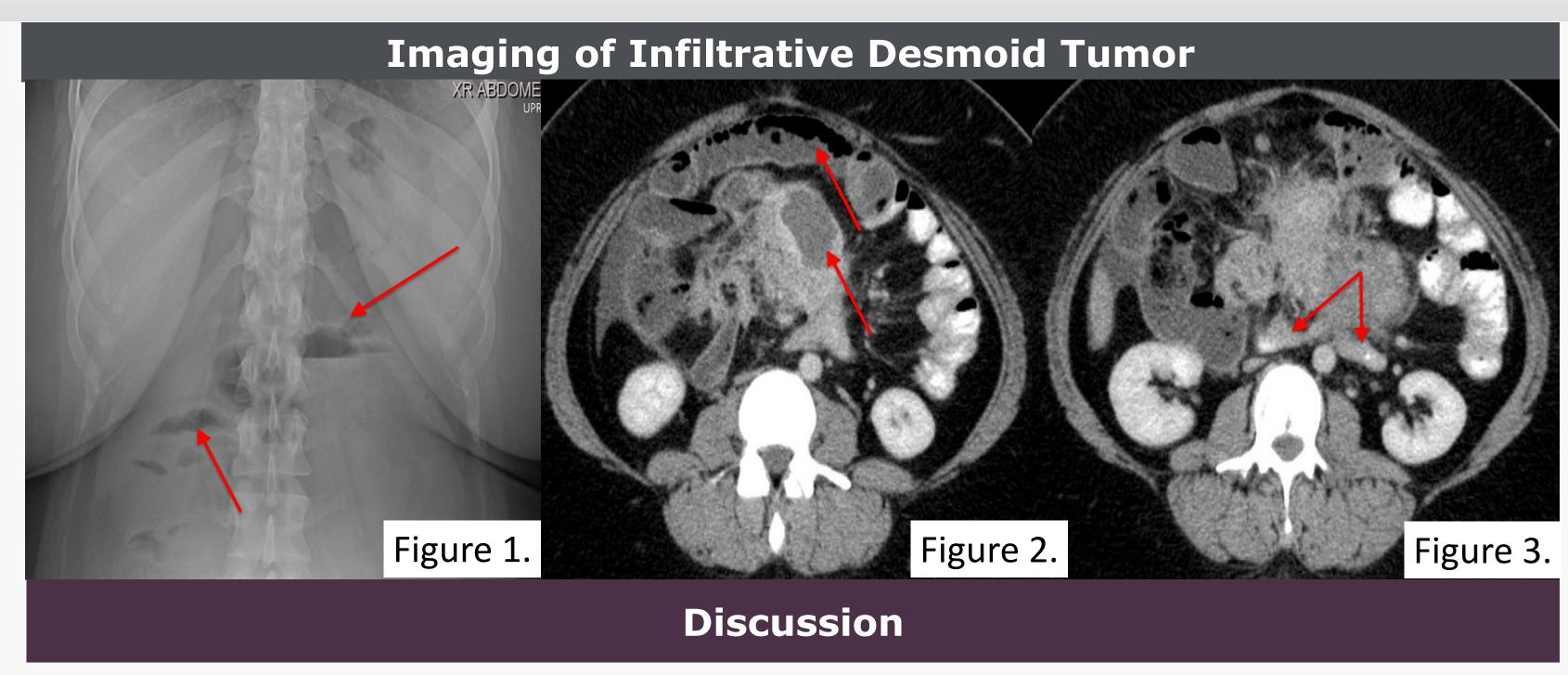
Case Summary

Chief complaint: Acute upper mid-epigastric pain and nausea with vomiting.

History: A 23-year-old female with history of total colectomy secondary to FAP at age 14 presented to the ED complaining of acute upper mid-epigastric pain, nausea, and vomiting. Her pain was sharp and stabbing in character having worsened over the prior2 weeks. Review of systems was notable for an upper respiratory infection in the prior two weeks.

Past medical history revealed positive 3T87 DEL AG APC mutation for FAP. Maternal history was positive for FAP and stage III colorectal cancer at 24.

On admission, X-ray revealed air-fluid levels classic for SBO (Figure 1) and CT revealed a bi-lobed, centrally necrotic (Figure 2), desmoid tumor infiltrating the mesentery and surrounding the abdominal aorta (Figure 3). Given the radiographic evidence of air in the small bowel and a large fecal load on CT, a diagnosis of partial SBO was made with consideration of adynamic ileus. The patient was treated with IV fluids and oral magnesium citrate, with plan to repeat abdominal series and possible referral to general surgery.



Treatment of desmoid tumors generally begins with surveillance in hopes of spontaneous regression without life altering complications. In patients with FAP and mesenteric involvement, surgery poses greater risk of recurrence and morbidity.^[3,4] In this case, our patient only has her small bowel remaining, further compounding risks of surgical resection such as small bowel perforation, abscesses, and fistulas – all of which could dramatically alter the patient's quality of life.^[4] In addition, the heterogenous nature of desmoid tumors make their response to treatment unpredictable.^[3]

We hypothesize that a multifactorial treatment approach may be the best approach for our patient. This includes the use of NSAIDs, hormonal therapy (tamoxifen or raloxifene), and manageable chemotherapy (anthracyclines) prior to surgery, to further decrease tumor size.^[3, 5, 6]

Hormone therapy was shown to be effective in decreasing recurrence rate in 40-51% of female patients.^[7, 8] When combined with NSAIDs, the response rate has been recorded over 85% [9], and chemotherapy has demonstrated a response rate of 79%.^[10, 11] Attesting to said research, we believe the first possible steps in our patient's treatment should be a multifactorial approach, possibly followed by tumor resection. Resection of tumors <7 cm (about 2.76 in) has shown a promising decrease in tumor recurrence.^[12]

Ultimately, we believe more research needs to be conducted on intra-abdominal desmoid tumors, specifically in those with FAP. We hope in the future an established treatment plan can be set for such patients.

- 1. Howard, J. H. & Pollock, R. E. Intra-Abdominal and Abdominal Wall Desmoid Fibromatosis. Oncol Ther 4, 57–72 (2016).
- 2. Freitas, A. C. R. & Barbosa, L. E. R. Genetic profile, risk factors and therapeutic approach of desmoid tumors in familial adenomatous polyposis. J Coloproctology 37, 163–170 (2017).
- Church, J. Management of desmoid disease. Seminars Colon Rectal Surg 29, 111–115 (2018).
- 4. Peng PD, Hyder O, Mavros MN, et al. Management and recurrence patterns of desmoids tumors: a Oncol Ther multi-institutional analysis of 211 patients. Ann Surg Oncol. 2012;19(13):4036–42
- 5. Eastley NC, Hennig IM, Esler CP, Ashford RU. Nationwide trends in the current management of desmoid (aggressive) fibromatosis. Clin Oncol (R Coll Radiol). 2015;27(6):362–8. Gronchi A, Colombo C, Le Pechoux C, et al. Sporadic desmoid-type fibromatosis: a stepwise approach to a non-metastasising control of the current management of desmoid (aggressive) fibromatosis.
- 7. Desurmont T, Lefevre JH, Shields C, Colas C, Tiret E, Parc Y. Desmoid tumour in familial adenomatous polyposis patients: responses to treatments. Fam Cancer. 2015;14(1):
- 2. Possila D. Potalli MT. Cavallini A. Altomaro DE. Anti-costrogon thoraps in the treatment of desmoid tumours: a systematic review. Colorectal Dis. 2011;12(12):e229. 05
- 9. Quast DR, Schneider R, Burdzik E, Hoppe S, Mo"slein G. Long-term outcome of sporadic and FAP-associated desmoid tumors treated with high-dose selective estrogen receptor modulators and sulindac: a single-center long-term observational study in 134 patients. Fam Cancer. 2016;15(1):31–
- 10. Desurmont T, Lefevre JH, Shields C, Colas C, Tiret E, Parc Y. Desmoid tumour in familial adenomatous polyposis patients: responses to treatments. Fam Cancer. 2015;14(1):31–9
- 12. Wilkinson MJ, Chan KE, Hayes AJ, Strauss DC. Surgical outcomes following resection for sporadic abdominal wall fibromatosis. Ann Surg Oncol. 2014;21(7):2144–9.

Food security among medical students at a Midwest University

INTRODUCTION

- Food insecurity (FI) is a household condition of limited access to a nutritious food supply that has many negative effects — including poorer physical and mental health outcomes and academic performance.¹⁻⁴
- Reported weighted food insecurity among U.S. college students was 41% compared to the 10.5% among the general population.
- We found only one study which estimated FI prevalence among medical students.⁵

OBJECTIVE

 Our aim was to estimate the prevalence of FI at an academic medical center in the midwest region and its associations with mental health and academic achievement among medical students.

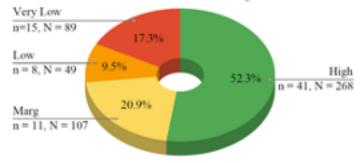
METHODS

- An anonymous online survey was sent to all medical students (N=500) at a Midwestern Medical institution between March and May 2021.
- Survey items includes demographics, academic performance, mental health status, and parent/guardian educational attainment.
- The US Household Food Security Survey Module was used to estimate FI in the past 30 days.
- Responses were weighted by race/ethnicity of the known student population.

RESULTS

- We received surveys from 75 respondents (17.0% response rate). Of the respondents, 30.7% (23/75) reported low or very low food security, which represents 26.8% of the medical student population.
- Of the 26 students who responded to 'when' they most often worry about FI, 19 (73.1%) reported worrying during breaks in loan dispersal.
- The weighted Pearson correlation showed a statistically significant relationship between FI scores and mental health rating (r = -0.41, P < .001).

Estimates of food insecurity among medical students at a Midwestern Medical College



	n	N	(%)	
During breaks in loan dispersals	19	142.20	80.61	
Other	1	7.13	4.04	
Yes- during summer months	5	23.97	13.59	
Yes- during winter breaks	1	3.11	1.76	

CONCLUSION

- Our study shows > 26% of medical students reported having low or very low food security among this midwestern Health Science Center.
- We found FI to be negatively correlated with mental health outcomes which may increase the stress medical students experience and lead to dropout.

SIGNIFICANCE OF FINDINGS

- The encompassing state has a shortfall of trained physicians, and FI may exacerbate known causes of medical school dropout.
- Efforts should be made to improve the rates of FI within the health sciences college, which may reduce burnout and improve mental health among medical students.

- 1. Definitions of food security. Accessed August 2, 2021. https://www.ers.usda.gov/topics/food-nutrition-assistance/food-nutrition-assistance/food-nutrition-assistance/food-nutrition-assistance/food-nutrition-assistance
- security-in-the-us/definitions-of-food-security.aspx

 2. Soldavini J, Berner M, Da Silva J. Rates of and characteristics associated with food insecurity differ among undergraduate and graduate students at a large public university in the Southeast United
- States. Prev Med Rep. 2019;14:100836.
 3. Coffino JA, Spoor SP, Drach RD, Hormes JM. Food insecurity among graduate students: prevalence and association with depression, anxiety and stress. Public Health Nutr. 2021;24(7):1889-1894.
- 4. Key statistics & graphics. Accessed August 2, 2021. https://www.ers.usda.gov/topics/food-nutrition-assistance/food-security-in-the-us/key-statistics-graphics.aspx
- 5. Flynn MM, Monteiro K, George P, Tunkel AR. Assessing Food Insecurity in Medical Students. Fam Med. 2020;52(7):512-513.

Disruption of Pediatric Autoimmune Trials during the COVID-19 Pandemic

Background

- The prevalence of pediatric autoimmune disorders has continued to rise in the previous decade.¹
- Clinical trials are pivotal for managing and improving the quality of life in patients with autoimmune disease; recent studies have highlighted the impact of the COVID-19 on clinical trials in other fields.²⁻⁴
- Recently the FDA updated their guidance on conducting clinical trials, emphasizing patient safety in light of the COVID-19 pandemic.⁵
- The disruption of Pediatric Autoimmune Clinical Trials during the COVID-19 pandemic has not been previously investigated.

Research Question

 Our objective is to quantify the amount of Pediatric autoimmune-related clinical trials disrupted due to the COVID-19 pandemic.

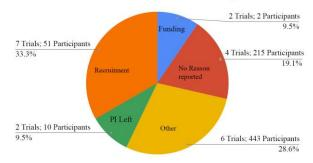
Methods

- ClinicalTrials.gov was searched for ongoing and discontinued trials between 01/01/2020 - 10/31/2021.
- Trials were screened for relevance to the study and the number of participants, trial location, funding source, and reason for discontinuation.
- Associations between reasons for termination, funding source, trial location, and the number of participants enrolled were evaluated.

Results

- Our search returned 415 studies, 142 of which were met criteria of being Pediatric Autoimmune trials,
- A total of 724 children were enrolled in the 21 studies that were discontinued due to the pandemic.
- Most often reason for discontinuation was recruitment (7, 33.3%) followed by 'Other' which included the drug becoming too dangerous or imaging abnormalities. (6, 28.6%). These two reasons accounted for 494 (68.3%) of the child particip

Discontinued Pediatric Autoimmune Trials during the Pandemic



	No. of Trials	Percent	Enrollment	Percent
Location:				
US	11	52.4%	505	69.8%
Non-US	10	47.6%	219	30.2%
Funding source:				
Industry	11	52.4%	309	42.7%
Government	1	4.8%	48	6.6%
Other	9	42.9%	367	50.7%
Intervention types	:			
Pharmaceutical	17	81.0%	634	87.6%
Behavioral	2	9.5%	90	12.4%
Procedure	2	9.5%	0	0.0%

Conclusion

- Our study shows 33.3% of discontinued pediatric autoimmune clinical trials were discontinued due to recruitment issues which may be explained by the COVID-19 pandemic.
- A recent study revealed individuals were unwilling to volunteer for rheumatological research studies while COVID-19 was in there community.⁶

Significance of Findings

 Our findings suggest implementing strategies to safely recruit patients for clinical trials such as minimizing direct contact, creating more remote options, and clearly defining safety protocols.

- Głowińska-Olszewska B, Szabłowski M, Panas P, et al. Increasing co-occurrence of additional autoimmune disorders at diabetes type 1 onset among children and adolescents diagnosed in years 2010–2018—single-center study. Frontiers in Endocrinology. 2020;11. doi:10.3389/fendo.2020.00476
- Asaad M, Habibullah NK, Butler CE. The Impact of COVID-19 on Clinical Trials. Ann Surg. 2020;272(3):e222-e223.
- Desai S, Manjaly P, Lee KJ, Li SJ, Manjaly C, Mostaghimi A. The impact of COVID-19 on dermatology clinical trials. *J Invest Dermatol*. 2021;141(3):676-678.
- Upadhaya S, Yu JX, Hodge J, Campbell J. COVID-19 impact on oncology clinical trials: a 1-year analysis. Nat Rev Drug Discov. 2021;20(6):415.
- Center for Drug Evaluation and Research, Guidance for industry, investigators, and Institutional Review Boards, U.S. Food and Drug Administration. https://www.fda.gov/regulatory-information/search-fda_guidance-documents/fdaguidance-conduct-clinical-frials-medical-products-during-covid-19-public-healthemergency. Accessed November 11, 2021.
- Mirza M, Siebert S, Praft A, et al. Impact of the COVID-19 pandemic on recruitment to clinical research studies in rheumatology. Musculoskeletal Care. 2021. doi:10.1002/msc.1561

Patient Centered Care Approaches through Usage of Person Centered Language for Major Depressive Disorders with Peripartum Onset

INTRODUCTION

Removing systemic barriers to mental health screening and treatment may decrease the morbidity and mortality linked to Major Depressive Disorder with Peripartum Onset (MDD-PPO).¹

Implementing person-centered language (PCL) in medical literature guides physician education and is one of the ways through which we can reduce stigma and improve perinatal health equity.

Research Question

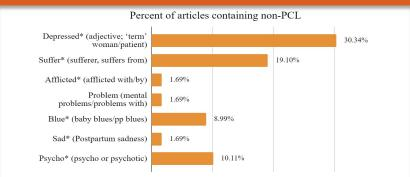
Our primary objective is to quantify adherence to PCL guidelines among the peer-reviewed articles pertaining to MDD-PPO.

METHODS

500 articles were examined for pre-specified, non-PCL terminology from a systematic search of MDD-PPO-related PubMed articles published from January 1, 2014, to March 7, 2021.

Screening and data extraction were conducted in a masked, duplicate fashion and resolved through arbitration with 100% inter-rater agreement reached.

The proportion of articles *without* deviance from American Medical Association's Manual of Style (AMAMS)² guidelines compared to the total number of articles included were analyzed.



RESULTS

Out of the 178 articles, 50.56% (90/178) publications were PCL adherent.

The most commonly used non-PCL words were 'depressed,' 'suffer', 'psycho/psychotic', 'blue'.

Other search terms such as 'disabled', 'Mentally ill', 'Manic', 'Anguished', 'Unstable', 'Irritable',

'Crazy', 'Sick', and 'Insane', were not found within the articles.

CLINICAL RELEVANCE

Recommended list of after	rnative words and phrases to use in medical literature and patient interaction
Instead of this	Use that
Depressed	Women diagnosed with MDD-PPO; postpartum depression
Suffering	Currently diagnosed with; experiencing
Psychotic/Psycho	Women diagnosed with MDD-PPO, postpartum psychosis
Blue	Women diagnosed with MDD-PPO

PCL is especially critical for professionals encountering MDD-PPO, as previous studies demonstrated that derogatory behaviors occur most commonly in the obstetrics-gynecology setting.^{3,4}

Therefore, implementing our recommendations can lead to adherence to treatments and follow-up care thereby preventing adverse events such as fetal morbidity.⁵

SIGNIFICANCE OF FINDINGS

Reports of patients experiencing judgment, disrespect, or verbal abuse while accessing patient care are common.⁶
Utilizing PCL is a first step in practicing person-centered care;

which emphasizes individual preferences, needs, and values along with the importance of informed decision making, respect, privacy, confidentiality, and non-discrimination. ^{7,8} PCL is also congruent with the osteopathic principles and

philosophy of recognizing the body as a unit.

Therefore, PCL should be integrated into all physicians'

Therefore, PCL should be integrated into all physicians clinical practice.

CONCLUSION

PCL is viewed more positively by patients, may lead to better patient-provider relationships, and is recommended by the AMA and APA.

Implementation of PCL requirements within journal and accountability will aid in continuing the shift toward reducing stigma and increasing advocacy for the treatment of individuals with MDD-PPO.

- 1. Henry AL, Beach AJ, Stowe ZN, Newport DJ. The fetus and maternal depression: implications for antenatal
- treatment guidelines. Clin Obstet Gynecol. 2004;47(3):535-546.

 2. Committee AM of S, AMA Manual of Style Committee. AMA Manual of Style. Published online 2020
- Committee AM of S, AMA Manual of Style Committee. AMA Manual of Style. Published online 2020. doi:10.1093/jama/9780190246556.001.0001
- Wear D, Aultman JM, Varley JD, Zarconi J. Making fun of patients: medical students' perceptions and use of derogatory and cynical humor in clinical settings. Acad Med. 2006;81(5):454-462.
 4 Puhl RM, Heuer CA. The sitema of obesity: a review and undate. Obesity: 2009;17(5):941-964.
- American Psychiatric Association. Diagnostic and Statistical Manual of Mental Disorders (DSM-5[®]). American Psychiatric Pub: 2013.
- 6.Holt K, Caglia JM, Peca E, Sherry JM, Langer A. A call for collaboration on respectful, person-centered health care in family planning and maternal health. Reprod Health. 2017;14(1):20.
- 7.Fix GM, VanDeusen Lukas C, Bolton RE, et al.
 Patient-centred care is a way of doing things: How healthcare employees
- conceptualize patient-centred care. Health Expect. 2018;21(1):300-307.
- Bos AER, Pryor JB, Reeder GD, Stutterheim SE.
 Stigma: Advances in Theory and Research. Basic Appl Soc Psych. 2013;35(1):1-9.

Disruption of Clinical trials in Pediatric Orthopaedic Research during COVID-19

INTRODUCTION

- The number of pediatric orthopaedic cases continues to rise.
- Clinical trials for the treatment of these cases are critical to enhance the quality of life of these children.
- In response to the COVID-19 pandemic, the FDA updated guidance on conducting clinical trials to prioritize patient safety.
- The disruption of pediatric orthopaedic-related clinical trials due to the COVID-19 pandemic has not previously been evaluated.

OBJECTIVE

 Our objective is to quantify the amount of pediatric orthopaedic-related clinical trials disrupted due to the COVID-19 pandemic.

METHODS

- ClinicalTrials.gov was searched for ongoing and discontinued trials between 01/01/2020 - 10/31/2021.
- Trials were screened for relevance to the study and the number of participants, trial location, funding source, and reason for discontinuation
- Inclusion criteria: Clinical trials that involved Orthopaedic related disorders with pediatric patients
- Associations were evaluated using Mann-Whitney U tests or ANOVA, where appropriate.

RESULTS

- Our search returned 544 trials, of which 128 were included with a total of 15,194 participants. Of the included Pediatric trials of orthopedic conditions, 9 were discontinued with a total of 497 participants. Of the 9 discontinued trials. 1 of 3 stated COVID-19 as a reason (Figure 1).
- The Mann-Whitney U test and ANOVA showed no statistically significant difference in enrollment between trials
 discontinued due to COVID-19 compared to other discontinued trials, nor among funding, or location (Table 1).

Pediatric Orthopaedic Trial discontinuation amidst the COVID-19 Pandemic

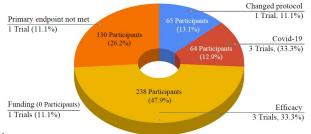


Figure 1.

Table 1. Characteristics of discontinued Pediatric Orthopedic trials during the Pandemic No. of Trials Percent Enrollment Percent Location: US 66.7% 476 6 95.8% Non-US 3 33.3% 21 4.2% Funding source: Industry 6 66.7% 412 82.9% 0 0 Government 0.0% 0.0% 85 Other 33.3% 17.1%

CONCLUSION

- Our study shows 33% of discontinued pediatric orthopaedic-related clinical trials cited COVID-19 as a reason for discontinuation.
- About 12% of all children were enrolled in discontinued trials
- These findings highlight the importance of developing safety strategies to continue research during global emergencies.

- Arya Minaie, Maksim A. Shlykov, Pooya Hosseinzadeh, Pediatric Orthopedic Workforce: A Review of Recent Trends, Orthopedic Clinics of North America, Volume 50, Issue 3, 2019, Pages 315-325, ISSN 0030-5898, ISBN 9780323682114.
- 2. Asaad M, Habibullah NK, Butler CE. The Impact of COVID-19 on Clinical Trials. $\label{eq:ann-Surg} Ann\,Surg.\,2020; 272(3): e222-e223.$
- Desai S, Manjaly P, Lee KJ, Li SJ, Manjaly C, Mostaghimi A. The impact of COVID-19 on dermatology clinical trials. J Invest Dermatol. 2021;141(3):676-678.
- Upadhaya S, Yu JX, Hodge J, Campbell J. COVID-19 impact on oncology clinical trials: a 1-year analysis. Nat Rev Drug Discov. 2021;20(6):415.
- Moon SJE, Dabbs AD, Hergenroeder AL, et al. Considerations for assessing physical function and physical activity in clinical trials during the COVID-19 pandemic. Contemp Clin Trials. 2021;105:106407.
- Center for Drug Evaluation, Research. Guidance for Industry, Investigators, and institutional review boards. Published 2021. Accessed July 16, 2021.
 https://www.fda.gov/regulatory-information/search-fda-guidance-documents/fda-guidance-conduct-clinical-trials-medical-products-during-covid-19-public-health-emergen
- NIH: U. S. National Library of Medicine. Clinical Trials.gov. Accessed July 15, 2021. https://clinicaltrials.gov/
- Xue JZ, Smietana K, Poda P, Webster K, Yang G, Agrawal G. Clinical trial recovery from COVID-19 disruption. Nature Reviews Drug Discovery. 2020;19(10):662-663. doi:10.1038/d41573-020-00150-9
- Izmailova ES, Ellis R, Benko C. Remote monitoring in clinical trials during the COVID-19 pandemic. Clin Transl Sci. 2020;13(5):838-841.

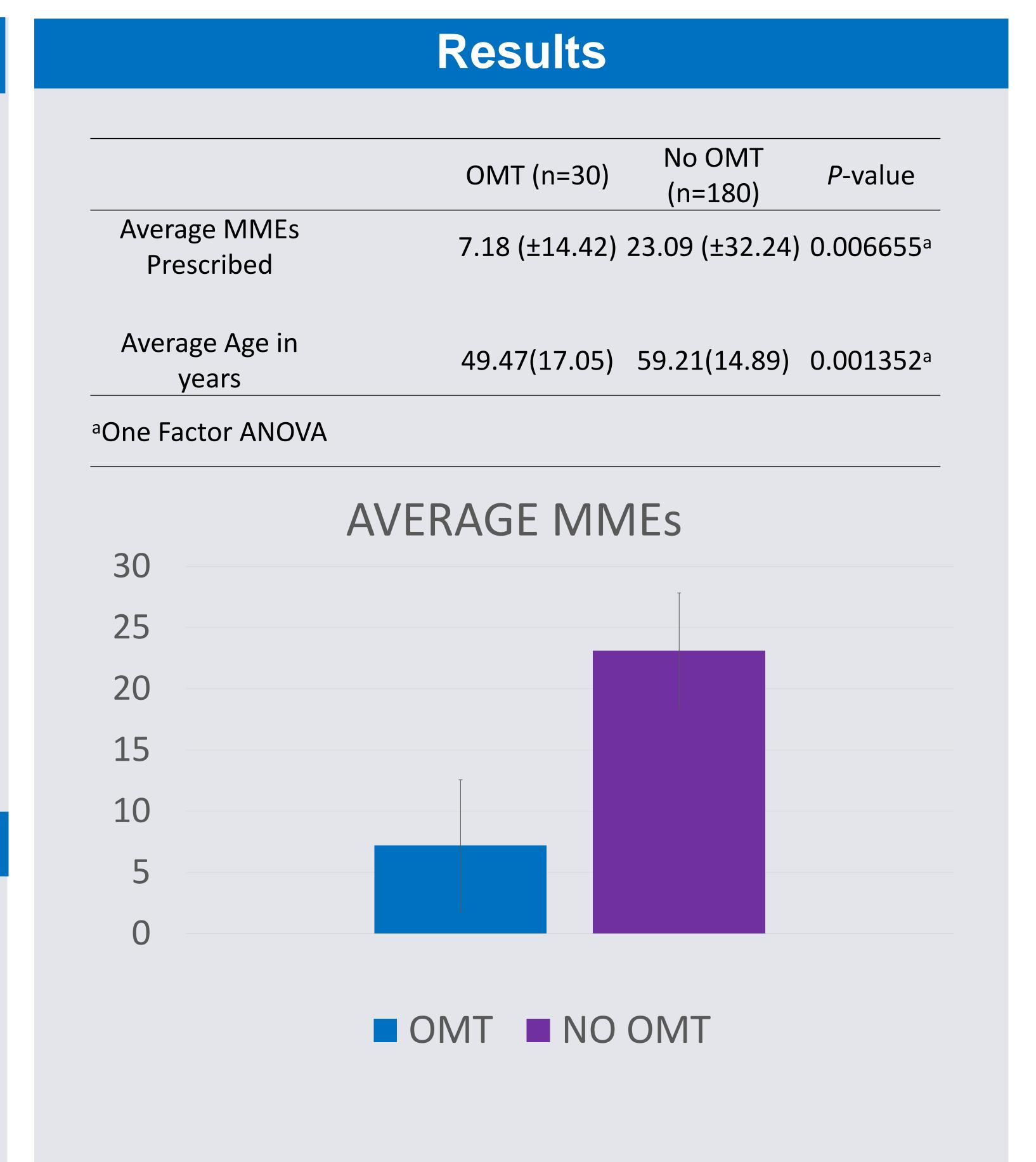
The Use of Osteopathic Manipulative Therapies for the Reduction of Prescribed Opiate Morphine Milligram Equivalents in Patients Receiving Treatment for Chronic Pain: A Retrospective Study

Background

- As of November 2020, the prevalence of chronic pain was 20.4% in the United States. Of those, most patients with chronic pain are in rural areas. Many of these patients are on long-term opiate therapy to address their pain. Presently, there is limited data on multimodal pain management approaches that include osteopathic manipulative therapies.
- With the ongoing opiate epidemic in the United States, safe reduction in Morphine Milligram Equivalents in patients using multimodal techniques is becoming a greater priority.
- Osteopathic techniques exist to safely and effectively treat patients of all ages with a variety of ailments.

Methods

- A retrospective study of patients within a rural outpatient primary care setting who were receiving treatment for chronic pain between the dates of January 1, 2021 and July 31, 2021 were analyzed.
- 210 patients with a diagnosis of chronic pain were included in the analysis. 30 were actively
- receiving OMT; 180 were not.
- Patients who were actively receiving OMT were compared to those who were not.
- Patients "actively receiving OMT" were defined by having received at least one dedicated OMT treatment during the data period. Modalities included wellknown OMT techniques only.
- The primary outcome being assessed was total average opiate MMEs prescribed per month.
- Patient age and total length of opiate therapy were documented.



Conclusions

- Augmenting chronic pain regimens with OMT appears to lead to fewer MMEs to achieve adequate pain control.
- OMT is anecdotally safe and efficacious for treating a variety of chronic pain complaints.
- OMT could be a viable option in helping combat the opiate epidemic.
- Further prospective study involving the use of OMT in patients with chronic pain is warranted.
- IRB approval has been obtained to pursue ongoing research by offering and providing OMT to patients being managed for chronic pain.

Limitations

- While this was a retrospective analysis of patients, ongoing prospective study is recommended to show improvement in patient outcomes.
- Objective measures such as reduced MMEs do not provide a complete picture of pain management. Subjective measures such as pain perception have great importance but are hard to objectively measure.
- Accurate average length of time receiving opiates could not be obtained as the Oklahoma Bureau of Narcotics and Dangerous Drugs (OBNDD) only allows for records to be searched back to 4 years.
- It is unknown whether patients receiving OMT required fewer MMEs before or after OMT was added to their treatment regimen.
- It is unknown to what extent MME reduction was prioritized in both patient groups.
- There is limited published data on the efficacy of OMT for chronic pain.

Sources

- Centers for Disease Control and Prevention. (2021, March 17). Overview | Drug Overdose | CDC Injury Center.
 Retrieved November 11, 2021, from https://www.cdc.gov/drugoverdose/deaths/prescription/over view.html
- Hedrich, D., Alves, P., Farrell, M., Stöver, H., Møller, L., & Mayet, S. (2012). The effectiveness of opioid maintenance treatment in prison settings: a systematic review. *Addiction*, 107(3), 501–517. https://doi.org/10.1111/j.1360-0443.2011.03676.x
- Licciardone, J. C., & Gatchel, R. J. (2020). Osteopathic Medical Care With and Without Osteopathic Manipulative Treatment in Patients With Chronic Low Back Pain: A Pain Registry–Based Study. *Journal of Osteopathic Medicine*, 120(2), 64–73. https://doi.org/10.7556/jaoa.2020.016
- Licciardone, J. C., Schultz, M. J., & Amen, B. (2020).
 Osteopathic Manipulation in the Management of Chronic Pain: Current Perspectives. *Journal of Pain Research*, *Volume 13*, 1839–1847.
 https://doi.org/10.2147/jpr.s183170

Pet therapy reduces blood pressure in elderly (>65 years old) females: A preliminary report

INTRODUCTION

The increasing prevalence of hypertension within the United States is a major concern for health care professionals. The CDC reports almost half of adults within the United States have been diagnosed with hypertension¹. Research has shown that increased stress can lead to higher blood pressure and a higher risk for cardiovascular disease.¹ This fact is particularly concerning in the elderly population as social stressors, such as decreased social engagement and activity, can also increase their morbidity and mortality. Pet therapy has been shown to improve the social, psychological, and physical health of the elderly by helping fill this psychosocial gap.² Previous studies indicate that pets can decrease blood pressure results, but they tend to have small sample sizes and focus on pet ownership or long-term therapy. ³

OBJECTIVES

- ☐ To determine if short-term pet therapy interactions reduce blood pressure in elderly female assisted-living residents.
- ☐ To establish a protocol for elderly people who would benefit from pet therapy but cannot have a pet.

METHODS

Eight female volunteers currently living in an assisted living facility with unknown blood pressure consented to having their blood pressure taken twice. Blood pressure was measured manually before the encounter and after the encounter. All encounters consisted of a 15-minute visit with at least one of the investigators. However, the control group was not exposed to pet therapy whereas the experimental group was exposed to pet therapy.

PET THERAPY DOG- Cannoli



EXPERIMENTAL DESIGN OUTLINE



RESULTS

Preliminary Changes in Systole & Diastole Before & After an Encounter with or without Pet Therapy

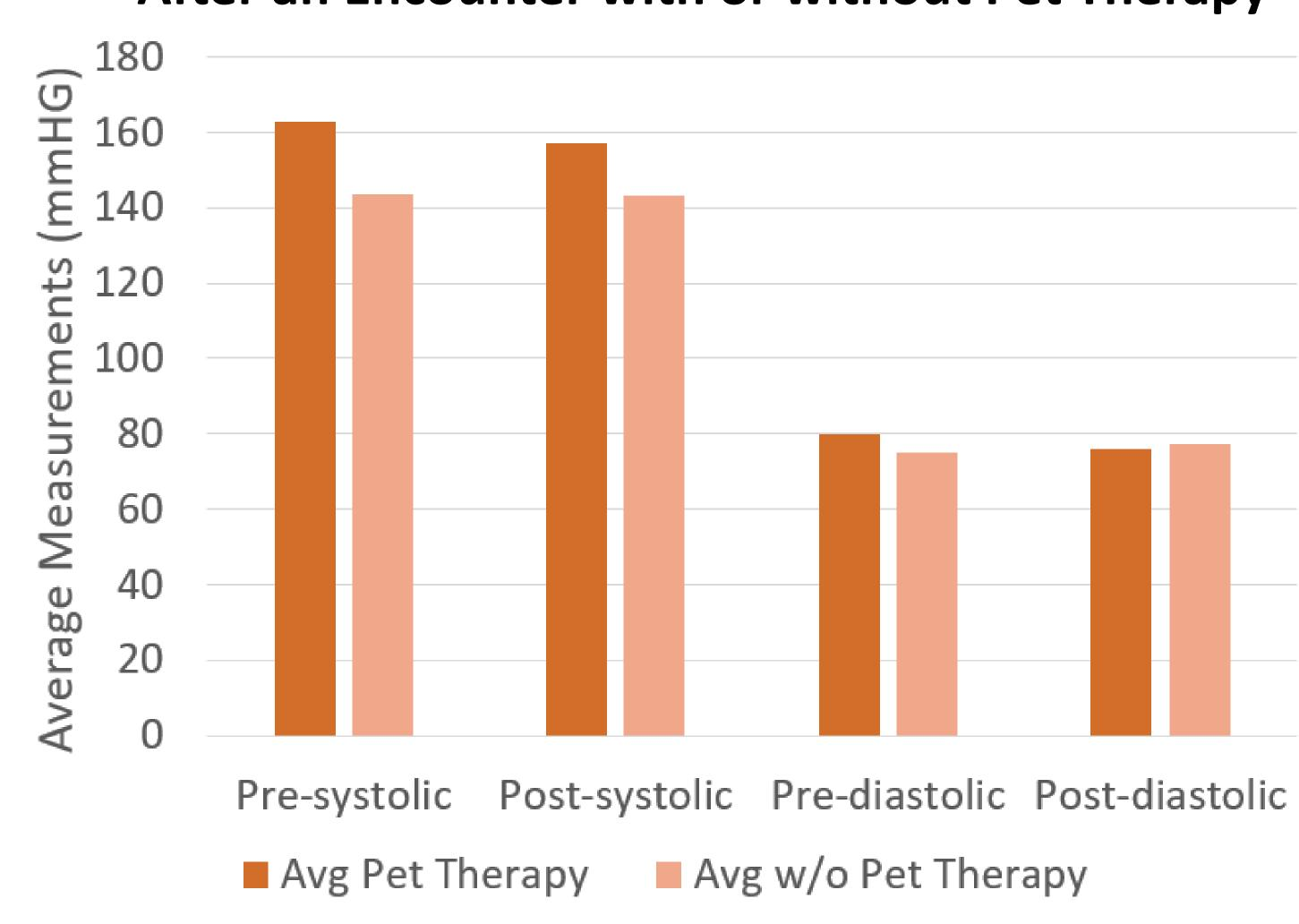


Figure 1. Average measurements in diastolic and systolic blood pressure before and after a 15-minute visit for both control and experimental groups.

Average Changes in Systole & Diastole Before & After an Encounter with or without Pet Therapy

	Pre-systolic	Post-systolic	Pre-diastolic	Post-diastolic
Avg Pet				
Therapy	162.6	157.0	79.8	76.0
Avg w/o Pet				
Therapy	143.7	143.3	75.0	77.3

Table 1. Numbers reflect the average changes in systolic and diastolic BP taken before and after a 15-minute visit for both control and experimental groups.

Number of Female Participants

of participants

w/ Pet Therapy

5

w/o Pet Therapy

3

Table 2. Initial number and sample size of participants in study.

CONCLUSION

Initial findings from this preliminary study of the effects of short-term pet therapy are promising.

- 15-minute visit with a therapy dog: systolic blood pressure decreased by 3.44%, diastolic blood pressure decreased by 4.76% compared to controls
- Findings confirm previous studies utilizing the use of animals in reducing stress in humans
- To our knowledge, this is the first study to investigate short-term (one visit) pet therapy on blood pressure in elderly females.
- This study may have a large impact on how medical professionals can better treat elderly patients

NEXT STEPS

For this project to succeed in all its goals, there are some things we hope to implement and keep in mind for gathering future data:

- Improvements: plan to utilize a stopwatch to decrease human error
- Implement an equal amount of both male and female participants
- Gather data from Native Americans for a comparison study (currently waiting for approval)
- Provide a larger sample size database to improve accuracy of results
- Incorporate participants from various nursing homes or elderly day centers

REFERENCES

- 1. Facts about hypertension. Centers for Disease Control and Prevention. https://www.cdc.gov/bloodpressure/facts.htm. Published September 27, 2021. Accessed November 11, 2021.
- 2. Allen K, Shykoff BE, and Izzo Jr. JL. Pet ownership, but no ace inhibitor therapy, blunts home blood pressure responses to mental stress. *Hypertension*. 2001;38(4):815-20. Accessed November 11, 2021.
- 3. Cherniack EP and Cherniack AR. The Benefits of Pets and Animal-Assisted Therapy to the Health of Older Individuals. *Curr Gerontol Geriatr Res*. 2014;2014:1-9. Doi: 10.1155/2014/623203.

ACKNOWLEDGEMENTS

We would like to thank Heritage Grove for their participation in this study.

Examination of homologies between Covid-19 vaccines and common allergens: the potential for T cell-mediated responses for allergic rhinitis and asthma.

INTRODUCTION

T-cell mediated antigen cross-reactivity between viruses and allergens is a relatively new area of study in clinical immunology; a discipline that may be particularly useful regarding the COVID-19 virus and the allereic response in humans.

It has previously been demonstrated that the COVID-19 virus shares protein sequences with common allergens like grass pollens, dust mites, and molds. Thus post-infection, COVID-19 oriented T-cells may provide a mediated immune response to these allergens. Similarly, vaccination against COVID-19 may play a role in protection against T-cell-mediated chronic inflammation in allergic disease.

OBJECTIVES

Our objective was to explore the potential overlap between the COVID-19 vaccines from Pfizer and Moderna and common allergens indexed through two known and reputable databases.


METHODS

Given the protective factor of COVID-19 vaccines against the virus and their mass distribution, our objective was to explore the potential overlap between the COVID-19 mRNA vaccines from PFizer-BioNtech and Moderna and known allergens indexed through the University of Nebraska's FARRP Allergen Protein Database (allergenonline.org) and the FASTA tool, using the BLOSUM 50 scoring matrix as previously published.5 Given the Codex Alimentarius Commission recommendation likelihood of cross-reactivity criteria, we reported allergens with 35% (or greater) similarity over segments of 80 amino acids (Criteria A) and those with short (8 or more amino acids) identical matches (Criteria B).

RESULTS

For the Pfizer vaccine, we identified 1 allergen meeting Criteria A, from pine nuts, and 6 that met Criterion B from Tufted Grass and Alternaria Alternata, the most common fungal allergen associated with asthma (Figure 1).6 For the Moderna vaccine, we found 7 allergens meeting Criteria A and 12 that met Criteria B. Allergens meeting Criteria A included Spreading Pellitory (grass), lipocalin from Guinea Pigs, ragweed, wheat endosperm, sesame, and dust mites. Allergens that met Criteria B were Kentucky Blue, Cat, and Timothy Grasses, and Penicillium Crustosum (mold; Figure 1). Both vaccines showed matching sequences (Criteria B) with perennial ryegrass (Table 1).

Figure 1. Allergens with 35% (or greater) similarity over segments of 80 amino acids (Criteria A)



0.00% 25.00% 5	0.00% 75.00%
Table 1. Allergens with ≥ 8 sequential amino acids match (Criteria B)
Common Allergen Name	GI Class
Moderna	
Mold (Cheese)	371537645
Hazel	29170509
Perennial Ryegrass	4416516, 6634467
Timothy Grass	345108717
Kentucky Bluegrass (KBG 31, 60, 41, clone 7.2)	113560, 113562, 539056, 113561
Orchard Grass, Cat Grass	14423124, 18093971
Yorkshire Fog/Tufted Grass	2266625
Pfizer	
Perennial Ryegrass	4416516
Yorkshire Fog/Tufted Grass	2266625
Fungal Allergen	1850540, 1173071, 5777795
Soil-Borne Fungus	19879657

CONCLUSION

Considering the homologous overlap of known allergens and the COVID-19 vaccines, an altered T-cell mediated immune response may be observed in allergic asthma and allergic rhinitis reaction after vaccination

SIGNIFICANCE OF FINDINGS

These results suggest that vaccination with the Pfizer-BioNtech and Moderna COVID-19 vaccines may contribute to T-cell cross-reactivity with allergens that impact allergic asthma and allergic rhinitis.

Further research should assess the clinical implications of COVID-19 vaccination on the severity and symptomatology of the allergic disease, in addition to natural viral infection.

- 1. Skevaki C, Hudemann C, Matrosovich M, et al. Influenzaderived peptides cross-react with allergens and provide asthma protection. *J Allergy Clin Immunol*. 2018;142(3):804-814.

 2. Shen ZT, Nguyen TT, Daniels KA, Welsh RM, Stern LJ. Disparate Epitopes Mediating Protective Heterologous Immunity to Unrelated Viruses Share Peptide—MHC Structural Features Recognized by Cross-Reactive T Cells. *The Journal of Immunology*. 2013;191(10):5139-5152.
- 3. Sewell AK. Why must T cells be cross-reactive? *Nat Rev Immunol*. 2012;12(9):669-677.
- 4. Balz K, Kaushik A, Chen M, et al. Homologies between SARS-CoV-2 and allergen proteins may direct T cell-mediate.
- SARS-CoV-2 and allergen proteins may direct T cell-mediated heterologous immune responses. *Sci Rep.* 2021;11(1):4792.
- Abdelmoteleb M, Zhang C, Furey B, et al. Evaluating potential risks of food allergy of novel food sources based on comparison of proteins predicted from genomes and compared to www.AllergenOnline.org. Food Chem Toxicol. 2021;147:111888.
- Salo PM, Arbes SJ Jr, Sever M, et al. Exposure to Alternaria alternata in US homes is associated with asthma symptoms. J Allerey Clin Immunol. 2006;118(4):892-898.

Intradermal scar injections for the treatment of neuropathic pain post fascial gunshot wound – *Case Report*

Abstract

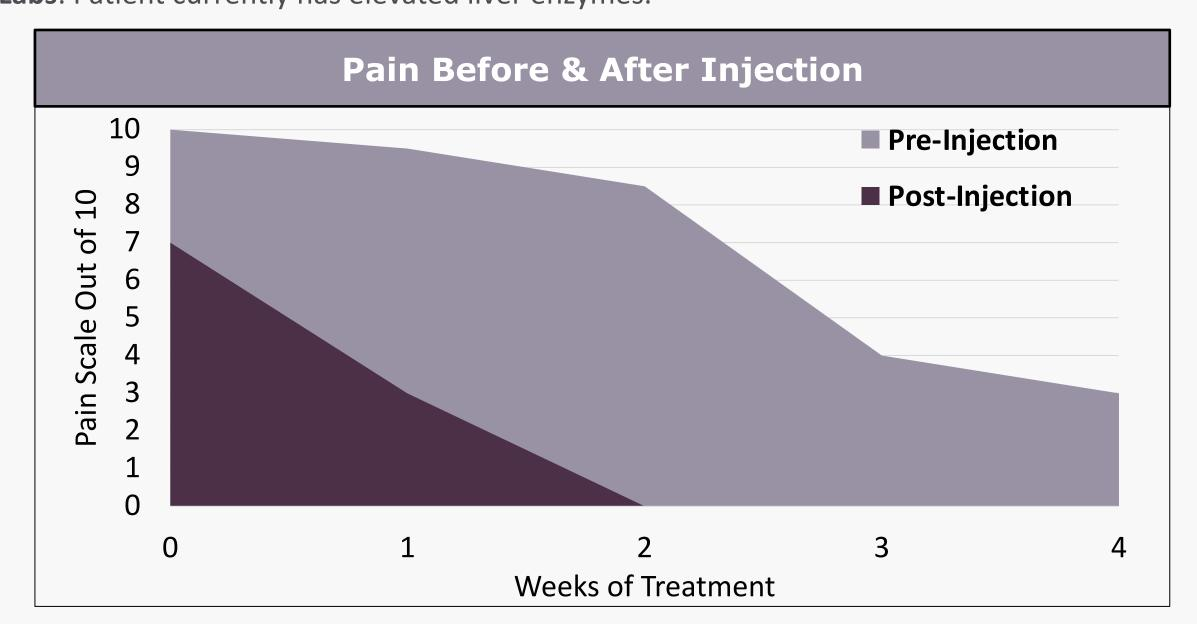
The successful use of intradermal lidocaine injections for neuropathic pain following traumatic injuries, such as a gunshot wound (GSW), has not been widely studied in literature.[1] A quick literature review demonstrates that similar surgical neurologic injury has commonly been recorded post mastectomy, hernia repair and thoracotomy.[2-4] Regardless of injury type, neuropathic pain from scars has minimal treatment options, often requiring patients to take strong pain medications. The purpose of this case study is to investigate the use of intradermal lidocaine injections as a viable option for traumatic neuropathic pain. We hypothesize that this therapeutic approach could not only help with pain, but also decrease narcotic use. In this case report, we have a 27-year-old female who presented with chronic atypical facial pain and migraines (3-4 per week) following a GSW 5.5 years prior. The patient was given intradermal lidocaine injections into her scars and frontalis muscle trigger points. Post-injection, she reported decreased pain (reported from a 10/10 to a 7/10) and noted a dramatic decrease in her narcotic use (typical use was 4-5 times per day) during the following week. After 4 weeks of treatment, the patient noted that her pain was now a 3/10, she has not had a migraine in recent weeks, and has not required narcotics. The downfall of such treatment is the possibility of a placebo effect. However, we feel this is contradictory due to our patient's decrease in narcotic use. We believe more research needs to be conducted into this therapeutic application.

Case Summary

Chief Complaint: Chronic burning facial pain and migraines

History: The patient presents with neuropathic pain and migraines following a GSW approximately 5.5 years ago. Attesting to this, she has had subsequent surgeries that led to the repair of a broken jaw, replaced left temporal mandibular joint, loss of hearing on the left side, left cheek plates, a cadaveric chin, and a right eyebrow raise. As a result to such surgeries and remaining bullet fragments, the patient accrued scars on her left forehead, left cheek, left posterior auricular area, left mandible, and right upper forehead above her hair line. The patient notes chronic pain predominantly on her right forehead scar, chronic migraines at her left temple occurring 3-4 times per week, and frontal branch fascial paralysis – all following the GSW. She has been on chronic oxycodone-acetaminophen for recurrent fascial pain, and rizatriptan and sumatriptan for her migraines.

Pertinent Labs: Patient currently has elevated liver enzymes.



Injection Treatment Course								
Week Number	CCs of lidocaine	Pain Pre- Injection*	Pain Post- Injection*					
0	7	10	7					
1	15	9.5	3					
2	10	8.5	0					
3	10	4	0					
4	10	3	0					





Discussion

It has been hypothesized that injecting local anesthetic into scar tissue and trigger points can not only improve neuropathic pain, but also help restore nerve sensation. In this case, we believe this was observed. Our patient's pain and migraines not only dramatically decreased – but her frontal nerve fascial paralysis was improved per the patient's perception. Additionally, our patient's migraines we no longer present following treatment. This is intriguing as lidocaine's half-life is approximately 2 hours. As such, one would not expect a fast-acting anesthetic to exert its effect for a prolonged period as witnesses in this case.

Due to decreased chronic pain, intradermal injections could help with the avoidance of narcotic use. Our patient chronically used oxycodone-acetaminophen 4-5 times per day. Subsequently, she had elevated liver enzymes. Oxycodone is metabolized by the livers CYP3A enzyme isoforms, while acetaminophen by the CYPE1 enzyme. Literature suggests the CYP3A isoforms may influence the metabolism of acetaminophen to a greater magnitude than previously understood.[5,6] Additionally, the possibility of abuse of oxycodone-acetaminophen puts patients at increased risk for acetaminophen induced hepatotoxicity. Ultimately, it is possible that the use of intradermal anesthetic injections could help with chronic pain and migraines due to traumatic neuropathic injury. If correct, a secondary effect would be decreased narcotic use. Attesting to our findings in this case, we believe more research needs to be conducted into this therapeutic application.

- 1. Fonseca, P. R., Gatto, B. E., & Tondato, V. A. (2016). Post-trauma and postoperative painful neuropathy. Revista Dor, 17. https://doi.org/10.5935/1806-0013.20160050
- 2. Gottrup H, Andersen J, Arendt-Nielsen L, Jensen TS. Psychophysical examination in patients with post-mastectomy pain. Pain 2000;87(3):275-84.
- 3. Rogers ML, Henderson L, Mahajan RP, Duffy JP. Preliminary findings in the neurophysiological assessment of intercostal nerve injury during thoracotomy. Eur J Cardiothorac Surg. 2002;21(2):298-301.
- 4. Jääskeläinen SK, Teerijoki-Oksa T, Virtanen A, Tenovuo O, Forssell H. Sensory regeneration following intraoperatively verified trigeminal nerve injury. Neurology. 2004;62(11):1951-7.
- 5. Raucy JL, Lasker JM, Lieber CS, et al. Acetaminophen activation by human liver cytochromes P4502E1 and P450IA2. Arch Biochem Biophys 1989;2:270–83.
- . Snawder JE, Row AL, Benson RW, et al. Loss of CYP2E1 and CYP1A2 activity as a function of acetaminophen dose: relation to toxicity. Biochem Biophys Res Commun 1994;203:532–9

Latinas, osteoarthritis, and a language barrier for care:

An analysis of the Behavioral Risk Factor Surveillance System.

INTRODUCTION

- Osteoarthritis (OA) is a very prominent musculoskeletal disorder that affects approximately 303 million people worldwide.^{1,6}
- Numerous studies have shown language barriers interfere with the ability of Spanish speakers to communicate their pain symptoms to non-Spanish speaking physicians.^{2,3,5,7}
- The challenge that language barriers present to the Latina population in regards to the diagnosis and treatment of osteoarthritis remain largely unknown.

RESEARCH QUESTION

 Does a language barrier play a role in the diagnosis and treatment of OA in Latina women?

METHODS

- We analyzed data from the CDC's Behavioral Risk Screening and Surveillance System, combining the 2017-2020 cycles using sampling weights provided by BRFSS, adjusted for multiple cycles.
- To distinguish language groups, we assessed what version of the survey was submitted—English or Spanish.
- Next, we calculated prevalence estimates for arthritis diagnosis, limitations, and joint pain (ranged 0-10) and tested for associations between language groups and by age (40+ and 65+).

RESULTS

- Among Latinas aged 40+, the odds of being diagnosed with OA were lower for Spanish-speaking women than English speaking; however, among those 65+, there was no significant association (Table).
- Spanish speaking Latinas 65+ were more likely to report being limited by pain than the English speaking group (Table).
- Differences in pain score between Spanish and English speaking groups were statistically significant for the 40+ (t = 5.25. p < .001) and 65+ age ranges (t=5.27, p < 0.001; Figure).

Average Arthritis Pain score (1-10) among English and Spanish Speaking Latinas



Table 1. Arthritis and symptoms among lating women 40+ years and 65+ years and over

I. Arthritis and sympt	oms among latina w	omen 40+ years a	and 65+ years and o	over.		
Women 40+			Women 65+			
English Speaking	Spanish Speaking	Odds Ratio	English Speaking	Spanish Speaking	Odds Ratio	
N, (%)	N, (%)	(95%CI)	N, (%)	N, (%)	(95%CI)	
you been told you ha	eve arthritis?					
1646975 (18.91%)	1587645 (18.23%)	.89 (.8198)	608658 (23.6%)	770928 (29.89%)	1.11 (.95-1.30)	
ed because of sympto	oms					
361314 (24.37%)	390020 (26.31%)	1.08 (.89-1.30)	115223 (18.26%)	174318 (27.62%)	1.43 (1.09-1.87)	
tis affects ability to	work					
314868 (21.55%)	338956 (23.2%)	1.09 (.91-1.33)	91227 (14.87%)	118501 (19.31%)	1.12 (.84-1.50)	
,	English Speaking N, (%) You been told you ha 1646975 (18.91%) d because of sympte 361314 (24.37%) tis affects ability to	#Women 40+ English Speaking Spanish Speaking N, (%) N, (%) Fou been told you have arthritis? 1646975 (18.91%) 1587645 (18.23%) Ed because of symptoms 361314 (24.37%) 390020 (26.31%) Itis affects ability to work	Women 40+ English Speaking N, (%) Spanish Speaking N, (%) Odds Ratio N, (%) (95%CI) Vou been told you have arthritis? 1646975 (18.91%) 1587645 (18.23%) .89 (.8198) vd because of symptoms 361314 (24.37%) 390020 (26.31%) 1.08 (.89-1.30) tis affects ability to work	Women 40+ English Speaking N, (%) Spanish Speaking N, (%) Odds Ratio (95%CI) English Speaking N, (%) No ubeen told you have arthritis? 1646975 (18.91%) 1587645 (18.23%) .89 (.8198) 608658 (23.6%) Ad because of symptoms 361314 (24.37%) 390020 (26.31%) 1.08 (.89-1.30) 115223 (18.26%) tis affects ability to work	English Speaking Spanish Speaking Odds Ratio English Speaking Spanish Speaking N, (%) N, (%) (95%CI) N, (%) N, (%) No been told you have arthritis? 1646975 (18.91%) 1587645 (18.23%) .89 (.8198) 608658 (23.6%) 770928 (29.89%) Ad because of symptoms 361314 (24.37%) 390020 (26.31%) 1.08 (.89-1.30) 115223 (18.26%) 174318 (27.62%) tis affects ability to work	

CONCLUSION

- Our study shows that Spanish speaking Latina women who are 40+ are less likely to be diagnosed with OA.
 Spanish speaking Latinas 40+ and 65+ groups
- reported a higher average joint pain.

 Results from this study shed light on the fact that
- language barriers have a major effect on the quality of holistic healthcare that osteopathic physicians are required to provide.⁴

SIGNIFICANCE OF FINDINGS

- Language barriers pose a threat to the long term health outcomes of the Latina population.
- There is a gap in adequate treatment following the diagnosis which is represented by reports of higher intensity pain.
- Implementing translators in all medical settings can lessen the adverse outcomes that result from language barriers. ⁴

REFERENCES

1. Global, regional, and national incidence, prevalence, and years lived with disability for 354 diseases and injuries for 195 countries and termines; 1990-2017 a systematic analysis of the Clobal Hallbard of Disease Study 2017 Lance 2018, 392-1990-1599.

2. Im. E. O., Lee, S. H., Liu, Y., Liu, P. B. L. Cessaria, all, all, a. Cleb. of Topfor A national peaks from part of the contemporary of the contempo

Asthma medications in schools:

A cross-sectional analysis of the Asthma Call Back Survey

INTRODUCTION

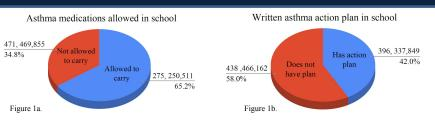
- Asthma is the most common childhood chronic disease in the United States, with over 7.1 million children currently diagnosed. Moreover, one-third of those diagnosed with asthma in the US are children. 1,6
- Quality treatment of complex conditions, such as asthma, requires appropriate patient screening and education. 1,3
- Long-term goals of asthma management include achieving symptom control, maintaining a normal activity level, and minimizing risk of asthma-related mortality, exacerbations, persistent airflow, and side-effects of treatment.^{1,3,5}

RESEARCH QUESTION

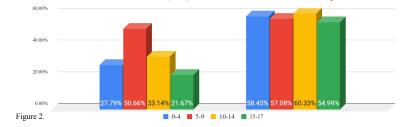
- Our objective was to analyze the amount of children with asthma permitted to carry medications in school and to assess the prevalence of children with an asthma action plan in school.

METHODS

- Using the CDC's 2017 & 2018 BRFSS Asthma Call Back Survey for children, we assessed the prevalence of children in school that are allowed to carry medication and if they had an asthma action plan.
- We included only children who were *in school* and were reported to *currently have asthma*, ranging in age from 0-17 in BRFSS defined *age groups* show in Figure 2..
- We assessed if there was a difference in allowance of asthma medication in schools or having asthma action plans based on *urbanicity* (rural vs. metro area).



Age groups of children with asthma whose school did not allow children to carry their medication with them (Left) and did not have an asthma action plan.



SIGNIFICANCE OF FINDINGS

- Improving asthma control status positively impacts school absenteeism, academic success, and quality of life. These factors are further elevated with increased levels of asthma control, school environmental conditions, and teacher knowledge of student's condition.⁹
- Establishing relationships between schools, healthcare students, and physicians is essential for effective asthma management plan implementation, especially in the educational setting. ^{4,7}
- Implementing protocols for stock albuterol to be supplied in schools increases access to medication for children who are not permitted to carry it.⁸
- The Osteopathic Principles and Practices should guide an osteopathic physician's asthma management plan through the understanding that the body is a unit of mind, body, and spirit; capable of self-regulation, self-healing, and self-maintenance once that unity is restored.

Results

- Nearly 35% of students reported that they were not allowed to carry asthma medications (Figure 1a) and 58% did not have a written asthma action plan (Figure 1b).
- Reported urbanicity was not significantly associated with either medication access at school (P=.46) or having an action plan (P=.57).
- Further, nearly 51% of children ages 5 9 and 33% of children ages 10-14 were unable to carry medications at school (Figure 2).

CONCLUSION

- More than one-third of students were not permitted to carry asthma medications and nearly 3 out of 5 did not have a written asthma action plan.
- These findings indicate the need for both access to medication in schools in addition to written action plans to improve asthma management in school.

REFERENCES

 Banda, E., Persky, V., Chisum G., Damitz, M., Williams, R., & Turyk, M. (2013). Exposure to home and school environme triggers and asthma morbidity in Chicago funct-city children. Pediatric Allexy and Immunology (24), 734-741. d 10.1111/jai.1216.

Hers, L. G., O'Leay, R. A. O'Leay, N. A. A Yakasta, J. M. (20)0. Humois annue fare and activation among streetics.
 Hers, L. G., O'Leay, R. A. O'Leay, N. A. A Yakasta, J. M. (20)0. Humois annue fare and activation among streetics.
 Hers, J. G. (20)1. Humois annue fare an

 Lemanske, Robert E. 7r. et al. Octation and Inglescentration of SAMPROTMA. A School-Based Mirting Manageme Program. The Jurnal of Allergy and Clinical Immunologye vol. 438, no. 3, 88pt. 2016, pp. 7112doi:10.1016/j.jac.2016.06.015.
 Marshatts, S. R. 2011. Evidence based public beath practice Brief introduction. Journal of Management Institute.

Marlandia, S.F. (2013). Revenue one open pione neural practice. Brief introduction. Journal of Available on Medical Conference on the Conference of the Conference on the Conferenc

c%20sdhmaxsource=search_resultx.selectedTitle=2-150&usage_type=default&display_rank=2
7. McClure, Natasha, et al. "Using Academic Community Partnerships to Improve Asthmac2 re in Elementary Schools with Linited School Naues Services," The Journal of School Health, vol. 90, no. 2, feb. 2020, pp. 158-61, doi:10.1111/josh.12859.

Limited School Naise Services. The Journal of School Health, vol. 90, no. 2, Feb. 2020, pp. 158–61, doi:10.1111/josh.18. Voleman, Anna, et al. Finarting Access for Albaterol in Schools: Form Policy to Implementation. An ATS AANMA/ALA/NASN Policy Statement. American Journal of Respirators and Critical Care Medicine, vol. 204

Sept. 2021, pp. 508–22, doi:10.Tf64/recm.202106-1550ST.

9. Toyran, M., et al. Asthma Control Affects School Absence, Achievement and Quality of School Life: a Multicenter S

 Toyran, M., et al. "Asthma Control Affects School Absence, Achievement and Quality of School Life: a Multicenter'St Allergologia et Immunopathologia, vol. 48, no. 6, Elsevier España, S.I.U, 2020, pp. 54 https://doi.org/10.1016/j.aller.2020.05.005.

Analysis of the Evidence Underpinning the American Academy of Orthopedic Surgeons Knee Osteoarthritis Clinical Practice Guidelines

INTRODUCTION

Clinical Practice Guidelines (CPGs) are important tools which support decisionmaking by clinicians in patient management and are be based upon a comprehensive review of available literature. Because these guidelines have wide-reaching implications in patient care, these CPGs should be critically appraised to ensure their recommendations adhere to high-quality standards of reporting. This study aimed to assess the quality and completeness for RCTs used to support two CPGs published by the American Academy of Orthopedic Surgeons (AAOS) for (1) surgical and (2) non-surgical management of osteoarthritis of the knee.

METHODS

We evaluated the completeness of reporting for each item on the Consolidated Standard of Reporting Trials (CONSORT) 2010 checklist for all RCTs included in our analysis. Screening and extraction of RCTs included in our study was conducted in a double-masked fashion. We then evaluated the percent adherence of RCTs according to the CONSORT 2010 checklist criteria. We conducted a multiple regression analysis assessing CONSORT adherence against characteristics of the included studies (i.e. type of intervention, funding source, etc.).

Characteristics of the included clinical practice guidelines					
Clinical Practice Guideline	Year of Publication	Geographical Region	References per Guideline	RCT's per Guideline	RCT as a Proportion of All Studies Cited by CPG
Surgical Management of Osteoarthritis of the Knee	2015	United States	220	162	73.64%
Treatment of Osteoarthritis of the Knee	2013	United States	223	193	86.55%
Date Range:	2013-2015	Totals:	443	355	80.1%

Unadjusted model

coefficient, (SE) t-value

Consort

Standardized

Coefficients

t-Value

Consort

coefficients, (SE)

Multiple-Regression Analysis of Clinical Trial Publication Characteristics

No. (%) of

		Type of intervention									
		Device	17, (9.5)	1 (Ref)	1 (Ref)	-	1 (Ref	1 (Ref)	-	-	
		Drug	78, (43.6)	3.23, (4.0)	0.79	0.429	2.48, (3.5	59) 0.08	0.69	0.491	
		Surgical	34, (19.0)	-7.35, (4.53)	-1.62	0.107	-5.59, (4.	01) -0.14	-1.39	0.165	
		Combo/Other	50, (27.9)	4.66, (4.28)	1.09	0.278	3.02, (3.7	75) 0.09	0.81	0.421	
		Publication Year									
		Before 2010	112, (62.6)	1 (Ref)	1 (Ref)	-	1 (Ref	1 (Ref)	-	-	
		After 2010	67, (37.4)	5.9, (0.02)	2.46	0.015	5.61, (2.2	21) 0.17	2.54	0.012	
		Funding									
		No Funding Received	13, (7.3)	1 (Ref)	1 (Ref)	-	1 (Ref	1 (Ref)	-	-	
	2 AAOS CPGs	No Funding Statement	64, (35.8)	0.67, (4.23)	0.16	0.875	-2.81, (4.	11) -0.09	-0.68	0.495	
	for Osteoarthritis of the Knee	Industry/Private	44, (24.6)	15.02, (4.39)	3.42	0.001	11.78, (4.	28) 0.32	2.75	0.007	
	Surgical Management of Osteoarthritis of the Knee Treatment of Osteoarthritis of the Knee	Other	58, (32.4)	16.34, (4.27)	3.83	0	11.66, (4.	35) 0.35	2.68	0.008	
		COI statement									
Screening of		No	87, (48.6)	1 (Ref)	1 (Ref)	-	1 (Ref	1 (Ref)	-	-	
PG Reference Sections		Yes	92, (51.40)	6.81, (2.30)	2.95	0.004	5.06, (2.1	2) 0.16	2.39	0.018	
	443 total references included in CPGs	88 references excluded as non-RCT study design	Summary o	f CONSORT C	omplete	eness Sc	ores for A	AOS Clinical Pra	ctice Gu	iidelines	
	_ 355 total RCTs				CPG 1	(Non-S	urgical)	CPG 2 (Surgical)	To	otal	
	extracted from the CPGs	176 references excluded	Total Perco Mean (SD)	ent Complete, *	73	.65, (12.	.49)	62.87, (17)	68.47,	(15.74)	
Randomization		after power analysis randomization	*Total percent complete based on score/total for each RCT.								
	179 RCTs included in final sample for CONSORT assessment										

RESULTS

A representative sample of 179 RCTs were assessed for adherence to CONSORT criteria. The overall adherence was 68.5% with significant differences between those published prior to and since the development of the 2010 CONSORT guidelines (p=0.0205). We also found that RCTs receiving funding from Industry/Private sources showed more complete adherence than RCTs which reported receiving no funding (p=0.008). We found that RCTs cited in the CPGs often failed to adequately report methods for randomization and blinding according to the standards set forth by CONSORT 2010 guidelines. Finally, studies that included a Conflict-of-Interest statement had significantly higher CONSORT adherence (p=0.018).

CONCLUSION

We found suboptimal CONSORT adherence for RCTs cited in AAOS CGPs for management of osteoarthritis of the knee. Therefore, the AAOS CPGs are out of date and lack high quality reporting of evidence. It is important that the evidence used to guide clinical decision-making be of the highest quality in order to optimize patient outcomes. For clinicians to confer the greatest benefits to their patients, CPGs should provide the totality of evidence and emphasize emerging high quality RCTs to ensure up-to-date, evidence-based clinical decision making.

Evaluating Reporting of Patient Reported Outcomes in Randomized Controlled Trials Regarding Inflammatory Bowel Disease: a Methodological Study

INTRODUCTION

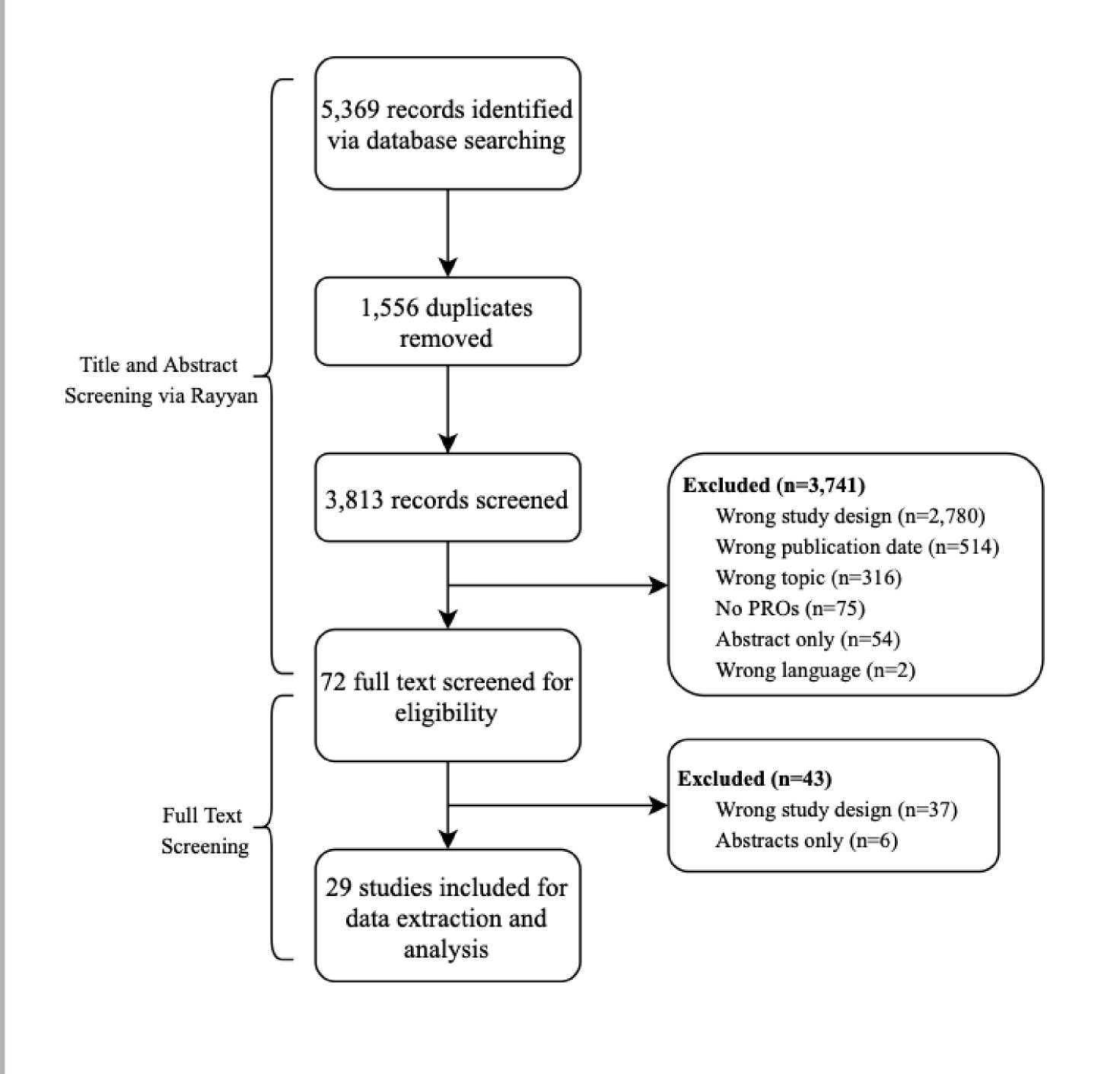
Patient-reported outcomes in randomized controlled trials pertaining to inflammatory bowel disease are important in identifying patients' perspective of treatment. Incompletely reported patientreported outcomes within trials could misrepresent information for clinicians, and may contribute to treatment which lacks accommodation of patient input. Our study evaluates completeness of reporting of patient-reported outcomes and risk of bias to identify how well trialists are adhering to known resources for trials.

METHODS

We used MEDLINE, Embase, and the Cochrane Central Register of Controlled Trials to identify eligible trials from 2006-2020 with at least one patient-reported outcome measure related to inflammatory bowel disease. The trials were screened in duplicate using Rayyan. We then compared trial completion of reporting to the CONSORT-PRO adaptation, and assessed risk of bias using the Cochrane Collaboration RoB 2.0 Tool. To measure trial and reporting characteristics, we performed bivariate regression analyses.

Characteristic	Total 29 (100)	Coef. (SE)	t	P
Vear of publication, No. (%)				
< 2014	8 (27.59)	1 (Ref)	-	-
≥ 2014	21 (72.41)	15.89, (6.95)	2.29	0.03
Intervention of RCT, No. (%)				
Device	1 (3.45)	1 (Ref)	-	-
Diet	1 (3.45)	44.76, (22.18)	2.02	0.054
Drug	24 (82.76)	14.98, (16.01)	0.94	0.358
Гherapy	3 (10.34)	41.19, (18.11)	2.27	0.032
Includes COI statement, No. (%)				
No statement	6 (20.69)	1 (Ref)	-	-
Reports COI	9 (31.03)	-0.86, (9.38)	-0.09	0.928
Reports No COI	14 (48.28)	9.9, (8.68)	1.14	0.265
Journal Requirement of Reporting Guidelines, No. (%)				
Not Mentioned	2 (6.9)	1 (Ref)	-	-
Recommended	14 (48.28)	1.94, (14.07)	0.14	0.891
Required	13 (44.83)	2.66, (14.14)	0.19	0.852
Mention of CONSORT or CONSORT-PRO within RCI	T, No. (%)			
No	29 (100)	1 (Ref)	-	
Yes	0 (0)	-	-	
PRO as a primary or secondary outcome, No. (%)	,			
Primary	7 (24.14)	1 (Ref)	-	-
Secondary	22 (75.86)	-15.55, (7.35)	-2.12	0.044
Overall ROB, No. (%)				
High	5 (17.24)	1 (Ref)	-	-
Some Concerns	16 (55.17)	-6.26, (9.09)	-0.69	0.497
Low	8 (27.59)	6.18, (10.11)	0.61	0.546
Length of PRO Follow-up				
3 months or less	21 72.41	0, (0.02)	0.04	0.968
3+ to 6 months	5 17.24	-11.29, (8.97)	-1.26	0.219
5+ months to 1 year	3 10.34	2.76, (11.12)	0.25	0.806
1 years +	0, (0)	-	-	-
Sample size				

Figure 1:



		y Outcome 24.14)		ry Outcome (75.86)	Total 29 (100)	
	Complete	Not Complete	Complete	Not Complete	Complete	Not Complete
CONSORT-PRO item	n (%)	n (%)	n (%)	n (%)	n (%)	n (%)
ntroduction						
P1b. Abstract—PRO as primary/secondary endpoint*	7 (100)	0 (0)	10 (45.45)	12 (54.55)	17 (58.62)	12 (41.38)
a. Rationale for including PRO endpoint (1)	4 (57.14)	3 (42.86)	7 (31.82)	15 (68.18)	11 (37.93)	18 (62.07)
P2bi. PRO hypothesis present (0.5)	0 (0)	7 (100)	2 (9.09)	20 (90.91)	2 (6.9)	27 (93.1)
P2bii. PRO domains in hypothesis (0.5)	0 (0)	7 (100)	0 (0)	22 (100)	0 (0)	29 (100)
Methods						
P6ai. Evidence of PRO instrument validity	7 (100)	0 (0)	19 (86.36)	3 (13.64)	26 (89.66)	3 (10.34)
P6aii. Statement of the person completing the questionnaire	5 (71.43)	2 (28.57)	9 (40.91)	13 (59.09)	14 (48.28)	15 (51.72)
P6aiii. Mode of administration (paper, e-PRO)	0 (0)	7 (100)	1 (4.55)	21 (95.45)	1 (3.45)	28 (96.55)
P7a. How sample size was determined (not required unless PRO is a primary endpoint)*	5 (71.43)	2 (28.57)	-	-	5 (71.43)	2 (28.57)
P12a. Statistical approach for dealing with missing data (imputation, exclusion, other)	1 (14.29)	6 (85.71)	4 (18.18)	18 (81.82)	5 (17.24)	24 (82.76)
Results						
3ai. Report no. questionnaires submitted/available for analysis at baseline	3 (42.86)	4 (57.14)	12 (54.55)	10 (45.45)	15 (51.72)	14 (48.28)
3aii. Report no. questionnaires submitted/available for analysis principle time point for analysis	2 (28.57)	5 (71.43)	8 (36.36)	14 (63.64)	10 (34.48)	19 (65.52)
5. Demographics table includes baseline PRO	6 (85.71)	1 (14.29)	20 (90.91)	2 (9.09)	26 (89.66)	3 (10.34)
6. Number of pts (denominator) included in each PRO analysis	1 (14.29)	6 (85.71)	7 (31.82)	15 (68.18)	8 (27.59)	21 (72.41)
7ai. PRO results reported for the hypothesised domains and time point specified in the hypothesis—OR—reported for each domain of the PRO questionnaire if no PRO hypothesis provided	2 (28.57)	5 (71.43)	4 (18.18)	18 (81.82)	6 (20.69)	23 (79.31)
7aii. Results include confidence interval, effect size or some other estimate of precision	7 (100)	0 (0)	18 (81.82)	4 (18.18)	25 (86.21)	4 (13.79)
8. Results of any subgroup/adjusted/exploratory analyses	5 (71.43)	2 (28.57)	6 (27.27)	16 (72.73)	11 (37.93)	18 (62.07)
Discussion						
P20. PRO study limitations	7 (100)	0 (0)	16 (72.73)	6 (27.27)	23 (79.31)	6 (20.69)
P21. Implications of PRO results for generalizability, clinical practice	4 (57.14)	3 (42.86)	8 (36.36)	14 (63.64)	12 (41.38)	17 (58.62)
	6 (85.71)	1 (14.29)	7 (31.82)	15 (68.18)	13 (44.83)	16 (55.17)

Cable 2. Completion of CONSORT-PRO Checklist by Primary and Secondary Outcome Designation

RESULTS

Among a sample of 29 trials, the mean completion percentage for CONSORT-PRO was 46.77%. We found patient-reported outcomes as a secondary outcome had significantly lower CONSORT-PRO reporting (p<0.05). In addition, percent completeness of reporting was significantly higher with both a 'therapy' intervention, and trials published following the development of CONSORT-PRO (p<0.05).

CONCLUSION

Incomplete patient-reported outcome reporting is common in trials focused on inflammatory bowel disease. This suboptimal reporting indicates the need for adherence to reporting guidelines. Trialists should use the CONSORT-PRO checklist, as endorsed by PROTEUS, to assess their studies in order to enhance reporting adherence.



Otolaryngology Journal Data-sharing Policies: Adherence to the FAIR principles

Introduction

Contemporary medical research is in a reproducibility crisis with over 70% of researchers reporting having an inability to reproduce results from a previous experiment and over 50% having failed to reproduce their own past experiment(1,2). A solution of interest is the FAIR principles, widely considered the standard of excellence with regards to research data sharing. Emphasizing Findability, Accessibility, Interoperability, and Reusability in data sharing policies is essential to practicing replicable science and advancing scientific understanding (3). The study aims to evaluate adherence to the FAIR principles across top active ENT journals to analyze the current state of data sharing and transparency in the field of Otolaryngology.

Methods

Data sharing policies were extracted and indexed among 111 ENT journals as ranked by Scimago based on SJR and h-index. A total of 100 ENT journals were included in our sample for analysis (Figure 1). The data extracted from each journal website included information relevant to adherence to the FAIR principles for scientific data management and stewardship. Each journal was evaluated for its adherence with respect to findability, accessibility, interoperability, and reusability of research (meta)data. Comprehensive data sharing policies were often non-localized on journal websites, requiring a holistic approach to data collection on the website. All extraction and screening was performed in a duplicate and blinded manner.

Results

Data Sharing Policy

77 Yes, specified by Journal

55 Yes, specified by Journal

74 Yes, specified by Journal

67 Yes, specified by Journal

87 Yes, specified by Journal

4 Yes, specified by Journa

44 Yes, specified by Journa

30 Yes, specified by Journa

65 Yes, specified by Journal
5 Yes, specified by Journal

69 Yes, specified by publish

7 Yes, specified by Journal

26 Yes, specified by Journa

67 Yes, specified by Journa

34 Yes, specified by publishe

46 Yes, specified by Journal

9 Yes, specified by Journa

19 Yes, specified by Journal

39 Yes, specified by publish

96 Yes, specified by Journa

73 Yes, specified by Journa

73 Yes, specified by Journal

60 Yes, specified by Journal

18 Yes, specified by Journal

116 Yes, specified by Journal

9 Yes, specified by Journa

14 Yes, specified by Journal

44 Yes, specified by Journa

7 Yes, specified by Journal

17 Yes, specified by Journa

83 Yes, specified by Journal

142 Yes, specified by Journa

26 Yes, specified by Journal

19 Yes, specified by Journal

3 Yes, specified by Journal

83 Yes, specified by Journal

53 Yes, specified by Journal

4 Yes, specified by Journal

7 Yes, specified by Journal

53 Yes, specified by published

61 Yes, specified by Journal

8 Yes, specified by Journal

0.612 39 Yes, specified by Journal

1.431 121 Yes, specified by Journal

0.746 30 Yes, specified by Journa

1 Yes, specified by Journal

Acta Oto-Laryngologica

Acta Otorhinolaryngologica Italica

rchives of Craniofacial Surgery

udiology and Neurotology Extra

Annals of Otology, Rhinology and Laryngology

ndian Journal of Otolaryngology and Head and Neck Surgery

lournal of Laryngology and Otology

ournal of Otolaryngology - Head and Neck Surgery

ledicina Oral, Patología Oral y Cirugía Bucal

oral and Maxillofacial Surgery Cases

Orthodontics and Craniofacial Research

Itolaryngologic Clinics of North America

Oral Science International

Otorhinolaryngology Clinics

Practica Otologica, Supplement

eech, Language and Hearing

estnik Oto-Rino-Laringologi

Revue de Laryngologie Otologie Rhinologie


Operative Techniques in Otolaryngology - Head and Neck Surgery

A total of 79/100 (79%) ENT journals specified a data-sharing policy provided by the publisher or the journal itself. Twenty-one (21%) ENT journals did not provide a data-sharing policy (Table 1). A total of 72/79 (91%) ENT journal data sharing policies specified that data should be assigned globally unique and persistent identifiers. There were 65/79 (82%) ENT journal data-sharing policies that mentioned data should be described with rich metadata. A total of 58/79 (73%) journal policies explained that clinical trial data must be shared. Seventy-two (91%) ENT journal data sharing policies confirmed the protection of confidentiality in patients. There were 74/79 (96%) ENT journal policies that mentioned data is registered or indexed in a searchable resource. Fifty-three (67%) ENT journal policies expressed that data should be retrievable by their identifier using a standardized communication protocol. With regards to methods of sharing data, 64/79 (81%) ENT journal policies recommended uploading to an online repository. Fifty-one (65%) policies specified the upload of data to a clinical trial registry. There were 5/79 (6%) policies that explicitly specified data is available upon request to the corresponding author. All 79/79 (100%) journal policies recommended data sharing. Lastly, 56/79 (71%) ENT journal policies outlined that data are richly described with a plurality of accurate and relevant attributes.

Figure 1: Sample Breakdown Otorhinolaryngology Journals as ranked by Scimago (N=111)Otorhinolaryngology Otorhinolaryngology Journals Excluded Journals Included (N=11)(N=100)Policy is specified Excluded due to No Policy specified Policy is specified Excluded due to discontinuation of by Publisher of by Journal or by Journal language Publisher Journal Journal (N=74)(N=6)(N=5)(N=21)(N=5)

Conclusion

Our sample may not be completely representative due to feasibility, as policies are influenced by a variety of sources and our study was limited to information provided on journal websites. While all 79 ENT journal policies recommended data-sharing, there were still clear insufficiencies and limitations evident in the sharing of ENT research (meta)data. Otolaryngology is reliant on high caliber clinical research to guide patient care and direct medical decision making. The proper, widespread sharing of research data and methods is imperative to the quality, reproducibility, and progress of the field. These gaps in data-sharing demonstrate the need for ENT journal editors to consider strictly following the FAIR principles.



- (1) Baker, M. 1,500 scientists lift the lid on reproducibility. *Nature* 533, 452–454 (2016).
- (2) Stupple, A., Singerman, D. & Celi, L.A. The reproducibility crisis in the age of digital medicine. *npj Digit. Med.* 2, 2 (2019).https://doi.org/10.1038/s41746-019-0079-z
- (3) Wilkinson, M. D. *et al.* The FAIR Guiding Principles for scientific data management and stewardship. *Sci. Data* 3:160018 doi: 10.1038/sdata.2016.18 (2016)

Evaluation of Industry Relationships Among Authors of Systematic Reviews and Meta-analyses Regarding Ménières Disease.

Background

Systematic reviews (SR) and meta-analyses (MA) are frequently used in the formation of clinical practice guidelines and ultimately treatment recommendations. As such, undisclosed industry ties in SRs and MAs introduce bias into the foundation of treatment guidelines potentially leading to poor recommendations. The purpose of this study was to quantify the presence of conflicts of interest (COI) in SRs and MAs of Ménières disease treatment and identify any related secondary characteristics of these articles.

Methods

A cross-sectional approach was used on May 28, 2020, to search the MEDLINE and Embase databases from their inception. To meet inclusion criteria, a study must be a SR or MA pertaining to a head-to-head treatment comparison for Ménières disease. Studies must be reported in English and published between September 1, 2016 and June 2, 2020. Data extraction was conducted in a masked, duplicate fashion and included: favorability of study results/discussion, presence of author on the Open Payments Database, Pro Publicas Dollars for Profs, Google Patent, and the United States Patent and Trademark Office (USPTO) and the accuracy of COI disclosure in the included study. A risk of bias assessment was subsequently performed on the included studies according to the Cochrane Collaboration risk of bias assessment criteria.

. Systematic review characteristics		
Characteristic	Form Response	N (%)
	Otology & neurotology : official publ	4 (30.77)
	Medwave	2 (15.38)
	Otolaryngology - Head and Neck Surger	2 (15.38)
Tananal	Acta Oto-Laryngologica	1 (7.69)
Journal (n= 13)	Auris Nasus Larynx	1 (7.69)
` ,		
	Cochrane Database of Systematic Reviews	1 (7.69)
	European Archives of Oto-Rhino-Laryng	1 (7.69)
	The journal of international advanced	1 (7.69)
	No COI found	49 (79.03)
Accuracy of author COI disclsoure statement	All COI completely disclosed in systematic review	1 (1.61)
(n=62)	711 COT completely disclosed in systematic review	1 (1.01)
	Incomplete COI disclosure (found to have disclosed and undisclosed)	1 (1.61)
	All COIs were undisclosed	11 (17.75)
	No COI found	42 (85.71)
	All COIs were undisclosed	5 (10.2)
		- (
Total Number of Authors (n=49)	Incomplete COI disclosure (found to have disclosed and undisclosed)	1 (2.04)
	All COI completely disclosed in systematic review	1 (2.04)
	Drug	6 (46.15)
	Device	2 (15.38)
Intervention Type (n= 13)	Multiple	2 (15.38)
(= -5)	Other	2 (15.38)
	Surgical Technique/Intervention	1 (7.69)
	Public Academic Institution	9 (69.23)
1.0001	Government	2 (15.38)
Affiliation of First Author (n=13)	Private Academic Institution	1 (7.69)
	Private/Industry	1 (7.69)
	Non-Profit	0 (0.00)
	Public Academic Institution	8 (61.54)
A Seeling and A	Government	5 (38.46)
Affiliation of Last Author (n=13)	Private Academic Institution	0 (0.00)
· -/	Non-Profit	0 (0.00)
	Private/Industry	0 (0.00)
	No Funding Received	5 (38.46)
	No Statement Present	4 (30.77)
	Public	2 (15.38)
Source of Funding	Multiple	2 (15.38)
(n=13)	Private/Industry	0 (0.00)
	Non-Profit	0 (0.00)
	Hospital	0 (0.00)
	University	0 (0.00)
	All authors report no COI	11 (84.62)
Conflict of Interest Statement	One or more authors report a COI	1 (7.69)
(n=13)	No COI statement present	1 (7.69)
Self-citation of primary studies	Yes, included one or more self-cited primary studies	1 (7.69)

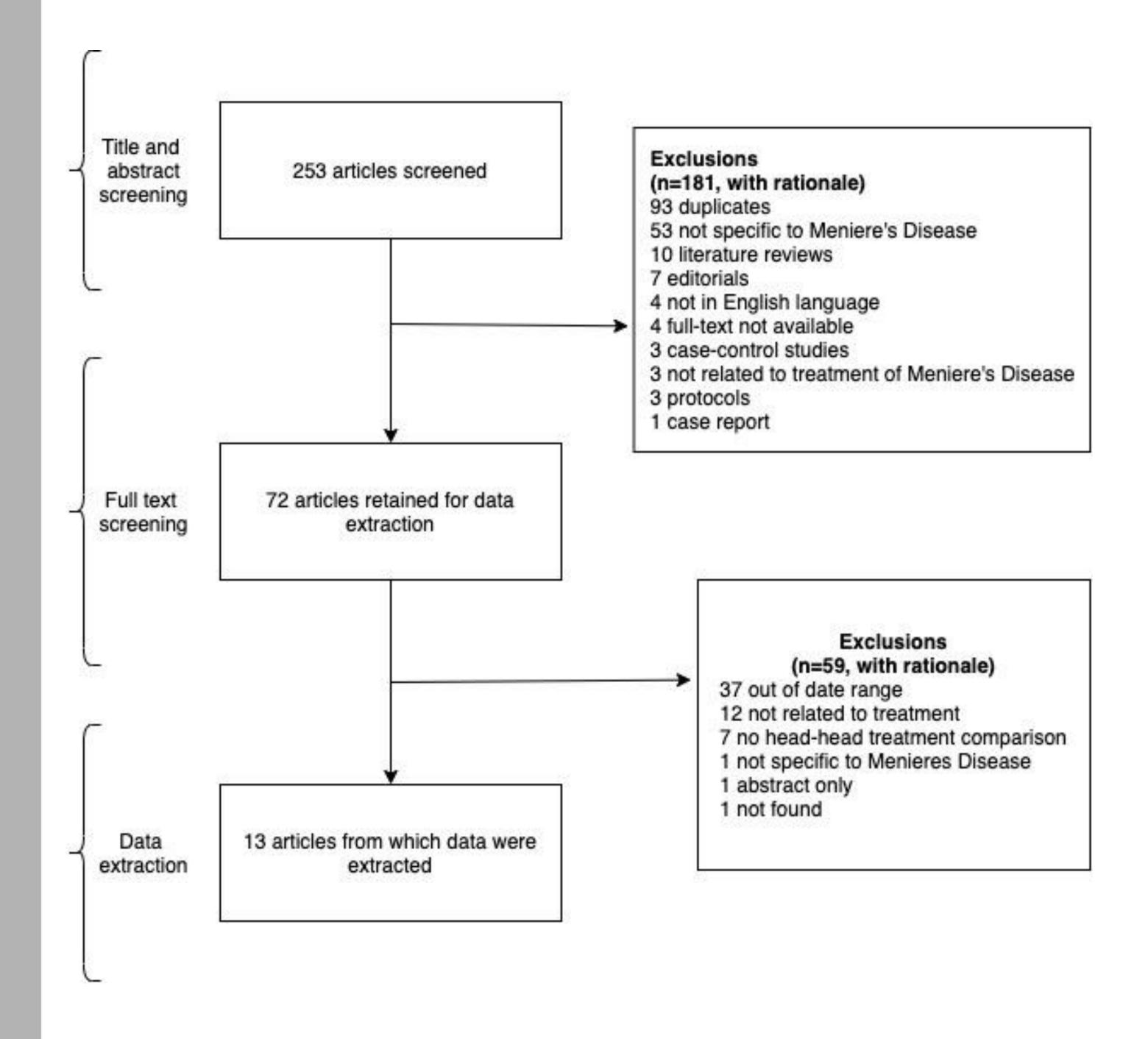


Figure 1: Flow diagram detailing the study selection process

Results

A total of 13 systematic reviews conducted by 49 authors met the inclusion criteria. Analysis of these studies and authors indicated that COIs are present in authors of SRs about Meniere's Disease; with 38.5% of reviews containing a conflict of interest and 17.75% of authors having an undisclosed COI.

		FCOI among Sy	FCOI among Systematic Reviews	
	Review Outcomes	No COI (n= 8)	COI (n= 5)	
avorability of Results				
	Results Favor Treatment Group	3 (37.5)	1 (20)	
	Results are Mixed/Inconclusive	3 (37.5)	2 (40)	
	Results Favor Placebo/Control Group	2 (25)	2 (40)	
avorability of Discussion/Conclusions				
	Discussion Favors Treatment Group	4 (50)	1 (20)	
	Discussion is Mixed/Inconclusive	3 (37.5)	1 (20)	
	Discussion Favors Placebo/Control Group	1 (12.5)	3 (60)	
isk of Bias				
	High risk of bias	3 (37.5)	1 (20)	
	Low risk of bias	5 (62.5)	4 (80)	

Review Outcomes			Funding Sponsor				
		Industry (n= 2)	Non-industry (n= 2)	No Funding Received (n= 5)	No Statement Listed (n= 4)	Fisher's exact	
Favorability of Results						0.339	
	Results Favor Treatment Group	1	0	3	0		
	Results are Mixed/Inconclusive	0	1	2	2		
	Results Favor Placebo/Control Group	1	1	0	2		
avorability of Discussion/Conclusions						1	
	Discussion Favors Treatment Group	1	0	2	2		
	Discussion is Mixed/Inconclusive	0	1	2	1		
	Discussion Favors Placebo/Control Group	1	1	1	1		
Risk of Bias						0.301	
	High Risk of Bias	1	1	0	2		
	Low Risk of Bias	1	1	5	2		

Summary

Approximately 1 in 5 authors of SRs regarding Ménières disease contained an undisclosed COI. Overall authors of SRs pertaining to Ménières disease appear to be properly disclosing COI at higher rates than other fields of medicine; however, further room for improvement has been noted. We recommend standardization of COI reporting across medical journals as well as improved disclosure methods in relation to international research in an effort to ensure a fully transparent and trustworthy product.

Morphine Withdrawal-Induced Immunosuppression Modulates DNA Methylation in IEC18 cells

INTRODUCTION

known to Morphine cessation is immunosuppression in chronic opioid users. Individuals are more susceptible to pathogenic infections during withdrawal, due to the depletion of circulating lymphocytes, macrophages, and cytokines (Campbell et al., 2013). Morphine withdrawal can also alter the degree of methylation in DNA. Methylation of DNA is a heritable phenomena that does not change the sequence of the genome but can cause genes to be transcriptionally suppressed or enhanced. These changes in gene expression makes individuals more predisposed to acquiring a variety of pathologies (Heinbockel et al., 2018). A known transcriptional enhancer of hypermethylated DNA segments is MeCP2. MeCP2 is a protein that binds methylated-CpG regions of DNA, resulting in downstream upregulation of immune determinant genes (Horvath et al., 2018). An increase in MeCP2, indicates an upregulated immune response due to its association with activating signaling pathways such as NF-KB (Percorelli et al., 2020). Additionally, DNA methylation landscape is also altered in inflammatory bowel diseases, especially in ulcerative colitis (Karatzas et al., 2014). This study was undertaken to evaluate morphine withdrawal-induced methylation modulations in rat intraepithelial cells-18 (IEC18).

METHODS

IEC18 Cell Preparation

- A 6 well plate was used to induce morphine withdrawal and placebo withdrawal.

RNA and DNA Extraction and Preparation

- Total RNA was extracted from each well.
- RNA was converted to cDNA.
- Total DNA was extracted from each well.
- Bisulfate Conversion was preformed on extracted DNA to convert nonmethylated Cs to Us.

cDNA and Methylation-specific PCR (DNA) Analysis

- PCR and gel electrophoresis was conducted, the following primers were used:
- cDNA MeCP2e1, GLS, MOR, β-Actin
- MSP (DNA) GLS, MeCP2, MOR

METHODS

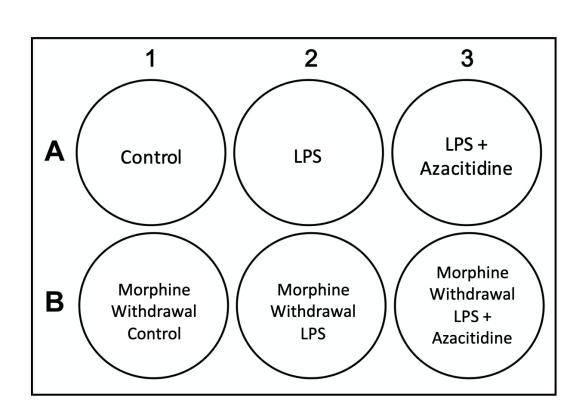


Figure 1. Treatment protocol of IEC18 cells in 6 well plate.
Row A cells were treated with placebo withdrawal. Row B cells were treated with morphine withdrawal. Morphine (MS) treatment (3d) was followed rigorous washing to simulate morphine withdrawal. Column 1 was a control. Column 2 was exposed to LPS to stimulate an inflammation. Column 3 was exposed to LPS in addition to Azacitidine (Aza), a drug that can be used to suppress DNA methylation.

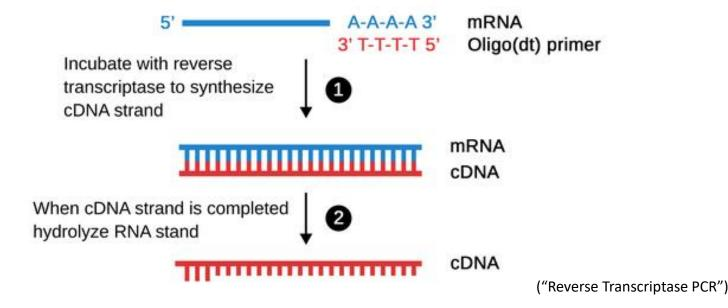


Figure 2. **RNA to cDNA conversion.** RNA from IEC18 cells were isolated and converted to cDNA with reverse transcriptase. This was done to create a more stabilized product, cDNA to be used for PCR.

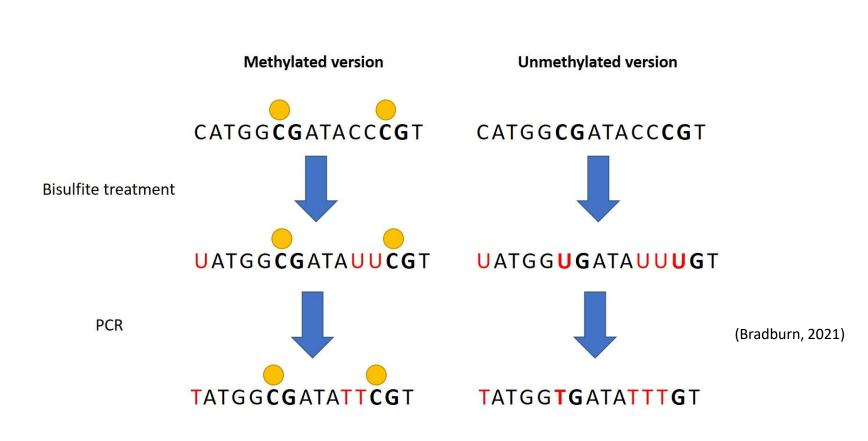


Figure 3. Bisulfate conversion of methylated and unmethylated CpG in DNA. Methylated (M) and unmethylated (U) regions (CpG dinucleotides) of DNA can be identified by bisulfate conversion. After bisulfite conversion, nonmethylated cytosines gets converted to Us which after PCR gets converted to Ts while methylated Cytosines do not change.

RESULTS

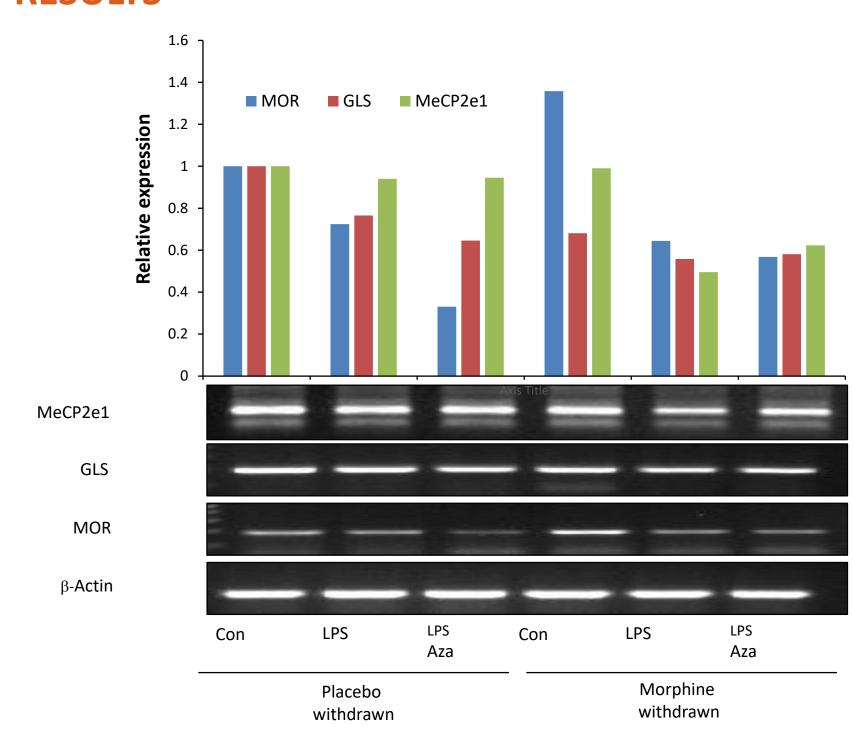


Figure 4. Relative Expression of MeCP2e1, GLS, and MOR genes in placebo and morphine withdrawn cells. Morphine withdrawal reduced LPS-induced expression of MeCP2 and GLS message levels but had no effect of MOR message levels.

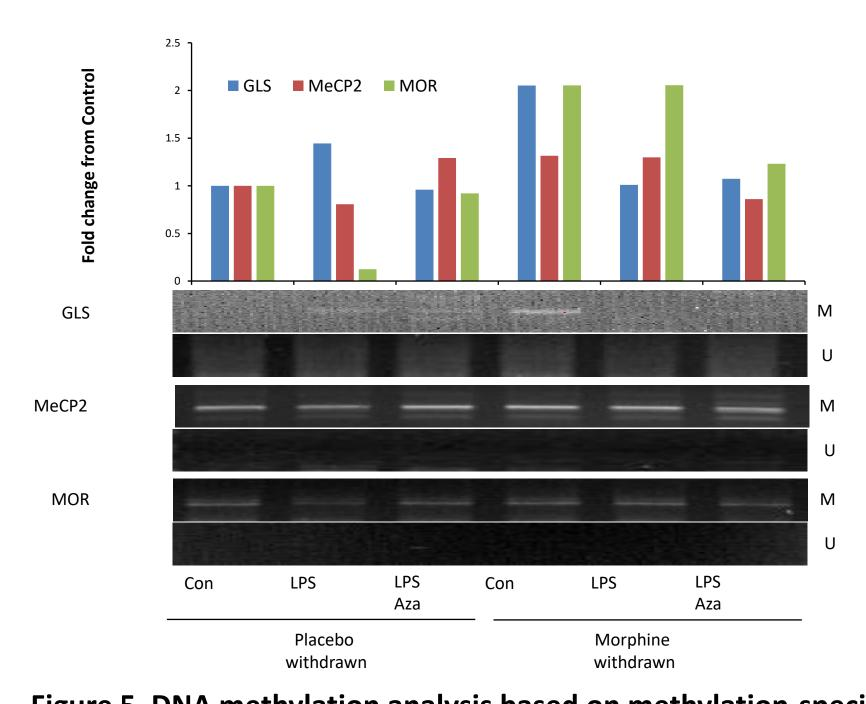


Figure 5. DNA methylation analysis based on methylation-specific PCR. Morphine-withdrawal-induced immunosuppression resulted in hypermethylation of MeCP2 and MOR promoters but not in GLS promoter. Morphine withdrawal itself hypermethylated GLS promoter.

CONCLUSION

Morphine withdrawal-induced immunosuppression altered the methylation of *GLS*, *OPRM1* and *MeCP2* genes which needs to be repeated few more times to geta statistically significant results.

Morphine withdrawal immunosuppression in relations with DNA methylation is still an under researched area in epigenetics. In this ongoing projects future intentions, we plan to further discover the molecular effects morphine withdrawal has on DNA methylation and how this affects downstream transcripts.

REFERENCES

Campbell, L.A., Avdoshina, V., Rozzi, S. and Mocchetti, I., 2013. CCL5 and cytokine expression in the rat brain: differential modulation by chronic morphine and morphine withdrawal. *Brain, behavior, and immunity, 34*, pp.130-140.

Bradburn, Steven. "How Does Bisulfate Pyrosequencing Work?." *Top Tip Bio*, 2021, toptipbio.com/bisulfite-pyrosequencing/
Heinbockel, T. and Csoka, A.B., 2018. Epigenetic effects of drugs of abuse. *International journal of environmental research and public health*, 15(10), p.2098.

expression. *Trends in neurosciences*, *41*(2), pp.72-74.

Pecorelli, A., Cervellati, C., Cordone, V., Hayek, J. and Valacchi, G., 2020.

Compromised immune/inflammatory responses in Rett syndrome. *Free Radical Biology and Medicine*, *152*, pp.100-106.

"Reverse Transcription PCR." *Labster Theory*, theory.labster.com/reverse-

Horvath, P.M. and Monteggia, L.M., 2018. MeCP2 as an activator of gene

transcription PCR. Labster Theory, theory.labster.com/reverse-

Breastfeeding and Native American Women's Interest in Specific Food Tastes

INTRODUCTION

- A 2019 study compared interest in food categories in English and Spanish speaking postpartum mothers in Tulsa, OK. This study further investigated whether interest was possibly influenced by the decision to breastfeed.
- Food preferences during pregnancy has been investigated, however there is minimal research in postpartum, particularly breastfeeding, mothers.
- This has not been studied in the Native American population; thus, the purpose of this study is to determine if breastfeeding alters Native American women's interest in eating foods of different taste categories.

METHODS

- Women were asked if they were interested in completing a survey in the waiting room when checking in for their 6-week postpartum checkup at WW Hastings Indian Hospital in Tahlequah, OK (a Native American serving health facility owned by the Cherokee Nation of OK).
- The women were instructed to complete the survey at their own pace. Surveys contained no identifying information or protected health information.
- The survey first asked women to indicate whether they were breastfeeding, the number of infants born, and whether this was their first baby.
- Next, women were asked to rate their level of hunger on a Likert scale that ranged from 1 (not hungry at all) to 9 (very hungry), with 5 indicating "don't care."
- Women were then asked to rate their interest in eating specific foods from 6 different taste categories (salty, sweet, meaty, bitter, sour, and hot). This included foods such such as chips, ice cream, grapefruit, tuna, steak, etc.
- Additionally, women were asked to indicate which taste category was most likely the reason they rated their interest in certain foods as a "9" on the Likert scale.
- Finally, women were asked to indicate if they had eaten the foods they rated as 7-9 in the last 2-3 days. They were asked to identify these foods and why they had or had not eaten them in this time frame.

RESULTS

- There were no striking differences in eating foods in particular taste categories, except for sweet and hot foods (Figure 1)
- In the hot group, there was less interest in eating jalapeno peppers in both groups (Figure 2)
- In the sweet group, there was a greater interest in eating bananas in non-breastfeeding women (Figure 3)
- Breastfeeding women indicated increased hunger ratings over non-breastfeeding women (Table 1)

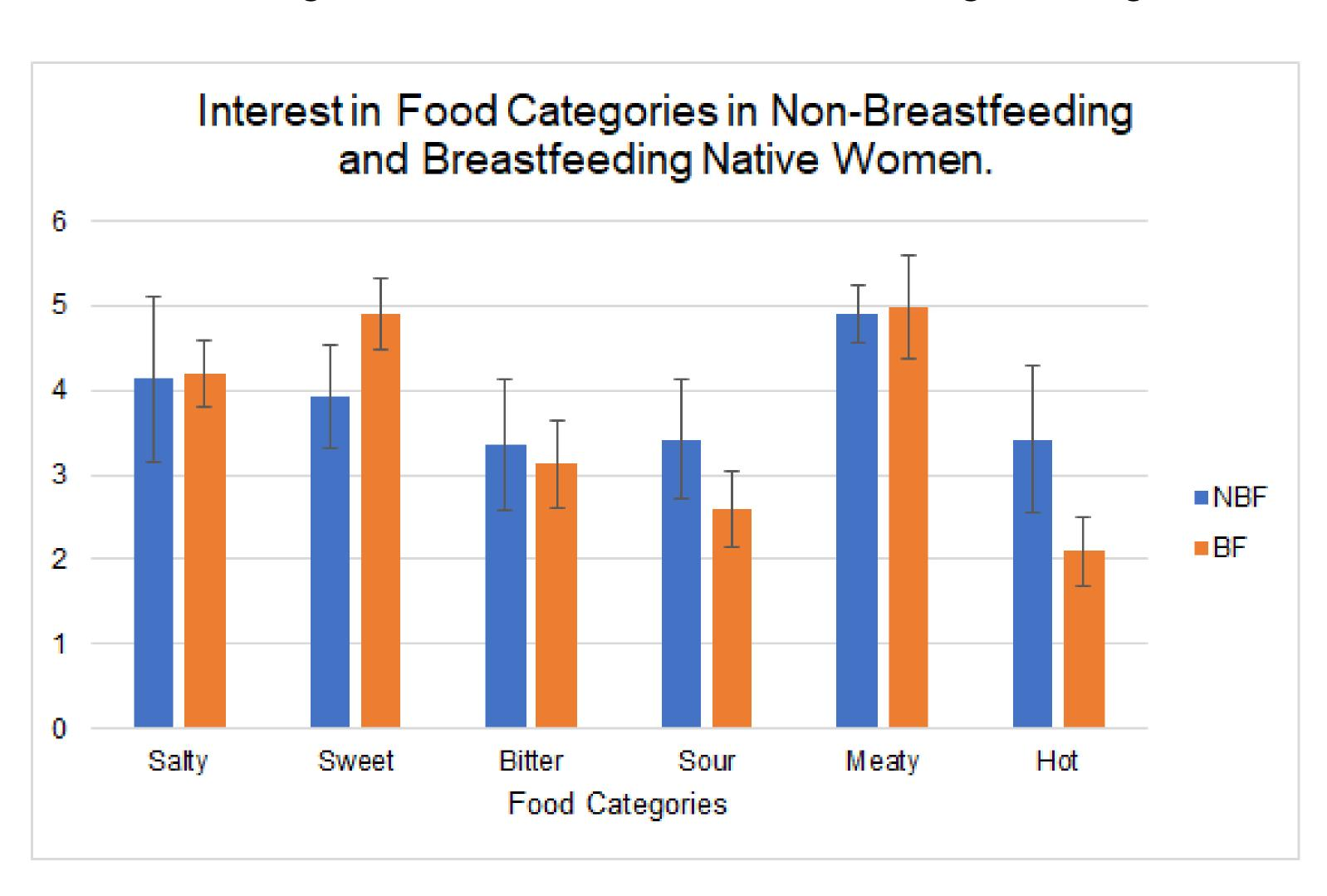


Figure 1. Averages of food category interest in non-breastfeeding and breastfeeding women.

Table 1. Total number of Native American women surveyed in the Non-breastfeeding and Breastfeeding categories along with their responses to the question "How hungry are you right now?" on a scale of 1 ("not hungry at all") to 9 ("very hungry"), with 5 representing "don't care".

	Non-Breastfeeding	Breastfeeding
Total Surveyed	6	10
Hunger rating	2.83 ± 0.75	4.75 ± 0.88

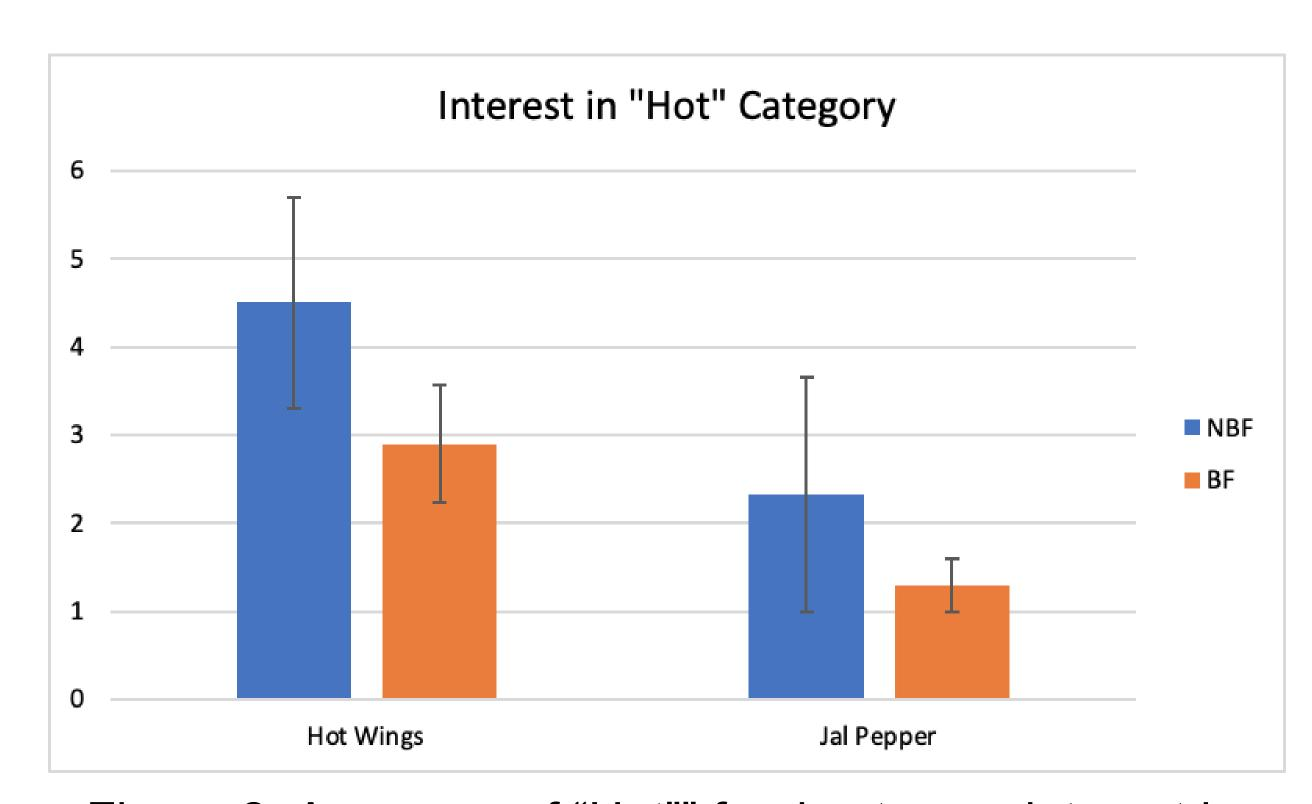


Figure 2. Averages of "Hot" food category interest in non-breastfeeding and breastfeeding women.

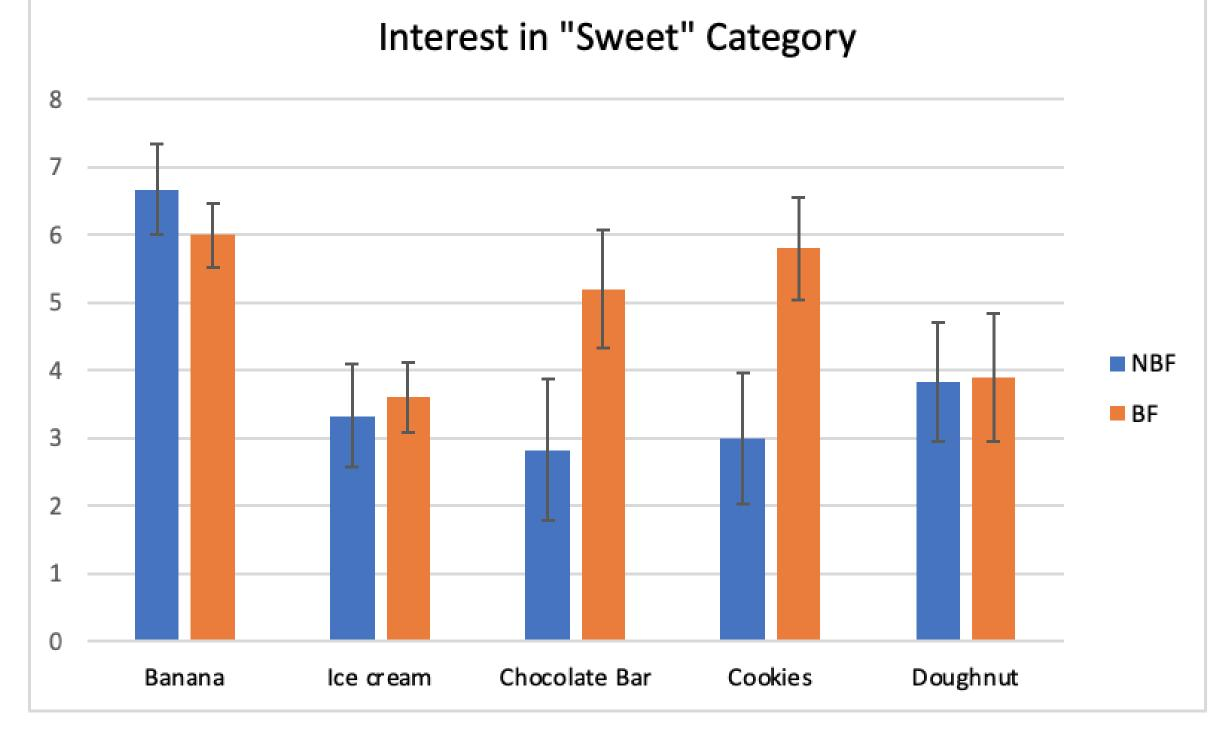


Figure 3. Averages of "Sweet" food category interest in non-breastfeeding and breastfeeding women.

CONCLUSION

- Our study showed that while breastfeeding women indicated increased hunger ratings over nonbreastfeeding women, there were no remarkable differences in the preferences for foods within the various taste categories between the breastfeeding and non-breastfeeding women, with the exception of the sweet and hot groups.
- Non-breastfeeding women reported a greater interest in eating bananas (in the sweet category) while both groups reported less interest in eating jalapeno peppers (in the hot category).
- These findings provide the initial steps in better understanding the influence of breastfeeding on interest in eating certain foods from various taste categories in women from the Native American population.
- Thus, these findings represent how breastfeeding may affect food preferences in Native American women and furthermore, their food choices.
- This is important because maternal food choices may have implications in the health of the mother as well as her offspring. This includes health issues such as postpartum weight loss in the mother and childhood obesity in the offspring since maternal food preferences may influence family meal choices.
- Future studies including additional surveys will provide enough data to perform statistical analysis to determine validity and significance of findings.

- 1. Pang, W. W., et al. (2020). "Is breastfeeding associated with later child eating behaviours?" Appetite 150: 104653.
- 2. Solis, L. V., et al. (2019). "Breastfeeding and women's interest in specific food tastes." Physiol Behav**208**: 112566.

Person-Centered Language & HIV-Research:

A Cross-Sectional Examination of Stigmatizing Terminology in Medical Literature

INTRODUCTION

- Despite numerous initiatives and guidelines, stigmatizing language has been shown to be prevalent in some areas of medical research and among medical professionals.
- Poor awareness of person-centered language and the importance of its use leads to persistent use by medical professionals, which contributes to stigma and its impact on quality healthcare.
- However, evidence of adherence to person-centered language in HIV literature is lacking.

OBJECTIVES

 We sought to quantify the use of person-centered language in research journals that publish high volumes of HIV-related manuscripts.

METHODS

- In this cross-sectional study, we searched PubMed for HIV-related articles published between 1/1/2017 and 3/7/2021. After journal reduction and article randomization, title and abstract screening was conducted among 500 studies in a masked, duplicate fashion.
- Studies that were included were systematically searched for prespecified, stigmatizing terms, partial terms, and phrases.
- Prevalence rates of non-personcentered terminology were totaled, and the total number of articles adherent to person-centered language guidelines were reported.
- Fisher Exact tests were used to determine associations between PCL adherence and article funding source, type of article and research, among others.

RESULTS

- Among 239 studies included, 21.34% (51) of HIV-related publications in this cross-sectional analysis were found to be PCL adherent.
- Stigmatizing labels such as "HIV- or AIDS- infected-" and "HIV- or AIDS-" person or patient were used most frequently, with the former appearing in 57.32% of articles and the latter appearing in 30.54% of articles.

Figure 1. PRISMA Flow diagram for systematic search, screening, and outcomes.

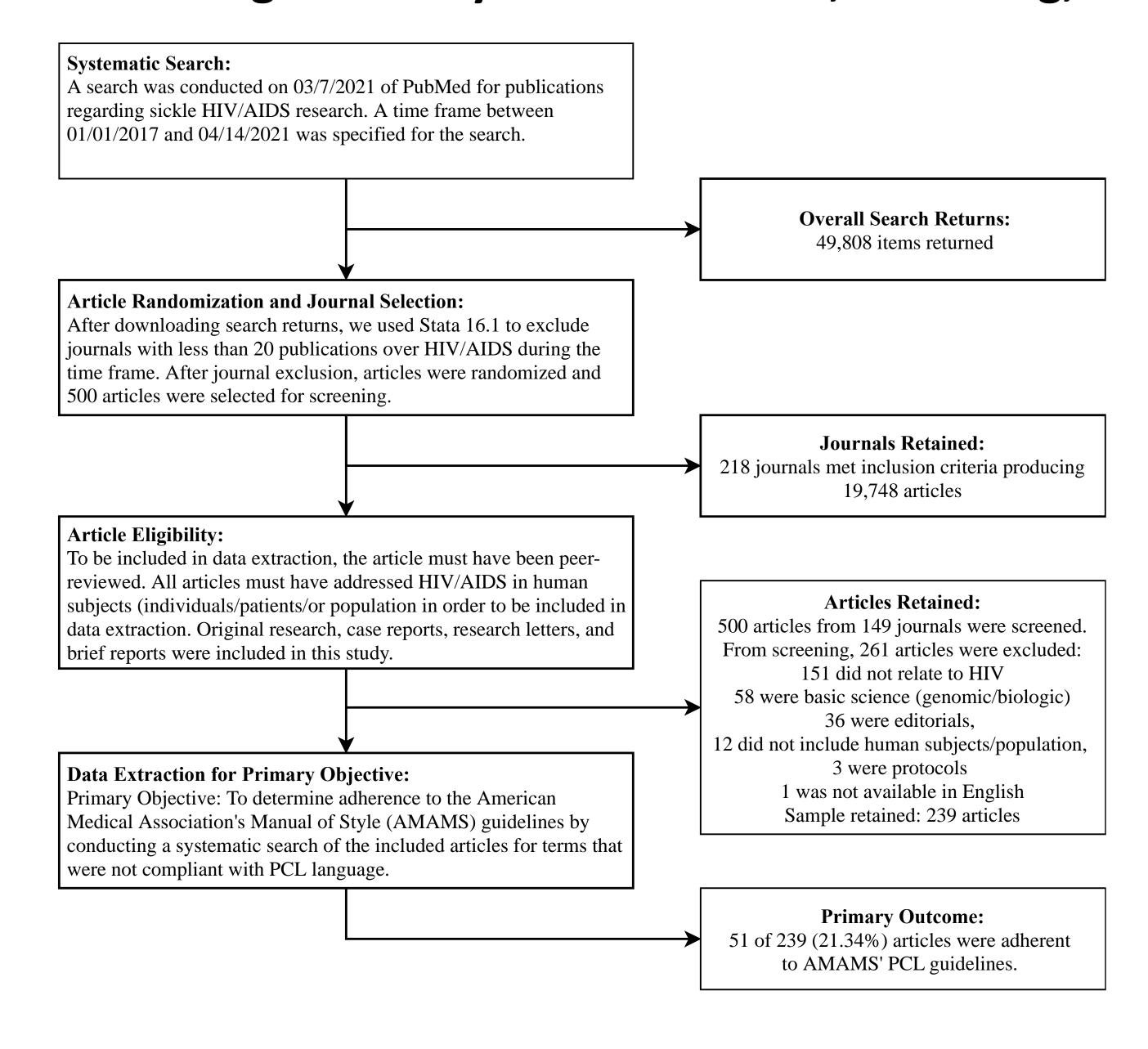
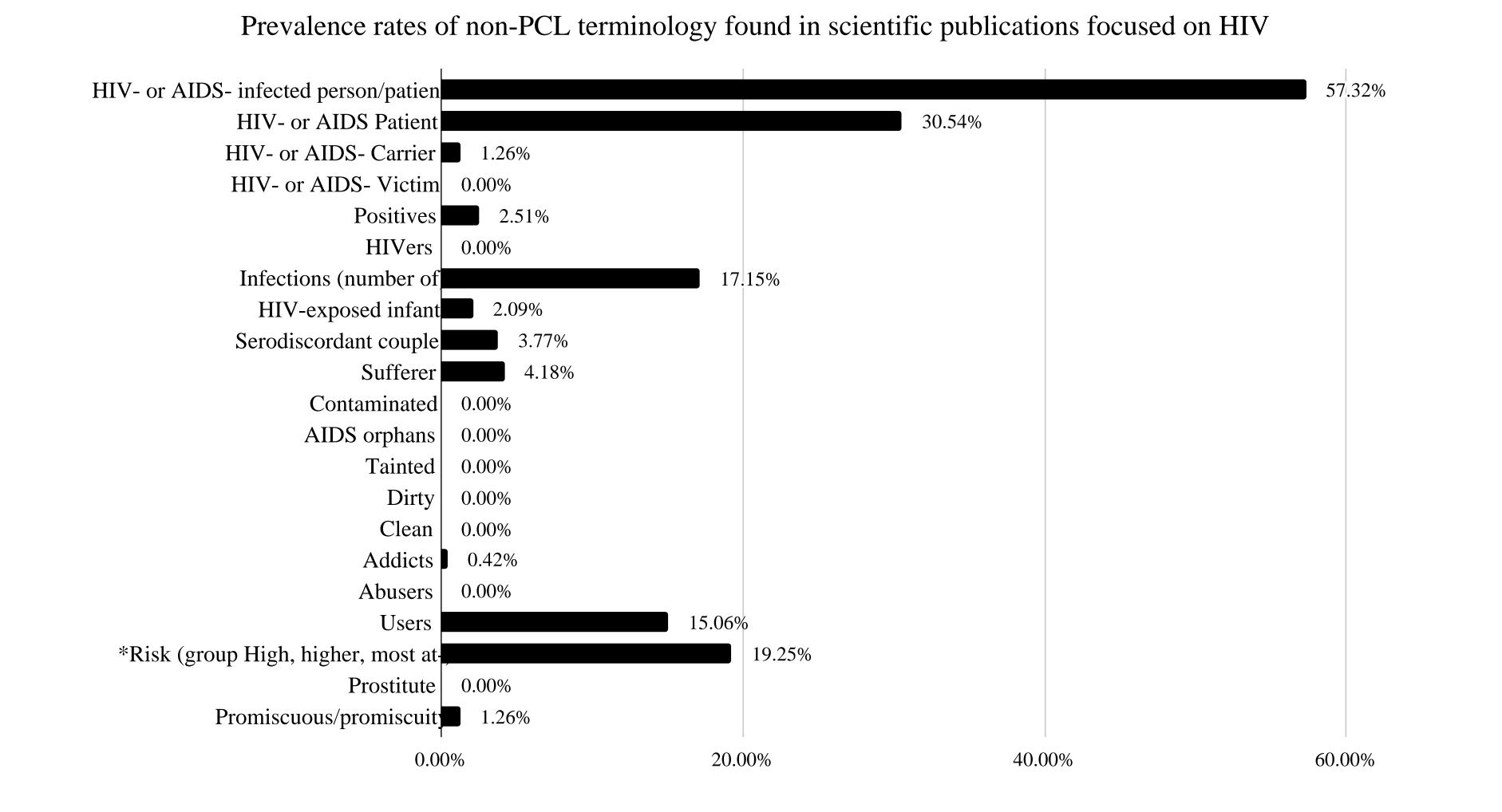


Figure 2. Prevalence of stigmatizing terminology and non-person-centered language found within published, HIV-related studies.



CONCLUSION

- Despite numerous guidelines and requirements for the use of personcentered language in research, our findings suggest that an alarming number of HIV-related articles are not following these guidelines.
- This is concerning because this labeling likely contributes to the persistence of stigma in HIV-centered care.
- The intentional use of person-centered language in medical research has the potential to minimize the use of stigmatizing language amongst medical professionals, in medical education, in medical records, and patient encounters, and thus reduce stigma.

REFERENCES

- Eisinger RW, Fauci AS. Ending the HIV/AIDS Pandemic1. Emerg Infect Dis. 2018;24(3):413-416. doi:10.3201/eid2403.171797
 Global HIV & AIDS statistics Fact sheet. Accessed July 17, 2021. https://www.unaids.org/en/resources/fact-sheet
 Kamarulzaman A, Altice FL. Challenges in managing HIV in people who use drugs. Curr Opin Infect Dis. 2015;28(1):10-16. doi:10.1097/QCO.0000000000000125
 Florom-Smith AL, De Santis JP. Exploring the concept of HIV-related stigma. Nurs Forum. 2012;47(3):153-165. doi:10.1111/j.1744-6198.2011.00235.x
 Boushab BM, Fall-Malick F-Z, Ould Cheikh Melaïnine ML, Basco LK. Forms of Stigma and Discrimination in the Daily Lives of HIV-Positive Individuals in Mauritania. Open AIDS J. 2017;11:12-17. doi:10.2174/1874613601711010012
 Facts about HIV Stigma. Published June 1, 2021. Accessed July 17, 2021. https://www.cdc.gov/hiv/basics/hivstigma/index.html
 Sheehan L, Nieweglowski K, Corrigan PW. Structures and Types of Stigma. In: Gaebel W, Rössler W, Sartorius N, eds. The Stigma of Mental Illness End of the Story?. Springer International Publishing; 2017:43-66. doi:10.1007/978-3-319-27839-1_3
 Rueda S, Mitra S, Chen S, et al. Examining the associations between HIV-related stigma and health outcomes
 - in people living with HIV/AIDS: a series of meta-analyses. BMJ Open. 2016;6(7):e011453. doi:10.1136/bmjopen-2016-011453

 9. Martinez J, Harper G, Carleton RA, et al. The impact of stigma on medication adherence among HIV-positive adolescent and young adult females and the moderating effects of coping and satisfaction with health care. AIDS Patient Care STDS. 2012;26(2):108-115. doi:10.1089/apc.2011.0178

from a community-based sample of men who have sex with men and transgender women in New York City.

- AIDS Patient Care STDS. 2012;26(2):108-115. doi:10.1089/apc.2011.0178

 10. Earnshaw VA, Bogart LM, Laurenceau J-P, et al. Internalized HIV stigma, ART initiation and HIV-1 RNA suppression in South Africa: exploring avoidant coping as a longitudinal mediator. J Int AIDS Soc. 2018;21(10):e25198. doi:10.1002/jia2.25198

 11. Golub SA, Gamarel KE. The impact of anticipated HIV stigma on delays in HIV testing behaviors: findings
- AIDS Patient Care STDS. 2013;27(11):621-627. doi:10.1089/apc.2013.0245
 12. Americans with disabilities act of 1990. In: SpringerReference. Springer-Verlag; 2012. doi:10.1007/springerreference_183707
 13. Committee AM of S, AMA Manual of Style Committee. AMA Manual of Style. Published online 2020.
- doi:10.1093/jama/9780190246556.001.0001
 14. Vizcaino A. Publication Manual of the American Psychological Association APA, (Seventh Edition) 2020. doi:10.3916/school-of-authors-100
- 15. UNAIDS Terminology Guidelines 2015. Joint United Nations Programme on HIV/AIDS; 2015.

 16. Hartwell M, Naberhaus B, Arnhart C, et al. The use of person-centered language in scientific research articles focusing on alcohol use disorder. Drug Alcohol Depend. 2020;216:108209.

 doi:10.1016/j.drugalcdep.2020.108209
- 17. Ottwell R, Heigle B, Reddy AK, et al. The Use of Person-Centered Language in Medical Research Journals Focusing on Psoriasis: Cross-sectional Analysis. JMIR Dermatology. 2021;4(1):e28415. doi:10.2196/28415 18. Wear D, Aultman JM, Varley JD, Zarconi J. Making fun of patients: medical students' perceptions and use of derogatory and cynical humor in clinical settings. Acad Med. 2006;81(5):454-462.
- 19. Glassberg J, Tanabe P, Richardson L, Debaun M. Among emergency physicians, use of the term "Sickler" is associated with negative attitudes toward people with sickle cell disease. Am J Hematol. 2013;88(6):532-533. doi:10.1002/ajh.23441

 20. Gutierrez L Albuquerque ALA Falzon L. HIV infection as vascular risk: A systematic review of the literature
- 20. Gutierrez J, Albuquerque ALA, Falzon L. HIV infection as vascular risk: A systematic review of the literature and meta-analysis. PLoS One. 2017;12(5):e0176686. doi:10.1371/journal.pone.0176686
 21. Fuentes SV. Manual de Publicaciones de La American Psychological Association. Editorial Manual moderno; 2010. https://play.google.com/store/books/details?id=EjvcoAEACAAJ
- 22. P. Goddu A, O'Conor KJ, Lanzkron S, et al. Do Words Matter? Stigmatizing Language and the Transmission of Bias in the Medical Record. J Gen Intern Med. 2018;33(5):685-691. doi:10.1007/s11606-017-4289-2 23. Ashford RD, Brown AM, Curtis B. Substance use, recovery, and linguistics: The impact of word choice on explicit and implicit bias. Drug Alcohol Depend. 2018;189:131-138. doi:10.1016/j.drugalcdep.2018.05.005 24. Kelly JF, Westerhoff CM. Does it matter how we refer to individuals with substance-related conditions? A
- randomized study of two commonly used terms. Int J Drug Policy. 2010;21(3):202-207. doi:10.1016/j.drugpo.2009.10.010
 25. Johnson ME, Dowling-Guyer S. Effects of inclusive vs. exclusive language on evaluations of the counselor.

ACKNOWLEDGEMENTS

Sex Roles. 1996;34(5):407-418. doi:10.1007/BF01547809

doi:10.1097/01.ACM.0000222277.21200.a1

This optional section is where you would acknowledge Mentors, Sponsors, Grants

The Influence of the COVID-19 Pandemic on Anesthesiology Clinical Trials

Introduction

- The COVID-19 pandemic has significantly altered clinical trial conduct due to public safety measures, supply chain shortages, and resource reallocation.
- Clinical practice of surgical and perioperative specialties were especially impacted due to the reduction in elective procedures.
- Although clinical practice has been altered, the extent of disruption to Anesthesiology clinical trials is currently unknown,

Objective

• The primary objective was to evaluate the extent of clinical trial disruption in the field of anesthesiology secondary to the COVID-19 pandemic.

Methods

We generated a systematic search on October 2, 2021
using ClinicalTrials.gov to identify clinical trials related to
the practice of anesthesiology. To receive all trials
potentially affected by the COVID-19 pandemic, our date
range was January 1, 2020 through October 1, 2021.
Investigators screened for relevant studies and extracted
listed reasons for trial discontinuation. The search string
is featured in the box below.

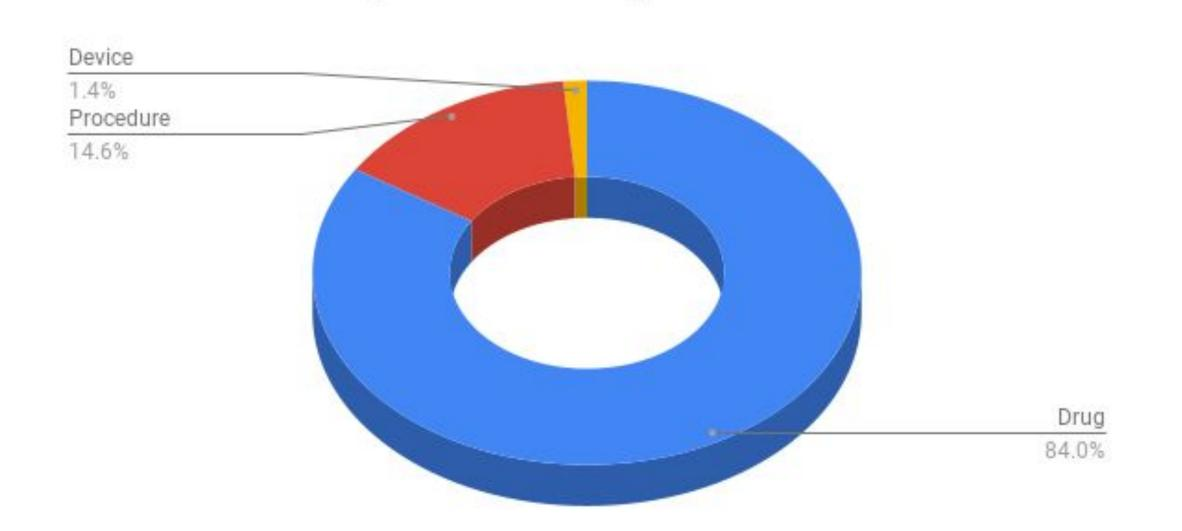
ClinicalTrials.gov:

Anesthesia OR Anesthesiology OR Anesthesiologist OR General Anesthesia OR Standard Induction of General Anesthesia OR Mask Ventilation OR Laryngeal Mask Airway OR Monitored Anesthesia Care OR Endotracheal Intubation OR Awake Fiberoptic Intubation OR Left-Sided Double Lumen Tube OR Wire Crichothyroidotomy OR Spinal Anesthesia OR Lumbar Epidural OR Regional Anesthesia OR Peripheral Nerve Block | Recruiting, Active, not recruiting, Enrolling by invitation, Suspended, Terminated, Withdrawn Studies | Interventional Studies | Phase Early Phase 1, 1, 2, 3, 4 | Last update posted from 01/01/2020 to 10/01/2021

Box 1. Search strategy to obtain clinical trials.

Results





Percent of Discontinued Trials by Reason

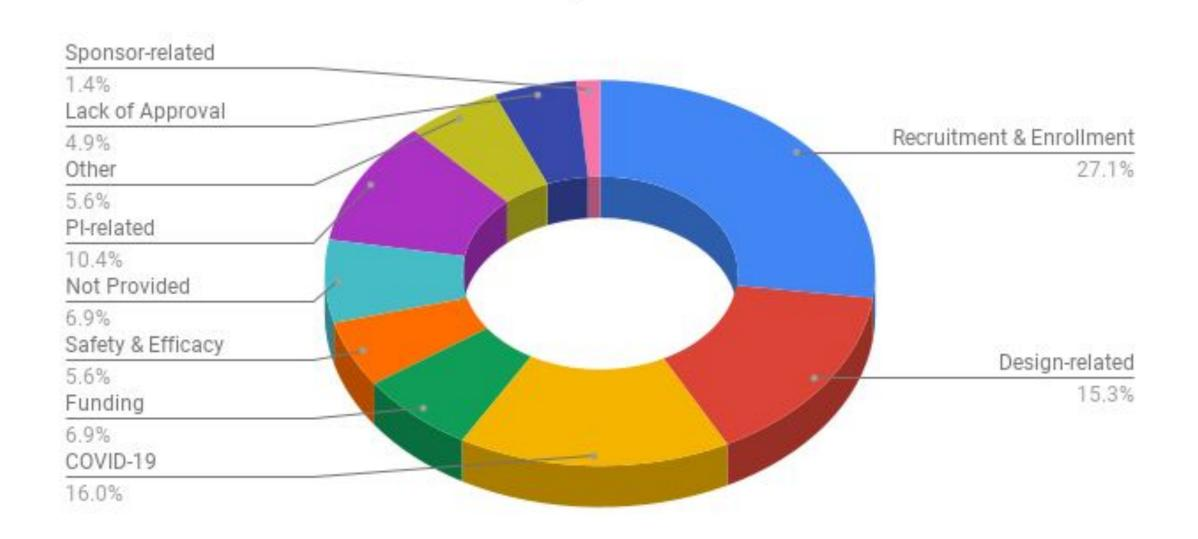


Table 1. Associations of reasons for discontinuation by trial characteristics: IQR= interquartile range, Pr= two-tailed p-value, DF= degrees of freedom

Characteristic	Does not explicitly state COVID-19 related (n=122)	Explicitly states COVID-19 related (n=24)	Total	P-value	
Status				X^2 (DF=2)	
Suspended	9 (6.2%)	10 (6.9%)	19 (13.0%)	chi2(2) = 20.9224 Pr = 0.000	
Terminated	67 (46.0%)	9 (6.2%)	76 (52.1%)		
Withdrawn	46 (31.5%)	5 (3.4%)	51 (34.9%)		
Intervention				X^2 (DF=3)	
Device	3 (2.1%)	0 (0%)	3 (2.1%)		
Drug	102 (69.9%)	20 (13.7%)	122 (83.6%)	chi2(3) = 0.9718	
Procedure	16 (11.0%)	4 (2.7%)	20 (13.7%)	Pr = 0.808	
Other	1 (0.7%)	0 (0%)	1 (0.7%)		
Study Design				X^2 (DF=1)	
Not Randomized	15 (10.3%)	1 (0.7%)	16 (11.0%)	chi2(1) = 1.2677	
Randomized	107 (73.3%)	23 (15.8%)	130 (89.0%)	Pr = 0.260	
Study Design				X^2 (DF=1)	
Masked	85 (58.2%)	18 (12.3%)	103 (70.6%)	chi2(1) = 0.2740	
Unmasked	37 (25.3%)	6 (4.1%)	43 (29.5%)	Pr = 0.601	
Funding				X^2 (DF=2)	
Industry	14 (9.6%)	2 (1.4%)	16 (11.0%)	chi2(2) = 0.8049	
Other	106 (72.6%)	21 (14.4%)	127 (87.0%)	Pr = 0.669	
Government	2 (1.4%)	1 (0.7%)	3 (2.1%)		
Location				X^2 (DF=1)	
Not U.S.	48 (33.0%)	6 (4.1%)	54 (37.0%)		
U.S.	74 (50.7%)	18 (12.3%)	92 (63.0%)	chi2(1) = 1.7705 Pr = 0.183	
Enrollment				Mann-Whitney U	
Med, IQR	5 (0-35)	32.5 (19.5-85.5)	7 (0-50)	-2.914, P = .0036	
Range	0-407	0-400	0-407		
Total	4284	1532	5816		

Interpretation

A total of 823 clinical trials met inclusion criteria, and 146 clinical trials were discontinued within the designated date range. Twenty-four (16.4%) of the 146 clinical trials were halted explicitly due to the COVID-19 pandemic. A significant association existed between trial enrollment numbers and the likelihood of discontinuation due to COVID-19, as larger trials were more likely to be disrupted (z= -2.914, P=.0036).

Conclusions

- The COVID-19 pandemic has been a major cause of anesthesiology-related clinical trial discontinuation. With the uncertain course of the COVID-19 pandemic, we recommend that future trials examine alternative methods for trial protocols to help minimize social interaction and prevent premature trial disruption.
- It is critical to consider further efforts in maintaining trial conduction with the purpose of improving anesthetic care. The value of collective data collection and dissemination to researchers and anesthesia providers has been evident throughout the COVID-19 pandemic. Overall, anesthesia-related research must continue even during difficult times, and the unforeseen end to the COVID-19 pandemic should spark an initiative to incorporate innovative methods for data retrieval and trial conduct within the breadth of anesthesiology.

References

- 1. Anderson A, Borfitz D, Getz K. Global Public Attitudes About Clinical Research and Patient Experiences With Clinical Trials. *JAMA Netw Open.* 2018;1(6):e182969.
- 2. Pua HL, Lerman J, Crawford MW, Wright JG. An evaluation of the quality of clinical trials in anesthesia. *Anesthesiology*. 2001;95(5):1068-1073.
- Orloff J, Douglas F, Pinheiro J, et al. The future of drug development: advancing clinical trial design. *Nat Rev Drug Discov*. 2009;8(12):949-957.
 Schuchat A, CDC COVID-19 Response Team. Public health response to the initiation and spread of pandemic COVID-19 in the United States, February 24-April 21, 2020.
- MMWR Morb Mortal Wkly Rep. 2020;69(18):551-556.

 Sathian B, Asim M, Banerjee I, et al. Impact of COVID-19 on clinical trials and clinical research: A systematic review. Nepal J Epidemiol. 2020;10(3):878-887.
- . Kaye AD, Okeagu CN, Pham AD, et al. Economic impact of COVID-19 pandemic on healthcare facilities and systems: International perspectives. *Best Pract Res Clin Anaesthesiol*, 2021;35(3):293-306.
- 7. Center for Drug Evaluation, Research. Guidance for Industry, Investigators, and institutional review boards. Published 2021. Accessed July 16, 2021. https://www.fda.gov/regulatory-information/search-fda-guidance-documents/fda-guidance-conduct-clinical-trials-medical-products-during-covid-19-public-health-emergency
- 9. Ledford H. The COVID pandemic's lingering impact on clinical trials. *Nature*. 2021;595(7867):341-342.

Asaad M, Habibullah NK, Butler CE. The Impact of COVID-19 on Clinical Trials. Ann Surg. 2020;272(3):e222-e223.